

# 2010/11 ANNUAL REPORT







# To the Premier The Hon Barry O'Farrell MP

The Hon Barry O'Farrell MP Premier, Minister for Western Sydney

Level 40 Governor Macquarie Tower 1 Farrer Place SYDNEY NSW 2000

31 October 2011

Dear Premier

In accordance with Section 8 of the Annual Reports (Statutory Bodies) Act 1984, I submit for tabling in both Houses of Parliament, the report on the operations of the Election Funding Authority of NSW for the financial year ended 30 June 2011.

Yours sincerely

Colin Barry

Colin Barry

Chairperson

# Contents

| 1 | Overview   | 3  |
|---|--|----|
|   | Chairperson's Overview                                 | 4  |
|   | 2010/11 at a Glance                                    | 6  |
|   | Our Services   | 8  |
|   | Governance Overview                                    | 8  |
|   | Performance Overview                                   | 9  |
| 2 | Review of Operations and Activities                    |    |
|   | Objectives   | 12 |
|   | Registration   | 13 |
|   | Political Donation Caps                                | 15 |
|   | Electoral Communication Expenditure Caps               | 15 |
|   | Funding  | 18 |
|   | Disclosures  | 26 |
|   | Compliance   | 28 |
|   | Communication and Public Awareness                     | 32 |
| 3 | Corporate Governance                                   | 37 |
|   | EFA Corporate Governance                               | 38 |
|   | Risk Management  | 39 |
|   | Legislative Amendments                                 | 42 |
|   | Freedom of Information                                 | 43 |
|   | Privacy  | 44 |
|   | Accountability   | 44 |
| 4 | Financial Performance                                  | 45 |
|   | Financial Summary                                      | 46 |
|   | Statement by Members of the Election Funding Authority | 47 |
|   | Independent Auditor's Report                           | 48 |
|   | Financial Statements                                   | 50 |
| 5 | References   | 61 |
|   | Appendix I   | 62 |
|   | Abbreviations and Acronyms                             | 70 |
|   | Compliance to Annual Reporting Requirements            | 71 |
|   | Glossary of Terms                                      | 73 |
|   | Index of Tables  | 77 |

# 1 Overview

| 5 5 \ |                        |         |
|-------|------------------------|---------|
|       | Too a                  | 11/3°   |
|       | Chairperson's Overview | 4       |
|       | 2010/11 at a Glance    | 6       |
|       | Our Services           | 8       |
|       | Governance Overview    | 8       |
|       | Performance Overview   | 9       |
|       |                        | verview |

# Chairperson's Verview



The past year has been very challenging, primarily as a consequence of major changes to the Election Funding, Expenditure and Disclosures Act 1981. These changes came into effect on 1 January 2011 following a report on the 'Public Funding of Election Campaigns' in March 2010 by the Joint Standing Committee on Electoral Matters.

The changes, which were in place for the conduct of the State General Election on 26 March 2011, introduced reforms that impact on the manner in which election participants, particularly political parties, manage their election campaign finances with caps being placed on political donations and electoral expenditure.

Other significant amendments were in relation to public funding of election campaigns, with the Central Fund and the Constituency Fund being replaced by the Election Campaigns Fund. The previous Political Education Fund was replaced by the Administration Fund and the Policy Development Fund, which are for the purpose of assisting registered political parties to meet their ongoing administrative and operating costs.

The amendments to the Act imposed increased responsibility on the Authority in the areas of compliance, investigation and enforcement. The Authority continues to maintain that compliance by stakeholders with the legislation is its primary objective, ensuring that the NSW public receives transparency of the financial activities of electoral participants and elected members.

Whilst disclosures are now only required every twelve months, instead of every six months, they are more comprehensive and the Authority has been charged with the responsibility of undertaking exhaustive compliance audits. This is accompanied by increased powers for investigation and additional enforcement options such as penalty notices and compliance agreements.

The first round of disclosures since the amendments to the Act are for the period ending 30 June 2011 and the Authority has been working hard to have a functional infrastructure in place to manage this process supported by sound policies, procedures and practices.

The Authority has continued to support stakeholders meeting their obligations through a detailed and targeted education programme. Efforts have been made to improve communication to better respond to stakeholder requirements, including enrichment of the Authority's website, the introduction of easy to read Fact Sheets and similar documents and revised handbooks and guidelines. Further developments have been planned for the coming

We can look back upon a very constructive and successful year, and I want to thank all parties, groups and candidates as well as our staff for their enthusiastic work, co-operation and support.

Colin Barry

Chairperson

Colin Barry



- to allocate public funds to parties and candidates for State election campaigns and, in the case of parties, to allocate public funds for administrative and policy development expenses;
- to enforce the imposition of maximum amounts (or 'caps') on the value of political donations that might be lawfully accepted and the electoral communication expenditure that might lawfully be incurred, and to enforce the prohibition on donations from a limited class of intending donors; and
- to enforce the requirement to disclose the source and the amount of all political donations received and the amount of electoral expenditure for State parliamentary and Local Government election campaigns.

The Act imposes a duty on the EFA to exercise its functions in a manner that is not unfairly biased against or in favour of any particular party, group, candidate or other person, body or organisation.

# 2010/11 at a Glance

Processed over 2,192 party, group, candidate, elected member and donor disclosures, including uploading to the EFA website.

The number of disclosures received via the use of a smartform was 305, being the online completion of a disclosure form for the lodgement of disclosures required by parties, groups, candidates, elected members and donors for the period ending 30 June 2010.

Registered 197 new official agents and 10 party agents.

Distributed 2 Administration Fund payments to eligible parties.

Responded to 1,478 stakeholder enquiries through the EFA email enquiry service.

Responded to **2,774** stakeholder enquiries by phone.

Recorded 22,838 unique visitors to the EFA website.

Conducted 47 briefing sessions for participants at the 2011 State general election and Local Government by-elections on their registration, disclosure and campaign management responsibilities.

Uploaded 14 fact sheets and 4 summaries to the EFA website to better respond to stakeholder enquiries and feedback regarding the 2011 State election. Completed the redevelopment of the online official and party agent training course to reflect identified training needs, as well as an optional candidate training programme.

Implemented major reforms introduced on 1 January 2011 to the Election Funding, Expenditure and Disclosures Act 1981.

Redeveloped **7** funding and disclosure information booklets and 19 forms to be specifically tailored to stakeholder needs consequent to the major reforms introduced in January 2011 to the Election Funding, Expenditure and Disclosures Act 1981.

Reviewed the EFA website following the implementation of amendments to the *Election* Funding, Expenditure and Disclosures Act 1981, to provide simpler navigation and more userfriendly information.

Commissioned Senior Lecturer in Law at the University of Melbourne, Dr Joo-Cheong Tham, to write a report on the public interest issues surrounding public funding and disclosure with respect to Local Government elections for submission to the Joint Standing Committee on Electoral Matters.

Developed a data analysis tool on the EFA website to enable improved interrogation of disclosure information lodged by stakeholders.

Gave evidence to the Joint Standing Committee on Electoral Matters concerning the inquiry into the public funding of Local Government election campaigns in New South Wales.

Development of Audit Policy, Compliance Policy and Prosecution Policy documentation.

# 2010/11 at a Glance

Table 1: Key Quantitative Results for EFA Activities

|   | 2008/09 | 2009/10     | 2010/11 |
|---|---------|-------------|---------|
| Disclosures received from parties, groups, candidates and elected members | 7,197   | 3,295       | 1,678   |
| Disclosures received from donors  | 1,775   | <i>7</i> 31 | 514     |
| Agents registered with EFA during the year                                | 975     | 21          | 207     |
| Agents completing online training   | 678     | 18          | 215     |
| Disclosures uploaded to website   | 8,972   | 4,026       | 2,192   |
| Party agents referred to the Crown Solicitor for prosecution              | 8       | 12          | 0       |
| Official agents referred to the Crown Solicitor for prosecution           | N/A     | 70          | 0       |
| Candidates referred to the Crown Solicitor for prosecution                | N/A     | 35          | 0       |
| Groups referred to the Crown Solicitor for prosecution                    | N/A     | 1           | 0       |
| Elected members referred to the Crown Solicitor for prosecution           | N/A     | 105         | 0       |
| Donors referred to the Crown Solicitor for prosecution                    | N/A     | 414         | 0       |

Note: The requirement to lodge a disclosure biannually was changed to every twelve-month period following the amendments to the Act coming into effect on 1 January 2011. Therefore there was no disclosure requirement as at 31 December 2010.

# **Our Services**

#### The EFA's services included:

- administering the provisions of the Election Funding, Expenditure and Disclosures Act 1981 and Election Funding, Expenditure and Disclosures Regulation 2009;
- the registration of candidates, groups, parties, third-party campaigners and agents for funding and disclosure purposes;
- receiving and processing disclosures of political donations and electoral expenditure lodged by or in respect to political parties, elected members, candidates, groups, third-party campaigners and political donors;
- receiving and processing claims for payment from the Election Campaigns
   Fund, the Administration Fund and the Policy Development Fund;
- publishing the disclosures of political donations and electoral expenditure on the EFA's website;
   and
- making disclosures of political donations and electoral expenditure available for public inspection for up to six years after the period in which a disclosure was made.

#### The EFA's stakeholders are:

- the people and electors of NSW;
- candidates;
- groups of candidates;
- political parties;
- political donors;
- third-party campaigners;
- Local Government councillors and Mayors;
- official and party agents;

### Governance Overview

- Members of Parliament;
- government agencies;
- statutory bodies; and
- the media.

#### **EFA** Vision

An impartial electoral system

#### **EFA Values**

- Integrity;
- Impartiality; and
- Professionalism.

# Governance Overview

The EFA's work is governed by the following main pieces of legislation:

- Election Funding, Expenditure and Disclosures Act 1981 (the Act);
- Election Funding, Expenditure and Disclosures Regulation 2009; and
- Parliamentary Electorates and Elections Act 1912.

# The Act prescribes that the EFA consists of:

- the Electoral Commissioner for NSW as Chairperson;
- a member appointed by the Governor on the nomination of the Premier;
- a member appointed by the Governor on the nomination of the Leader of the Opposition in the Legislative Assembly.

# Governance Overview

The Act also provides for the Governor to appoint:

- an alternate member appointed by the Governor on the nomination of the Premier;
- an alternate member appointed by the Governor on the nomination of the Leader of the Opposition in the Legislative Assembly.

Appointed members' and alternate members' terms of office start six months after the return of the Writs for the previous State election and run until six months after the return of the Writs for the current election. Members and alternates may be re-appointed.

The NSW Electoral Commission (NSWEC) is the administrative unit through which the EFA exercises its statutory responsibilities.

During the 2010/11 year members of the EFA were:

# Colin Barry

Chairperson

#### Steven D Lewis

(until 8 July 2010)

#### Kirk S McKenzie

(starting 15 September 2010) Appointed Member

#### Edward P Pickering

Appointed Member

# Performance Overview

# **EFA Corporate Plan**

The EFA provides the mechanism for parties, candidates and donors to operate in an environment of full disclosure. The EFA's objectives included in the 2008-2011 Corporate Plan focus on the need to measure the EFA's performance in a manner open to scrutiny.

The 2008-2011 Corporate Plan provides the basis for the measures in the Results and Services Plan but also includes targets for performance.

Results indicators measure trends relevant to the health of the overall electoral system but for which the EFA cannot be held solely responsible. Many stakeholders contribute to the overall health and functioning of the NSW electoral system: parties, candidates and donors all have major roles to play in making the system transparent and compliant. Nevertheless the EFA monitors this results indicator and works with stakeholders to provide the foundations for an impartial, trusted electoral and funding and disclosure system in NSW.

The results indicator identified for the EFA in the Corporate Plan addresses the unbiased provision of public funding and open disclosure of campaign donations.

The targets identified under the results indicator include:

- number of successful EFA prosecutions (target = 100%); and
- percentage of disclosures lodged with EFA by due date (target = 95%).

# Performance Overview


Key Results Areas (KRAs) set out the EFA's service outcomes, service measures and strategies. The EFA KRAs in the Corporate Plan address:

- funding and disclosure; and
- organisational development and innovation.

#### They are:

- candidates, groups, parties, elected members, donors and agents are informed about their responsibilities;
- the public are informed of political donations and electoral expenditure; and
- the EFA has access to NSWEC's staff, systems and processes to provide value for money for the people of NSW.

The EFA Corporate Plan is available on the EFA website www.efa.nsw.gov.au.



#### FFA Results and Services Plan

The EFA contributes to an impartial electoral system by providing the mechanism for unbiased public funding and open disclosure of campaign donations.

These requirements are specified in the EFA's Results and Services Plan, a performance management tool that sets out the linkages between the results that the EFA works towards, the services it provides to achieve these results, and the costs of delivering the services.

The EFA's Results and Services Plan sets out the outcomes expected of the EFA as follows:

- unbiased administration of public funding of State election campaigns;
- public disclosure of sources of funds (political donations) and expenditure incurred in election campaigns; and
- impartial administration of payment to eligible parties of funds from the Political Education Fund.

Table 2: EFA Corporate Plan Results Indicators – Performance

| Results Indicators                         | Target | 30/06/2008 | 31/12/2008 | 30/06/2009 | 31/12/2009 | 30/06/2010 |
|--|--------|------------|------------|------------|------------|------------|
| % disclosures lodged<br>by the<br>due date | 95%    | 65.67%     | 49.38%     | 86%        | 87%        | 79%        |
| Successful EFA prosecutions                | 100%   | n/a        | n/a        | n/a        | n/a        | 100%       |

# 2 Review of **Operations** and Activities

| 3 0                  |   |    |                                       |
|----------------------|---|----|---------------------------------------|
|                      | aug   |    | 8                                     |
|                      | 9   | 3  | .5                                    |
| 1 1/1 1/1/1/1        |   |    |                                       |
| 11 11 11/11/11 11/11 |   |    |                                       |
|                      |   |    |                                       |
|                      | Objectives                                  | 12 |                                       |
| ( () () () () ()     | Registration                                | 13 | ë.                                    |
|                      | Political Donation Caps                     | 15 | ţ.<br>İ.                              |
|                      | Electoral Communication<br>Expenditure Caps | 15 | and Ac                                |
|                      | Funding                                     | 18 | SUS (                                 |
|                      | Disclosures                                 | 26 | atio                                  |
|                      | Compliance                                  | 28 | ber                                   |
|                      | Communication and Public Awareness          | 32 | 2 Review of Operations and Activities |
|                      |   |    | 2                                     |

# **Objectives**



# **Objectives**

 The administration of public funding is unbiased and there is open disclosure of campaign donations

#### Performance

- Processed over 1,127 registrations for candidates, groups, third party campaigners and official agents
- Distributed \$1,963,348 to eligible parties from the Administration Fund
- Processed over 2,192 disclosures

#### **Future Directions**

The Authority is committed to ensuring the delivery of high quality services which are supported by excellence in people, processes and technology. Our challenge for the next reporting year is to continuously review our services with a focus on the following operational and organisational improvements:

• continued implementation of the amendments to the *Election Funding, Expenditure and* 

Disclosures Act 1981 which commenced on 1 January 2011 and, in particular, development, implementation, assessment and review of a compliance audit and enforcement programme;

- subject to available funding, develop a computerised application to support the business process identified to implement the amendments to the Election Funding, Expenditure and Disclosures Act 1981 which commenced on 1 January 2011;
- development of strategies to educate, assist and support stakeholders to manage campaign finances consistent with legislative requirements and, in particular, reporting obligations;
- an ongoing focus on the key results areas set out in the EFA's Corporate Plan and a continued focus on the challenges associated with a system of unbiased public funding and open disclosure of campaign donations at all NSW elections:
- assessment and review of the structure of the Funding and Disclosure Branch of the NSWEC to allow for any identified shift in administrative requirements for funding, disclosure and compliance matters; and
- monitoring changes across Australian (and international) election funding legislation and administration, including communication and contact with other jurisdictions to keep abreast of funding, disclosure and education strategies in other jurisdictions.

Much of the EFA's work in 2010/11 involved processing the registrations of candidates and groups and their official agents for the purpose of funding and disclosure for the March 2011 State election and 14 Local Government by elections.

# Registration



# Candidates and Groups

Persons intending to stand as a candidate or as a group of candidates at a Local Government by-election are required to register with the EFA, and appoint an official agent, before they accept any political donations for the election.

Similarly, persons intending to stand as a candidate or as a group of candidates for State elections or persons intending to stand as a candidate for State by-elections are required to register with the EFA and appoint an official agent, unless the candidate or group has an ex officio official agent before they accept political donations for the election.

During the reporting year the EFA processed a total of 1,036 candidate, group and official agent registrations.

# Official and Party Agents

The appointed official agents of candidates, groups and elected members must be registered with the EFA.

A political party must appoint a party agent.

The party agent must be registered with the EFA.

Official and party agents are responsible for:

- managing political donations received and electoral expenditure incurred, including operation of the campaign account;
- keeping proper records of political donations received and electoral expenditure incurred;
- lodging disclosures of political donations received and electoral expenditure incurred;
- lodging claims for payment.

Prospective official and party agents who are not otherwise exempt are required to complete the EFA online training course which outlines the key processes and responsibilities inherent in complying with the provisions of the Act and Regulations.

During the reporting year, 215 people successfully completed the agent online training course and a total of 207 official agents registered with the EFA, with 10 registered for parties, 152 for candidates, 2 for groups of candidates, 0 for elected members and 43 for third-party campaigners.

There were 43 party agents registered with the EFA at the time disclosures became due for the period ending 30 June 2011.

# Third-party Campaigners

Persons and entities (other than political parties, elected members, candidates and groups of candidates) who incur electoral communication expenditure during a capped expenditure period that exceeds \$2,000 in total are considered to be third-party campaigners and are required to register with the EFA and appoint an official agent.

# Registration

# **Prohibited Donors**



During the reporting year the EFA processed 43 registrations in connection with third-party campaigners for the 2011 State election.

# Registers

The EFA maintains the following registers for each election:

- Register of Candidates (which includes persons associated with a group);
- Register of Party Agents;
- Register of Official Agents; and
- Register of Third-party Campaigners.

The Register of Candidates lists the details of persons who have registered as a candidate with the EFA for an election or by-election, including their association, if any, with a group.

The Register of Official Agents lists the details of those persons who have been appointed as an official agent by candidates or groups for an election or by-election.

The Register of Party Agents lists the details of those persons who have been appointed as the party agent of a political party.

All registers applicable to the State election and Local Government by-elections conducted in 2010/11 are available for public inspection at the office of the EFA as well as on the EFA website.

Political parties applying for registration under the Parliamentary Electorates and Elections Act 1912 or Local Government Act 1993 are required to state in their application whether the party also wishes to be registered for the purposes of the Election Funding, Expenditure and Disclosures Act 1981. Only parties registered for State purposes are eligible to receive public funding for campaign, administration and political education expenditure (should that party fulfil the other criteria necessary to receive funding).

#### **Prohibited Donors**

The Election Funding, Expenditure and Disclosures Act 1981 makes it unlawful for a prohibited donor to make a political donation.

Prohibited donors are defined as:

- a property developer;
- a tobacco industry business entity;
- a liquor or gambling industry business entity; and
- a close associate of any of the above.

A person may apply to the Authority for a determination that the applicant or another person is not a prohibited donor.

For the year 2010/2011, the Authority did not receive any applications related to this issue.

# Political Donation Caps

# Electoral Communication Expenditure Caps

Amendments to the *Election Funding, Expenditure and Disclosures Act 1981* mean that from 1 January 2011 there are caps on political donations (except in relation to Local Government elections and elected members of local councils). The political donation caps for the period 1 January 2011 to 30 June 2011 were as follows:

Table 3: Political Donation Cap Amounts

| Capped amount | Made to or for the benefit of                     |  |  |
|---------------|---|--|--|
| \$5,000       | A registered party                                |  |  |
| \$2,000       | An unregistered party                             |  |  |
| \$2,000       | An elected member                                 |  |  |
| \$5,000       | A group of candidates for the Legislative Council |  |  |
| \$2,000       | A candidate                                       |  |  |
| \$2,000       | A third-party campaigner                          |  |  |

Each of the capped amounts referred to above are adjusted for inflation each financial year.

# **Electoral Communication Expenditure Caps**

Amendments to the *Election Funding, Expenditure and Disclosures Act 1981* mean that from 1 January 2011 there are caps on the amount of electoral communication expenditure which may be incurred in relation to State election campaigns.

Electoral communication expenditure is electoral expenditure of the following kinds:

- advertisements;
- the production and distribution of electoral material;
- the internet, telecommunications, stationery and postage;
- employment of staff engaged in election campaigns; and
- office accommodation for staff and candidates (not including party headquarters or the electorate office of an elected member).

Electoral communication expenditure is capped during the capped expenditure period for an election. In respect of the 2011 State election the capped expenditure period was 1 January 2011 to 26 March 2011.

# **Electoral Communication Expenditure Caps**

The applicable caps on electoral communication expenditure for the 2011 State election were:

Table 4: Electoral Communication Expenditure Cap Amounts 2011 State Election

| Electoral communication expenditure incurred by:   | General cap   |
|--|---|
| a party that endorses a group for the<br>Legislative Council and between 0 and 10<br>candidates for the Legislative Assembly | \$1,050,000   |
| all other parties  | \$100,000 x number of Legislative Assembly electoral districts in which a candidate is endorsed by the party  |
| a group of unendorsed candidates for the<br>Legislative Council  | \$1,050,000   |
| an endorsed candidate for the Legislative<br>Assembly  | \$100,000   |
| an unendorsed candidate for the Legislative<br>Assembly  | \$150,000   |
| an ungrouped candidate for the Legislative<br>Council  | \$150,000   |
| a candidate for a Legislative Assembly by-<br>election   | \$200,000   |
| a third-party campaigner   | <ul> <li>\$1,050,000 (if registered with the EFA before the capped expenditure period for an election); or</li> <li>\$525,000 (in any other case).</li> </ul> |
| a third-party campaigner (by-election)   | \$20,000  |
| Electoral communication expenditure incurred for the election of a candidate in a particular electoral district by:          | Additional cap (within the general cap)   |
| a party  | \$50,000 per district   |
| a third-party campaigner   | <b>\$20,000</b> per district  |

# **Electoral Communication Expenditure Caps**

Each of the capped amounts referred to above were adjusted for inflation for the election period commencing 27 March 2011. The adjusted amounts for State elections (including by-elections) up to and including polling day for the 2015 State election are as follows:

Table 5: Electoral Communication Expenditure Cap Amounts From 27 March 2011

| Electoral communication expenditure incurred by:   | General cap   |
|--|---|
| a party that endorses a group for the<br>Legislative Council and between 0 and 10<br>candidates for the Legislative Assembly | \$1,166,600   |
| all other parties  | \$111,200 x number of Legislative Assembly electoral districts in which a candidate is endorsed by the party  |
| a group of unendorsed candidates for the<br>Legislative Council  | \$1,166,600   |
| an endorsed candidate for the Legislative<br>Assembly  | \$111,200   |
| an unendorsed candidate for the Legislative<br>Assembly  | \$166,700   |
| an ungrouped candidate for the Legislative<br>Council  | \$166,700   |
| a candidate for a Legislative Assembly by-<br>election   | \$222,300   |
| a third-party campaigner   | <ul> <li>\$1,166,600 (if registered with the EFA before the capped expenditure period for an election); or</li> <li>\$583,300 (in any other case).</li> </ul> |
| a third-party campaigner (by-election)   | \$22,300  |
| Electoral communication expenditure incurred for the election of a candidate in a particular district by:                    | Additional cap (within the general cap)   |
| a party  | <b>\$55,600</b> per district  |
| a third-party campaigner   | \$22,300 per district   |



Penrith by-election 2010 Samuel Terry Public School Polling Place

# **Election Funding Entitlements**

Election funding schemes in NSW appropriate public money to reimburse registered political parties and candidates for certain election expenditure incurred at a State General election or by-election up to limits set by statute.

The Act imposes a duty on the EFA to exercise its election funding functions in a manner that is not biased against or in favour of any particular party, group, candidate or other person, body or organisation.

There is no public funding for Local Government elections in NSW or for elected members of local councils

## Central Fund

The EFA kept a Central Fund with respect to the 2011 State election. There were no advance payments made from the Central Fund to eligible parties during the reporting period.

Amendments to the Election Funding, Expenditure and Disclosures Act 1981 mean that from 1 January 2011 the Central Fund was replaced by the Election Campaigns Fund.

# Constituency Fund

The EFA kept a Constituency Fund with respect to the Penrith State by-election held 19 June 2010. The purpose of the Fund was to reimburse eligible parties and candidates for election campaign expenditure incurred with respect to the byelection.

The amount available for distribution in the Fund was \$102.364.

A candidate nominated for election at the by-election was, subject to and in accordance with the Act, eligible to participate in the distribution of the Fund if

- 1. the candidate was registered with the EFA as a candidate for the by-election as at election day, and
- 2. either or both of the following occur:
- (i) the candidate was elected at the by-election, or
- (ii) the total number of first preference votes in favour of the candidate at the by-election was at least 4 per cent of the total number of first preference votes in favour of all candidates for election at the by-election.

The following candidates who were nominated for the Penrith by-election were registered as candidates in the Register of Candidates as at polling day on 19 June 2010:

- Green, Andrew
- Saunders, Michael
- Selby, Noel
- Wright, Suzanne

A party was, subject to and in accordance with the Act, eligible to participate in the distribution of the Fund if:

- 1. it was a registered party as at election day, and
- 2. the EFA was satisfied that a candidate at the by-election claimed to be endorsed by the party (and by no other party), and party (and by no other party), and
- 3. either or both of the following occur:
  - (i) the candidate was elected at the byelection, or

(ii) the total number of first preference votes in favour of the candidate at the by-election was at least 4 per cent of the total number of first preference votes in favour of all candidates for election at the by-election.

The following candidates were endorsed by parties which were registered as at polling day for the by-election:

- Ayres, Stuart Liberal Party of Australia, New South Wales Division
- Leyonhjelm, David Outdoor Recreation Party
- Sanz, Jose Australian Democrats (NSW Division)
- Thain, John Australian Labor Party (NSW) Branch)

The total number of first preference votes in favour of all candidates at the by-election was 39,838. Four of the eight candidates received at least 4 per cent of the first preference votes at the byelection

The table below lists each candidate who received at least 4 per cent of the first preference votes at the by-election, the percentage of first preference votes received by those candidates, the maximum funding entitlements of those candidates/parties, the amounts paid to each candidate/party and the amount of undistributed funds:

Table 6: Penrith By-election Funding Entitlements and Payments

| Candidate           | Party      | % FPV | Maximum entitlement | Amount paid  |
|---------------------|------------|-------|---------------------|--------------|
| Ayres, Stuart       | Liberal    | 51.5  | \$51,182            | \$51,182.00  |
| Green, Andrew       | CDP        | 4.4   | \$4,856             | \$4,856.00   |
| Leyonhjelm, David   | ORP        | 1.9   | -                   | -            |
| Sanz, Jose          | Democrats  | 0.9   | -                   | -            |
| Saunders, Michael   |            | 2.0   | -                   | -            |
| Selby, Noel         |            | 2.7   | -                   | -            |
| Thain, John         | Labor      | 24.5  | \$27,086            | \$27,086.00  |
| Wright, Suzanne     | The Greens | 12.1  | \$13,429            | \$7,261.92   |
| Undistributed funds |            |       | \$5,811             | \$11,978.08  |
| Total               |            |       | \$102,364           | \$102,364.00 |

Amendments to the Election Funding, Expenditure and Disclosures Act 1981 mean that from 1 January 2011 the Constituency Fund was replaced by the Election Campaigns Fund.

# **Election Campaigns Fund**

The EFA keeps an Election Campaigns Fund in respect of State elections (including by-elections). The purpose of the Fund is to reimburse eligible parties and candidates a percentage of electoral communication expenditure incurred during the capped expenditure period for an election.

#### **Parties**

A party is, subject to and in accordance with the Act, eligible for payments from the Fund with respect to a State election (other than a byelection) if:

- 1. it is a registered party as at election day,
- 2. it endorses candidates who are nominated for election, and
- 3. the EFA is satisfied the candidates claimed to be endorsed by the party, and
- 4. at least one of those candidates endorsed by the party is elected, or the total number of first preference votes received by all those candidates endorsed by the party is at least 4 per cent of the total number of first preference votes in all electoral districts or all first preference votes received in the Legislative Council election.

With respect to the 2011 State election, the following parties are eligible to receive a payment from the Fund kept for the election:


Australian Labor Party (NSW Branch)

- Christian Democratic Party (Fred Nile Group)
- Country Labor Party
- Liberal Party of Australia New South Wales Division
- National Party of Australia NSW
- Shooters and Fishers Party
- The Greens

The amount to be distributed to an eligible party from the Fund is determined by the amount of electoral communication expenditure incurred by the party during the capped expenditure period for the election and is as follows:

In respect of a party that endorsed a group for the Legislative Council election and between 0 and 10 candidates for election to the Legislative Assembly, the maximum amount that may be distributed to the party is:

- 100% of the electoral communication. expenditure incurred by the party for the election that is within 0-10% of the party's expenditure cap, plus
- 75% of the electoral communication expenditure incurred by the party for the election that is within the next 10-90% of the party's expenditure cap, plus
- 50% of the electoral communication expenditure incurred by the party for the election that is within the last 10% of the party's expenditure cap.



Counting votes at the Penrith by-election 2010

In respect of all other parties, the maximum amount that may be distributed to each party is:

- 100% of the electoral communication expenditure incurred by the party for the election that is within zero to one third of the party's expenditure cap, plus
- 75% of the electoral communication expenditure incurred by the party for the election that is within the next one third to two thirds of the party's expenditure cap, plus
- 50% of the electoral communication expenditure incurred by the party for the election that is within the last one third of the party's expenditure cap.

Table 7: Party Funding Entitlements 2011 State Election

| Party  | Expenditure Cap | Maximum entitlement |
|--|-----------------|---------------------|
| Australian Labor Party (NSW Branch)          | \$8,800,000     | \$6,600,000         |
| Christian Democratic Party (Fred Nile Group) | \$8,600,000     | \$6,450,000         |
| Country Labor Party                          | \$1,050,000     | \$787,500           |
| Liberal Party of Australia NSW Division      | \$7,300,000     | \$5,475,000         |
| National Party of Australia - NSW            | \$2,000,000     | \$1,500,000         |
| Shooters and Fishers Party                   | \$1,050,000     | \$787,500           |
| The Greens                                   | \$9,300,000     | \$6,975,000         |

The amount available for distribution from the Fund to the eligible parties is \$28,575,000.

During the reporting period no payments were made from the Election Campaigns Fund to eligible parties.



Voting at the State election Town Hall Sydney

#### Candidates

A candidate who is duly nominated for a State election is, subject to and in accordance with the Act, eligible for payments from the Fund with respect to the State election (including a by-election) if:

- the candidate is registered as a candidate with the EFA as at election day, and
- in the case of a Legislative Council candidate, the candidate was not included in a group, or was included in a group where none of the group members were endorsed by a party, and
- 3. the candidate is elected, or one of the following occur:

- (i) In the case of a Legislative Assembly election, the candidate received at least 4 per cent of the First preference votes (FPV) in the electoral district for which the candidate was nominated, or
- (ii) in the case of a Legislative Council election, the candidate receives at least 4 per cent of the first preference votes (and if included in a group, the candidates in the group receive at least 4 per cent of the first preference votes) at the election.

In respect to the 2011 State election, no candidates for the Legislative Council are eligible to receive a payment from the Fund.

The amount available for distribution from the Fund with respect to eligible candidates is \$12,592,500.



Party workers "How to Vote" information Town Hall

For a complete list of all Legislative Assembly candidates eligible to receive a payment from the Election Campaigns Fund with respect to the 2011 State election, see Appendix 1.

During the reporting period no payments were made from the Election Campaigns Fund to eligible candidates.

# Administration and Policy Development Funds

Amendments to the Election Funding, Expenditure and Disclosures Act 1981 mean that the EFA keeps an Administration Fund and a Policy Development Fund. The Funds apply only in respect of parties registered for State elections and elected members of the NSW Parliament.

#### Administration Fund

The purpose of the Administration Fund is to reimburse administrative and operating expenditure incurred by independent elected members and registered parties that have representatives in Parliament.

A party is, subject to and in accordance with the Act, eligible for annual payments from the Administration Fund on a calendar year basis if:

- 1. it was a registered party on election day for the previous State election and continues to be a registered party as at 31 December, which is the date the annual entitlement is determined, and
- 2. candidates endorsed by the party were elected at the State election, and
- 3. the EFA is satisfied that the elected members claimed to be endorsed by the party, and
- 4. the EFA is satisfied that the elected members continue to be members or representatives of the party as at the date in which the annual entitlement is determined (31 December).

The amount that may be distributed to an eligible party is the amount of administrative expenditure incurred by or on behalf of the party during the calendar year to which the payment relates. However, the maximum amount payable to a party for a calendar year is equal to \$80,000 for each elected member endorsed by the party or \$2,000,000 whichever is less.

In order to receive a payment in respect of the 2010 calendar year, a party must have made a claim in writing with the EFA no later than 30 June

2011. The claim must be accompanied by a declaration and any such information the EFA may require.

No parties requested an extension to lodge the claim with the EFA.

The following parties made a claim from the Administration Fund during the reporting period with respect to the 2010 calendar year:

- Australian Labor Party (NSW Branch)
- Christian Democratic Party (Fred Nile Group)
- Country Labor Party
- Liberal Party of Australia New South Wales
   Division
- National Party of Australia NSW
- Shooters and Fishers Party
- The Greens

An elected member is, subject to and in accordance with the Act, eligible for annual payments from the Administration Fund on a calendar year basis if:

- the elected member was not an endorsed candidate of any party at the State election at which the member was last elected, and
- the EFA is satisfied that the elected member is not a member or representative of any party as at 31 December, which is the date the annual entitlement is determined.

The amount that may be distributed to an eligible elected member is the amount of administrative expenditure incurred by or on behalf of the elected member during the calendar year to which the payment relates. However, the maximum amount payable to an elected member for a calendar year is equal to \$80,000.

The following elected members made a claim from the Administration Fund during the reporting period with respect to the 2010 calendar year:

Mrs Dawn Fardell

In order to receive a payment in respect of the 2010 calendar year, an elected member had to make a claim in writing with the EFA no later than 30 June 2011. The claim had to be accompanied by a declaration and any such information the EFA may require.

No elected members requested an extension to lodge the claim with the EFA.

The following payments were approved by the EFA from the Administration Fund during the reporting period:

- Australian Labor Party (NSVV Branch) -\$1,238,386.40
- National Party of Australia NSW -\$724,961.31

Note: the entitlements of each party were reduced by the amount paid to each party from the Political Education Fund in respect of the 2010 calendar year in accordance with cl. 47(1) of the Election Funding, Expenditure and Disclosures Regulation 2009.

# Policy Development Fund

The purpose of the Policy Development Fund is to reimburse policy development expenditure incurred by registered parties that do not have representatives in Parliament.

A party is, subject to and in accordance with the Act, eligible for annual payments from the Policy Development Fund on a calendar year basis if:

- it was a registered party and has been a registered party for at least 12 months as at 31 December, which is the date the annual entitlement is determined, and
- the EFA is satisfied that it operates as a genuine political party, and
- 3. it is not entitled to payments from the Administration Fund.

The amount that may be distributed to an eligible party is the amount of policy development expenditure incurred by or on behalf of the party during the calendar year to which the payment relates. However, the maximum amount payable to a party is 25 cents for each first preference vote received by candidates endorsed by the party at the previous State election. If this amount equates to less than \$5,000 then the amount payable to the party is \$5,000.

In order to receive a payment in respect of the 2010 calendar year, a party must have made a claim in writing with the EFA no later than 30 June 2011. The claim must be accompanied by a declaration and any such information the EFA may require.

On 30 June 2011 the Australian Democrats

(NSW Division) requested an extension to lodge the claim with the EFA. The EFA approved an extension of one month to the party under s. 106 of the Act.

The following parties made a claim from the Policy Development Fund during the reporting period:

- Outdoor Recreation Party
- Save Our State

During the reporting period no payments were made from the Policy Development Fund.

#### Political Education Fund

Amendments to the *Election Funding, Expenditure* and *Disclosures Act 1981* mean that the Political Education Fund ceased on 31 December 2010.

Clause 46 of the *Election Funding, Expenditure and Disclosures Regulation 2009* provided that parties who received a payment from the Political Education Fund in 2010 were required to make a declaration of how the payment was spent. The declaration was required to be lodged by 30 June 2011.

The following parties lodged a declaration in respect of the 2010 payment from the Political Education Fund by 30 June 2011:

- Australian Labor Party (NSW Branch)
- Christian Democratic Party (Fred Nile Group)
- Liberal Party of Australia New South Wales Division
- National Party of Australia NSW
- The Greens

There are no outstanding declarations to be lodged in respect of the Political Education Fund.

# Disclosures



Voting at the State Election 2011

#### Disclosures

The changes to the Election Funding, Expenditure and Disclosures Act 1981 that came into effect on 1 January 2011 meant that the six month disclosure requirement for political parties, candidates, groups, elected members and major political donors was replaced by the request to lodge a disclosure of political donations and electoral expenditure with the EFA following the end of each 12 month period ending 30 June.

Following this change, the only disclosures processed by the EFA in the year 2010/2011 refer to the disclosure period 1 January 2010 to 30 June 2010. The EFA's work included processing party, candidate, group, elected member and donor disclosures and ensuring that all disclosures were published on the EFA website as soon as practicable after the due date for the receipt of disclosures.

# Six-Month Disclosure Period Ending 30 June 2010

Disclosures for the six month period ending 30 June 2010 were due on 25 August 2010.

The EFA processed over 2,192 disclosures for the period.

Tables 8 and 9 are summary reports of donations received and expenditure incurred by registered political parties for this period. All figures are correct at the time of writing this report. Amendments to disclosures received and processed by the EFA after this date will change the final disclosure figures for affected parties.

Copies of disclosures lodged for the period ending 30 lune 2010 can be found on the EFA website www.efa.nsw.gov.au.

# **Disclosures**

Table 8: Summary Report of Donations Received and Expenditure Incurred by State Registered Political Parties for the Reporting Period 01/01/2010 – 30/06/2010

| Party Name  | Total Donations | Total Expenditure |
|---|-----------------|-------------------|
| Australian Labor Party (NSW Branch)                 | \$1,968,101.64  | \$1,524,498.89    |
| Building Australia Party                            | \$0.00          | \$0.00            |
| Christian Democratic Party (Fred Nile Group)        | \$149,449.00    | \$1,819.00        |
| Country Labor Party                                 | \$0.00          | \$3,695.55        |
| Family First NSW Inc                                | \$18,040.00     | \$1,382.00        |
| Liberal Party of Australia New South Wales Division | \$2,889,476.58  | \$1,412,106.73    |
| National Party of Australia - NSW                   | \$629,888.71    | \$202,422.84      |
| No Parking Meters Party                             | \$1,500.00      | \$4,832.00        |
| Outdoor Recreation Party                            | \$5,960.00      | \$889.40          |
| Restore The Workers' Rights Party                   | \$0.00          | \$0.00            |
| Save Our State                                      | \$1,500.00      | \$0.00            |
| Shooters and Fishers Party                          | \$346,130.00    | \$126,312.99      |
| Socialist Alliance                                  | \$4,231.89      | \$330.00          |
| The Fishing Party                                   | \$122.00        | \$914.00          |
| The Greens  | \$119,267.22    | \$15,862.00       |
| Unity Party   | \$3,240.00      | \$2,900.00        |

Table 9: Summary Report of Donations Received and Expenditure Incurred by Local Government Registered Political Parties for the Reporting Period 01/01/2010 – 30/06/2010

| Party Name  | Total Donations | Total Expenditure |
|---|-----------------|-------------------|
| Albury Citizens and Ratepayers Movement             | \$0.00          | \$0.00            |
| Australia First Party (NSW) Incorporated (Councils) | \$1,409.89      | \$1,119.44        |
| Australian Protectionist Party                      | \$415.00        | \$122.00          |
| Bob Thompson's Independent Team                     | \$0.00          | \$0.00            |
| Burwood Community Voice                             | \$290.00        | \$286.00          |
| Clover Moore Independent Team                       | \$0.00          | \$0.00            |
| Community First Team                                | \$0.00          | \$110.00          |
| Democratic Labor Party                              | \$450.00        | \$575.95          |
| Eurobodalla First                                   | \$0.00          | \$72.00           |
| Holroyd Independents                                | \$0.00          | \$0.00            |
| Kogarah Residents' Association                      | \$0.00          | \$0.00            |
| Liverpool Community Independents Team               | \$0.00          | \$0.00            |
| Lorraine Wearne Independents                        | \$0.00          | \$0.00            |
| Manly Independents - Putting Residents First        | \$0.00          | \$0.00            |
| Our Sustainable Future                              | \$0.00          | \$0.00            |
| Parramatta Better Local Government Party            | \$0.00          | \$0.00            |
| Residents Action Group for Auburn Area              | \$54.00         | \$0.00            |
| Residents First Woollahra                           | \$0.00          | \$0.00            |
| Save Tuggerah Lakes                                 | \$4,900.00      | \$0.00            |
| Shire Watch Independents                            | \$0.00          | \$313.00          |
| Shire Wide Action Group                             | \$0.00          | \$0.00            |
| Shoalhaven Independents Group                       | \$0.00          | \$187.00          |
| The Parramatta Independents                         | \$0.00          | \$0.00            |
| Totally Locally Committed Party                     | \$0.00          | \$0.00            |
| Wake Up Warringah                                   | \$115.00        | \$110.00          |
| Woodville Independents                              | \$0.00          | \$0.00            |



# Compliance Review Audit

Compliance activities, including audits of disclosures generated a significant amount of work at the EFA during 2010/11.

A risk assessment undertaken in the previous year led to the development of a compliance audit programme for stakeholders which was implemented during the year targeting disclosures made by political parties, candidates, groups, elected members and donors for the disclosure period ending 30 June 2010.

With the changes to the Act and resulting increases in resources in 2011/12 to undertake the audit of disclosures, the EFA plans to conduct regular compliance reviews of disclosures lodged by political parties, candidates, groups and elected members and investigate related matters that come to notice.

During the reporting period the EFA reviewed the non-compliance matters that arose from the audit of disclosures lodged for the period ending 30 June 2010. The EFA's Compliance Policy, approved by the EFA on 15 June 2011, provides a framework for identifying the enforcement options available to the EFA with respect to these non-compliance matters.

Compliance Audit Review Disclosure Period 30 June 2010

As part of the compliance audit program for the EFA, a Compliance Audit Review Checklist was developed for stakeholder categories of candidates, groups, elected members and parties. The checklists consist of a review of compliance within each section of the disclosure required by stakeholders.

The compliance audit checklist enables the detection of the areas of non-compliance with respect to the disclosure made in accordance with the Election Funding, Expenditure and Disclosures Act

The compliance audit review of each disclosure is further enhanced by the entry and consolidation of the review outcome by stakeholder into a master spreadsheet which provides a mechanism to record, track and monitor each case and also enables a greater level of analysis to be performed on issues arising from the audit process.

In addition to the checklists, verification of compliance for certain aspects of the disclosure process is also achieved by extracting and sorting disclosure data from the EFA system, which has the added benefit of reconciling to the data entry performed by the Registration and Disclosure Section.

The reporting period ending on 30 June 2010 required a disclosure to be made by 25 August 2010. However, extensions were granted for stakeholders on request, requiring final submission by 20 September 2010.

The information provided in this summary is by and large for the majority of all stakeholders who have an obligation to disclose, however there are at this stage a small percentage of disclosures that remain outstanding. These will still be subject to a compliance review on receipt but are not included in this summary.

#### Audit Process And Outcomes:

The audit process consisted of a desk audit of the disclosures made using the Compliance Audit Review Checklist. Each section of the disclosure was reviewed to ensure compliance with the relevant requirements in accordance with the Act.

The first review would identify if there were any aspects of the disclosure that required further information to be provided by the stakeholder to complete the disclosure.

A second review of compliance was undertaken on receipt of a response from the stakeholder. Any issues identified that could be considered as a possible offence under the Act following the first and second reviews were referred to the Election Funding Authority.

Continues...

# CASE STUDY

# 1) Candidates

No. of Candidate disclosures reviewed: 78

Compliance achieved first review: 73

Compliance achieved second review: 78

# 2) Groups

No. of Group disclosures reviewed: 3 Compliance achieved first review: 3

# 3) Elected Members of Parliament

No. of Members disclosures reviewed: 135

Compliance achieved first review: 134

Compliance achieved second review: 135

# 4) Local Government Councillors

No. of Local Government Councillor disclosures reviewed: 1,351

Compliance achieved first review: 1,328

Compliance achieved second review:

1,345

#### 5) Parties

No. of Party disclosures reviewed: 41

Compliance achieved first review: 29

Compliance achieved second review: 36

# Non-compliance Matters for Disclosure Period Ending 30 June 2010

During the reporting period the EFA was due to receive disclosures from 49 parties, 1,594 elected members, 101 candidates and 651 donors for the disclosure period ending 30 June 2010. The disclosures were due to be lodged with the EFA by the due date of 25 August 2010.

The EFA wrote to parties, candidates, groups and elected members who failed to lodge a disclosure by the due date, reminding them of their disclosure obligations and responsibilities.

The matters relating to persons who failed to lodge a disclosure were noted by the EFA. The enforcement options available to the EFA in respect of these matters will be identified with consideration being given to the EFA's Compliance and Prosecution Policies.

During the reporting period no matters were referred to the NSW Crown Solicitor in respect of the disclosure period ending 30 June 2010.

# Follow Up on Prosecution Matters Referred in Previous Reporting Periods

#### Reporting period 2009/2010

With respect to the 570 matters referred to the Crown Solicitor during the 2009/2010 reporting period, these matters were taken back by the EFA for examination with consideration being given to the EFA's Compliance and Prosecution Policies approved by the EFA 15 June 2011.

#### Reporting period 2008/2009

With respect to the eight matters referred to the Crown Solicitor during the 2008/2009 reporting period, these matters were taken back by the EFA for examination with consideration being given to the EFA's Compliance and Prosecution Policies approved by the EFA 15 June 2011.

#### Reporting period 2007/2008

With respect to the 915 donors referred to the Crown Solicitor during the 2007/2008 reporting period, the EFA conducted formal investigations of 28 persons who had failed to lodge a declaration as required under section 85A of the Election Funding, Expenditure and Disclosures Act 1981 as in force at 30 August 2007. As a result of these investigations the EFA consented to commence proceedings against three persons. In each of the three matters the offence was proven but no conviction was recorded pursuant to section 10 of the Crimes (Sentencing Procedure) Act 1999

With respect to the two party agents and two parties, referred to the Crown Solicitor during the 2007/2008 reporting period, the EFA conducted a formal investigation into one party and one party agent for a failure to lodge a declaration as required under section 83 of the Election Funding, Expenditure and Disclosures Act 1981 as in force at 30 August 2007. As a result the EFA consented to commence proceedings against one party agent. The offence was proven but no conviction was recorded pursuant to section 10 of the Crimes (Sentencing Procedure) Act 1999. The matters relating to the other party and party agent were withdrawn by the EFA as the required declaration was subsequently lodged.

With respect to the two groups and 26 candidates referred to the Crown Solicitor during the 2007/2008 reporting period, these matters were withdrawn by the EFA due to the groups and candidates not having a registered official agent.

Note: section 96 of the Election Funding, Expenditure and Disclosures Act 1981 as in force on 30 August 2007, which was the date of the alleged offences, provided that only a registered agent is guilty of an offence where a declaration had not been lodged as required.

#### **EFA Results Indicators**


Results Indicators set out in the EFA Corporate Plan relating to the provision of unbiased public funding and open disclosure of campaign donations include performance measures on the percentage of disclosures lodged with the EFA by the due date (target 95%) and the number of successful EFA prosecutions (target 100%).

This reporting year has seen a slight decline in the number of disclosures lodged by the due date with 79% of disclosures lodged by 25 August 2010. This was down from 87% for the period ending 31 December 2009 and 86% for the period ending 30 June 2009.

Successful prosecutions continued to provide a challenge for the EFA due to the limited investigatory powers provided under the previous Election Funding and Disclosures Act 1981. While a significant number of matters have previously been referred to the NSW Crown Solicitor for prosecution action, the EFA has subsequently taken these matters back with a view to examining each matter against the EFA's policies on compliance and prosecutions.

The FFA will continue to monitor these indicators and work with our stakeholders to provide the foundations for an impartial and transparent funding and disclosure system in NSW.

# Communication and Public Awareness







Information for Local Government by-elections candidates

#### Communication and Public Awareness

#### **Objectives**

- to ensure that political parties, candidates, groups, elected members and political donors have access to current information about their entitlements and obligations; and
- to ensure the public and the media have access to publicly available disclosure documents by publishing the disclosures of political donations and electoral expenditure.

#### Performance

- 14 EFA handbooks and 19 forms revised
- 47 funding and disclosure briefing sessions to election participants
- 22,838 unique EFA website visitors
- 2,192 disclosures and amendments published on EFA website

#### **Future**

- develop communication and education strategies suited to each stakeholder group and those needing greater support to understand and fulfil their obligations;
- research, identify and assess reporting mechanisms to enable the general public to view and understand analysis and trends in public funding and disclosure information;
- publish updated publications for the Local Government elections 2012.

During the financial year, the EFA provided information to candidates, groups, parties, elected members, donors and other stakeholders on their obligations and responsibilities under the funding and disclosures legislation.

# Communication and Public Awareness

#### Stakeholder Communications

The EFA provides stakeholders with a range of information avenues, including telephone, website, email, facsimile, media, telephone, translating and interpreting services.

In 2010/11 the EFA logged approximately 2,774 phone contacts and 1,478 emails.

The highest number of enquiries received during the reporting period concerned funding and disclosure issues related to the March 2011 State election.

#### **EFA** Website Review

Following the amendments to the *Election Funding*, *Expenditure and Disclosures Act 1981*, which came into effect on 1 January 2011, all sections on the EFA website have been reviewed and changes were made where required.

Changes to the EFA website included a review of the existing Funding and Disclosure guides, while a total of 14 fact sheets and 4 summaries were also added to the website, and 19 registration and disclosure forms were reviewed to replace the existing ones.

Further amendments included information focused on the 2011 State election and the subsequent disclosures of political donations and electoral expenditure.

In the year 2011/2012, the EFA website will be subject to ongoing review, to enhance its accessibility and to better respond to stakeholder requirements. The website review for this year will also focus on the upcoming Local Government elections in September 2012.

100% of lodged disclosures were published by the EFA on its website in 2010/11.

Table 10: Number of Visitors to the EFA Website

| Month          | Unique Visitors | Number Of Visits | Pages  |
|----------------|-----------------|------------------|--------|
| July 2010      | 1,920           | 2,915            | 10,782 |
| August 2010    | 1,722           | 2,924            | 14,730 |
| September 2010 | 1,470           | 2,550            | 13,586 |
| October 2010   | 1,558           | 2,621            | 12,869 |
| November 2010  | 1,759           | 3,038            | 13,310 |
| December 2010  | 1,642           | 2,562            | 14,391 |
| January 2011   | 2,043           | 3,154            | 14,915 |
| February 2011  | 2,411           | 3,428            | 13,378 |
| March 2011     | 5,645           | 7,220            | 18,040 |
| April 2011     | 853             | 1,309            | 4,665  |
| May 2011       | 795             | 1,222            | 14,140 |
| June 2011      | 1,020           | 1,717            | 15,568 |

The EFA website was visited 34,660 times during the financial year by 22,838 unique visitors.

# Communication and Public Awareness

# Briefing Sessions and Reminder Service

During the reporting year, the EFA continued to undertake briefing sessions for participants at Local Government by-elections.

Briefing sessions for 2011 State election candidates and all political parties were held during November and December 2010 at venues throughout NSW. Further sessions were held throughout NSW for candidates in February 2011 to provide information pertaining to the amendments to the Election Funding, Expenditure and Disclosures Act 1981 commencing on 1 January 2011.

A reminder to all persons required to lodge a disclosure was sent to over 1,500 councillors, Members of Parliament, political parties, candidates, groups and donors advising them of their disclosure obligations prior to the lodgement date.

# Advertising

In the reporting period, a total of \$303,207.92 was incurred on advertising, with \$222,967.92 incurred on print media and \$80,240.00 on radio advertising.

A little over 53% (\$118,353.58) of the print expenditure was incurred on five different metropolitan publications, while \$11,109.30 was incurred on four greater metropolitan publications, with the remainder \$93,505.04 in print expenditure for a total of 41 regional and rural publications.

The \$80,240.00 expenditure incurred on radio advertising was divided between \$21,880.00 for two advertisements on metropolitan stations, while the remaining \$58,360.00 was incurred on 31 advertisements on regional radio stations.

The advertisements were placed in the period December 2010 - March 2011 and focused on the changes to election campaign funding and disclosure laws which came into effect on 1 January 2011, and notifying thirdparty campaigners of funding and disclosures obligations under the Act.

#### **Publications**

Information is available to the EFA's stakeholders by way of Funding and Disclosure Guides, Summaries of Guides and Fact Sheets.

The EFA publishes instructional material for use by political parties, groups, candidates, elected members, third-party campaigners and donors as identified in the Election Funding, Expenditure and Disclosures Act 1981. These publications explain their responsibilities under the Act, provide information on political donations, electoral expenditure and public funding as well as containing information on how to complete disclosure documents to be lodged with the EFA. These instructional guides are available on the EFA's website.

The EFA undertook a comprehensive review of all guides and forms used by stakeholders, tailoring information to parties, elected members, candidates, groups, third-party campaigners and official agents, having particular regard to the amendments to the Act that came into effect on 1 January 2011.

#### Communication and Public Awareness

#### Media Monitoring

The subject of political donations and expenditure is of interest and the disclosure scheme continues to attract media and public interest in the reporting year.

The EFA notes that the scheme presents challenges and encourages public debate and feedback on funding and disclosure issues as a further means to electoral transparency.

#### **Human Resources**

Although staff members work on matters relevant to the EFA, they are employed by the NSWEC. Wages, salaries and allowances are included in the annual report of the NSWEC and key components of human resource management and industrial relations policies and practices are satisfied through the resource management planning and reporting activities of the NSWEC.

#### Training and Development

The opportunity to foster a learning culture within the EFA and the NSWEC to support the promotion and maintenance of professional and committed staff is an essential pre-requisite to delivering services effectively.

The EFA, through its administrative unit in the NSWEC, provides an opportunity for personal development of EFA staff in areas such as communications, information technology, audit practices, logistics, resourcing, event management and electoral administration.

For information on training courses undertaken by staff see the 2010/11 NSWEC Annual Report.

#### Occupational Health and Safety

The Occupational Health and Safety system incorporating the Return to Work Program is managed by Human Resources at the NSWEC. Safety incidents, injuries and claims statistics are available in the NSWEC 2010/11 Annual Report.

#### **Equal Employment Opportunity**

The NSWEC's Equal Employment Opportunity Management Plan for 2008 to 2011 seeks to recognise and eliminate possible sources of direct and indirect discrimination by identifying key result areas and actions required. More information is available in the 2010/11 NSWEC Annual Report.

#### Protected Disclosures

No disclosures were made to the EFA under the *Protected Disclosures Act 1999* during the reporting year.

#### Information Technology

The Information Technology Branch of the NSWEC plays an important role by supporting central election funding and disclosure processes and in assisting the EFA to conform to certain legal and statutory requirements.

#### Records Management

The EFA is committed to the secure and controlled management, handling and storage of sensitive documents, records, files, materials and information in accordance with business and client needs and to comply with the *State Records Act 1998*. Several NSWEC policies, including the NSWEC Security Policy, the NSWEC

### Communication and Public Awareness

Communication Devices and Electronic Records Policy Statement, the EFA and NSWEC Privacy Policy and the Records Management Policy, outline how the NSWEC complies with the State Records Act 1998 and Privacy and Personal Information Act 1998 regarding the retention and security of records held by the NSWEC and EFA.

#### **Environmental Management**

The EFA recognises that administrative practices particularly associated with disclosure, reporting and public inspection obligations should be subject to ongoing review, with the objective of avoiding paper product waste, increasing the purchase of recycled product content and increasing resource recovery.

To this end, the EFA also developed an online disclosure function for political parties, candidates, groups, elected members and donors to avoid the unnecessary use of a paper-based system.

For those areas where election processes utilise paper products, office equipment and consumables, the EFA has developed waste mitigation and minimisation strategies.

The NSWEC's Waste Reduction and Purchasing Plan identifies key reduction areas and resulted in improvements during the last reporting year.

# 3 Corporate Governance

|                          | 1   |
|--------------------------|-----|
|                          | 5 a |
| EFA Corporate Governance | 38  |
| Risk Management          | 39  |
| Legislative Amendments   | 42  |
| Freedom of Information   | 43  |
| Privacy                  | 44  |

#### **EFA Corporate Governance**

#### Governance

The EFA contributes to an impartial electoral system by providing transparent, efficient and unbiased administration of public funding and disclosure legislation.

The EFA is constituted as a corporation with the corporate name of the Election Funding Authority of NSW.

The NSW Electoral Commission is the administrative unit through which the EFA exercises its statutory responsibilities.

The NSWEC's Funding and Disclosure Branch is headed by the Director, Brian DeCelis.

During the 2010/11 year members of the EFA were:

#### Colin Barry

Chairperson

#### Steven D Lewis

(until 8 July 2010)

#### Kirk S McKenzie

(Starting 15 September 2010) Appointed Member

#### Edward P Pickering

Appointed Member

Colin Barry took the position of EFA Chairperson upon his appointment as NSW Electoral Commissioner on 1 July 2004. Steven Lewis and Edward Pickering were appointed in November 2003 and were re-appointed in November 2007 for an additional four-year term.

Kirk McKenzie replaced Steven Lewis in September 2010.

The Act provides that members hold office from the end of the period of six months commencing on and including the day of the return of the writs for the previous election and until the end of the period of six months commencing on and including the day for the return of the writs for the next general election.

The date for the return of the writs for the 2011 State election was 29 April 2011; therefore the term of office of the current appointed members and alternates will expire on 29 October 2011.

The EFA held regular meetings throughout the reporting year. The following table lists the meeting dates.

Table 11: Meetings of the EFA 2010/11

| Meeting No      | Date      | Participants                                 |
|-----------------|-----------|--|
| 128             | 8.12.2010 | Colin Barry, Edward Pickering, Kirk McKenzie |
| 129             | 22.2.2011 | Colin Barry, Edward Pickering, Kirk McKenzie |
| 130             | 15.6.2011 | Colin Barry, Edward Pickering, Kirk McKenzie |
| Special Meeting | 9.8.2010  | Colin Barry, Edward Pickering                |
| Special Meeting | 26.8.2010 | Colin Barry, Jim Longley (alternate)         |

# Risk Management



### Risk Management

The NSWEC has introduced risk management strategies to assess upcoming risks in all operating areas of the NSWEC and EFA. The Director of the Funding and Disclosure Branch of the NSWEC is responsible for managing and implementing a continuous review process for EFA risks in the corporate and NSW State Election 2011 risk registers. These registers contain identified areas of potential risk, the probability of the risk occurring, potential impacts and the risk response strategy.

### Risk Management

#### Audit and Risk Committee

The NSW Electoral Commission Audit and Risk Committee reviews practices and processes of the NSWEC and the EFA and can make recommendations designed to reduce business risk and improve corporate governance.

30 June 2011

#### Internal Audit and Risk Management Attestation for the 2010-11 Financial Year for the NSW Electoral Commission

I, Colin Barry am of the opinion that the NSW Electoral Commission has internal audit and risk management processes in place that are, in all material respects, compliant with the core requirements set out in Treasury Circular NSWTC 09/08 Internal Audit and Risk Management Policy. These processes provide a level of assurance that enables the senior management of the NSW Electoral Commission to understand, manage and satisfactorily control risk exposures.

I, Colin Barry am of the opinion that the Audit and Risk Committee for the NSW Electoral Commission is constituted and operates in accordance with the independence and governance requirements of Treasury Circular NSWTC 09/08. The Chair and Members of the Audit and Risk Committee are:

- Brian Suttor, Independent Chair (term four years to 1 December 2013).
- Kathleen Haddock, Independent Member (term four years to 13 May 2014).
- John Gordon, Independent Member (term four years to 13 October 2014).

I, Colin Barry declare that this Internal Audit and Risk Management Attestation is made on behalf of the following entities:

Colin Barry

Colin Barry

Colin Barry

**NSW Electoral Commission** 

Colin Barry

Election Funding Authority of NSW

# Risk Management

The Audit and Risk Committee consisted of:

- Brian Suttor, Independent Chairperson
- Kathleen Haddock, Independent member
- John Barbeler, Independent member
   (1 July 2010 20 August 2010)
- John Gordon, Independent member (appointed 13 October 2010)

Details of the Audit and Risk Committee applicable to the EFA are set out in the NSWEC's Annual Report.

#### Legislative Compliance

The NSWEC Legal Team provides high quality, impartial legal advice and assistance to the EFA and develops policy positions on appropriate legislative reforms.


The EFA's work is governed by the following legislation:

- Election Funding, Expenditure and Disclosures Act 1981:
- Election Funding, Expenditure and Disclosures Regulation 2009; and
- Parliamentary Electorates and Elections Act 1912.

During the reporting year, the legal team provided advice and legal support to the EFA on a number of matters including:

- co-ordination of aspects of the investigation into suspected failures to disclose the making of political donations, drafting briefing papers and legal instruments in connection with those investigations and subsequent prosecutions;
- the preparation of submissions to the Government and Parliamentary Committees in relation to proposals for legislative reform;
- the impact of legislative reforms on EFA operations;
- questions relating to enforcement of breaches of election funding and disclosures legislation;
- the outcomes and implications of prosecutions commenced;
- the interpretation and application of election funding and disclosures legislation and other laws on EFA operations; and
- the development and review of prescribed forms, policy documents, guidelines, and other instruments.

# Legislative Amendments



#### Legislative Amendments

In March 2010, the Joint Standing Committee on Electoral Matters handed down their report "Public Funding of Election Campaigns", which contained 51 recommendations that the Committee envisaged would "guide the development of a substantially fairer, more robust funding and disclosure regime in NSW".

The Authority's response to the Committee Report recommended the Government develop legislation that ensures that NSW not only continues to have the most transparent and comprehensive disclosure provisions of all Australian electoral jurisdictions, but strengthens those provisions associated with compliance and enforcement.

In October 2010, the NSW Parliament agreed to changes to the Election Funding, Expenditure and Disclosures Act 1981, following the recommendations by the Joint Standing Committee on Electoral Matters. Key changes included:

- caps on political donations for State elections;
- caps on electoral expenditure for State elections:

- the addition of liquor, gambling and tobacco business industry entities to the list of prohibited donors; and
- changes to public funding.

The changes in the legislation must ensure that NSW not only continues to have the most transparent and comprehensive disclosure provisions of all Australian electoral jurisdictions, but strengthens those provisions associated with compliance and enforcement.

#### Reforms to the Election Funding, Expenditure and Disclosures Act 1981

Major reforms to funding and disclosure legislation under the Election Funding, Expenditure and Disclosures Act 1981 came into effect on 1 January 2011. These reforms impact on political donations, campaign expenditure and public funding for NSW State elections. In particular, the reforms impose caps on political donations and electoral communication expenditure and provide for a restructure in public funding for NSW State election campaigns. Other miscellaneous and clarifying amendments have also been introduced.

#### Freedom of Information

#### Government Information (Public Access) Act

The Freedom of Information Act 1989 was replaced by the GIPA Act on 1 July 2010.

The EFA finalised and published on its website open access information, known as mandatory proactive release of certain government information. This included a publication guide and a number of EFA policies.

Section 7 of the GIPA Act authorises an agency to make any government information held by the agency publicly available unless there is an overriding public interest against disclosure of the information. Throughout the financial year the EFA identified information that was to be made available to the public. Information that was subsequently made available is detailed below:

- Register of Candidates
- Register of Official Agents
- Register of Third Party Campaigners
- Candidates: Disclosure Statements for the period ending 30 June 2010
- Candidate Seminars material from presentations

One access application was received by the NSWEC during the 2010/2011 financial year which was refused because the application was for the disclosure of information referred to in Clause 5 of Schedule 1 to the GIPA Act (legal professional privilege). Note the Parliamentary Electorates and Elections Further Amendments Act 2010 amended Schedule 2 of the GIPA Act to provide that information relating to the investigative or prosecuting functions of the EFA is excluded information for the purpose of that Act.



EFA Fact Sheet

#### Public Access to Documents

The EFA is required by legislation to make available for public inspection for up to six years after an election:

- disclosures;
- claims for payment;
- associated papers lodged by parties, groups, candidates, elected members and political donors: and
- registers of candidates, official and party agents.

The documents are available for public inspection at the EFA's office in Sydney.

#### Privacy

#### **Privacy**

The EFA collects personal information from electors, other individuals and organisations in order to fulfil its functions under the Election Funding, Expenditure and Disclosures Act 1981 and other governing Acts.

The Privacy and Personal Information Protection Amendment Regulation 2011 commenced on 3 March 2011. The object of the Regulation is to exempt the EFA from the provisions of Part 6 of the Privacy and Personal Information Protection Act 1998 (NSW) which prevented the Authority from disclosing by way of publication on the internet any personal information contained in a public register kept by the Authority.

The amendment enables the Authority to now publish extracts of a register on its website; these extracts may contain personal information such as an individual's name. The Authority will not publish on the internet the individual's personal address, telephone number or email address.

During the reporting year the EFA did not receive any privacy related complaints.

# Accountability

#### Feedback and Complaints

The EFA assesses its performance through stakeholder feedback, including enquiries, suggestions, compliments and complaints.

Complaints received about EFA services are referred to the NSWEC Complaints Coordinator. Complaints or allegations of illegal conduct by parties, candidates or NSWEC staff are referred to the Compliance Manager.

#### Internal Review

In 2010/11 the EFA Chairperson received no requests for review of an EFA complaint.

#### Feedback and Complaints Policy

In June 2010 the EFA revised the Feedback and Complaints Policy and supporting mechanisms to ensure that all feedback received is handled in accordance with the NSW Ombudsman's complaints handling recommendations.

This has resulted in a number of improvements to the complaints handling process at the EFA, including the introduction of an online feedback form on the EFA website. All complaints are logged into a centralised complaints database and information used to improve services at the EFA.

# 4 Financial Performance

| Financial Summary Statement by Members of the Election Funding Authority | 46<br>47                      |
|--|-------------------------------|
| Independent Auditor's Report Financial Statements                        | 87 87 4 Financial Performance |

# **Financial Summary**

The financial statements of the EFA are prepared in accordance with the Public Finance and Audit Act 1983. The Auditor-General's Certificate in relation to these statements together with a detailed budget of the EFA for the financial year are included in this report.

The EFA is a not for profit entity and it has no cash generating units. The reporting entity is consolidated as part of the NSW Total State Sector Accounts. The Election Funding Expenditure and Disclosures Act 1981 provides for public funding of Parliamentary election campaigns and for a portion of party and elected members administration expense and some policy development funding for other eligible parties. The EFA has no employees, nor does it own or control any noncurrent assets. There are no known contingent assets or liabilities as at 30 June 2011.

# Statement by Members of the Election Funding Authority



#### Statement by Members of the Election Funding Authority

Pursuant to Section 41C(1B) of the Public Finance and Audit Act 1983, and in accordance with a resolution of the members of the Election Funding Authority of NSW, we declare that in our opinion:

- (a) The accompanying financial report exhibits a true and fair view of the financial position of the Election Funding Authority of NSW as at 30 June 2011 and transactions for the year then ended;
- (b) The report has been prepared in accordance with the provisions of the *Public Finance* and Audit Act 1983, and Public Finance and Audit Regulation 2010 and the Treasurer's Directions; and
- (c) There are no circumstances which would render any particulars included in the financial report to be misleading or inaccurate.

Colin Barry Chairperson Kirk S McKenzie Member

Edward P Pickering Member

12 October 2011

# Independent Auditor's Report



GPO BOX 12 Sydney NSW 2001

#### INDEPENDENT AUDITOR'S REPORT

#### Election Funding Authority of New South Wales

To Members of the New South Wales Parliament

I have audited the accompanying financial statements of the Election Funding Authority of New South Wales (the Authority), which comprises the statement of financial position as at 30 June 2011, the statement of comprehensive income, statement of changes in equity and statement of cash flows for the year then ended, notes comprising a summary of significant accounting policies and other explanatory information.

#### Opinion

In my opinion, the financial statements:

- give a true and fair view of the financial position of the Authority as at 30 June 2011, and of its financial performance for the year then ended in accordance with Australian Accounting
- are in accordance with section 41B of the Public Finance and Audit Act 1983 (the PF&A Act) and the Public Finance and Audit Regulation 2010.

My opinion should be read in conjunction with the rest of this report.

#### The Member's Responsibility for the Financial Statements

The members of the Authority are responsible for the preparation and fair presentation of the financial statements in accordance with Australian Accounting Standards and the PF&A Act, and for such internal control as the members determine is necessary to enable the preparation of the financial statements that are free from material misstatement, whether due to fraud or error.

#### Auditor's Responsibility

My responsibility is to express an opinion on the financial statements based on my audit. I conducted my audit in accordance with Australian Auditing Standards. Those standards require that I comply with relevant ethical requirements relating to audit engagements and plan and perform the audit to obtain reasonable assurance about whether the financial statements are free from material misstatement.

An audit involves performing procedures to obtain audit evidence about the amounts and disclosures in the financial statements. The procedures selected depend on the auditor's judgement, including the assessment of the risks of material misstatement of the financial statements, whether due to fraud or error. In making those risk assessments, the auditor considers internal controls relevant to the entity's preparation and fair presentation of the financial statements in order to design audit procedures that are appropriate in the circumstances, but not for the purpose of expressing an opinion on the effectiveness of the entity's internal controls. An audit also includes evaluating the appropriateness of accounting policies used and the reasonableness of accounting estimates made by the members, as well as evaluating the overall presentation of the financial statements.

I believe that the audit evidence I have obtained is sufficient and appropriate to provide a basis for my audit opinion.

# Independent Auditor's Report

My opinion does not provide assurance:

- about the future viability of the Authority
- that it has carried out its activities effectively, efficiently and economically
- about the effectiveness of its internal control
- about the security and controls over the electronic publication of the audited financial statements on any website where they may be presented
- about any other information which may have been hyperlinked to/from the financial

#### Independence

In conducting my audit, I have complied with the independence requirements of the Australian Auditing Standards and other relevant ethical pronouncements. The PF&A Act further promotes independence by:

- providing that only Parliament, and not the executive government, can remove an Auditor-General
- mandating the Auditor-General as auditor of public sector agencies but precluding the provision of non-audit services, thus ensuring the Auditor-General and the Audit Office of New South Wales are not compromised in their role by the possibility of losing clients or income.

Peter Achterstraat Auditor-General

20 October 2011 SYDNEY

#### Start of audited financial statements

# Election Funding Authority of New South Wales Statement of comprehensive income for the year ended 30 June 2011

|   | Notes | Actual<br>2011 | Actual<br>2010 |
|---|-------|----------------|----------------|
|   |       | \$             | \$             |
| Revenue   |       |                |                |
| Consolidated Fund:  |       |                |                |
| Payments to candidates, groups and parties                  |       | 90,386         | 838,750        |
| Political Education Fund                                    |       | -              | 1,806,966      |
| Administration Fund   |       | 1,963,348      | _              |
| Total Revenue   |       | 2,053,734      | 2,645,716      |
|   |       |                |                |
| Expenses  |       |                |                |
| General Election payments                                   | 2(a)  | 90,386         | 838,750        |
| Payments to political parties from Political Education Fund | 2(b)  | -              | 1,806,966      |
| Administration Fund   | 2(c)  | 1,963,348      | _              |
| Total Expenses  |       | 2,053,734      | 2,645,716      |
|   |       |                |                |
| Surplus / (Deficit) for the Year                            |       | -              | _              |
|   |       |                |                |
| Other Comprehensive Income                                  |       |                | _              |
|   |       |                |                |
| Total Comprehensive Income for the Year                     |       | -              | -              |

# Election Funding Authority of New South Wales Statement of changes in equity for the year ended 30 June 2011

|   | Notes | Accumulated<br>Funds<br>\$000 | Total<br>\$000 |
|---|-------|-------------------------------|----------------|
| Balance at 1 July 2010                  |       | -                             | -              |
| Surplus for the Year                    |       | -                             | -              |
| Total other comprehensive income        |       | -                             | _              |
| Total comprehensive income for the year |       | -                             | _              |
|   |       |                               |                |
| Balance at 30 June 2011                 |       | -                             | -              |
|   |       |                               |                |
| Balance at 1 July 2009                  |       | -                             | -              |
| Surplus for the Year                    |       | -                             | -              |
| Total other comprehensive income        |       | -                             | _              |
| Total comprehensive income for the year |       | -                             | _              |
|   |       |                               |                |
| Balance at 30 June 2010                 |       | -                             | -              |

# Election Funding Authority of New South Wales Statement of financial position as at 30 June 2011

|                           | Notes | Actual 2011<br>\$000 | Actual 2010<br>\$000 |
|---------------------------|-------|----------------------|----------------------|
| Current Assets            |       |                      |                      |
| Total Current Assets      |       | -                    | -                    |
| Total Assets              |       | -                    | -                    |
| Current Liabilities       |       |                      |                      |
| Total Current Liabilities |       | -                    | -                    |
| Total Liabilities         |       | -                    | _                    |
| Net Assets                |       | -                    | _                    |
| Equity                    |       |                      |                      |
| Total Equity              |       | -                    | -                    |

# Election Funding Authority of New South Wales Statement of cash flows for the year ended 30 June 2011

|   | Notes | Actual 2011<br>\$ | Actual 2010<br>\$ |
|---|-------|-------------------|-------------------|
| Cash Flows from Operating Activities                    |       | ¥                 | <b>Y</b>          |
|   |       |                   |                   |
| Payments  |       |                   |                   |
| Payments to candidates, groups and parties              |       | (90,386)          | (838,750)         |
| Political Education Fund                                |       | -                 | (1,806,966)       |
| Administration Fund                                     |       | (1,963,348)       | _                 |
|   |       |                   |                   |
| Cash Flows from Government                              |       |                   |                   |
| Consolidated Fund receipts via NSW Electoral Commission |       | 2,053,734         | 2,645,716         |
|   |       |                   |                   |
| Cash Flows from Operating Activities                    | 5     | _                 | _                 |
|   |       |                   |                   |
|   |       |                   |                   |
| Net Change in cash from Operating Activities            |       | _                 | _                 |
|   |       |                   |                   |
| Opening cash and cash equivalents                       |       | _                 | _                 |
|   |       |                   |                   |
| Closing cash and cash equivalents                       |       |                   |                   |

Notes to the financial statements for the year ended 30 June 2011

#### 1. Summary of Significant Accounting **Policies**

#### (a) Reporting Entity

The Election Funding Authority of New South Wales (EFA) is a New South Wales (NSW) Statutory authority. The EFA is a not-for-profit entity (as profit is not its principal objective) and it has no cash generating units. The reporting entity is consolidated as part of the NSW Total State Sector Accounts.

Major reforms to funding and disclosure legislation have commenced on 1 January 2011 and have impact on political donations, campaign expenditure and public funding for NSW State elections. In particular, the reforms impose caps on political donations and electoral communication expenditure and provide for a restructure in public funding for NSW State election campaigns.

The Election Funding and Disclosures Act 1981 is renamed the Election Funding, Expenditure and Disclosures Act 1981.

The amendments establish the Election Campaigns Fund, the Administration Fund and the Policy Development Fund to replace

- Central Fund (payments from the Central Fund) were to eligible candidates, groups and parties at a general election contesting election to the Legislative Council of New South Wales),
- Constituency Fund (payments from the Constituency Fund were to eligible candidates and parties at a general election contesting election to the Legislative Assembly of New South Wales. Payments from the by-election Constituency Fund are to eligible candidates and parties at a by-election contesting election

to the Legislative Assembly of New South Wales)

 Political Education Fund (in order to be eliaible to receive annual payments from the fund a registered political party must have met the following criteria: the party must have endorsed candidates for the Legislative Assembly at a State General election, and the party must have been entitled to receive public funding in respect of the State General election. Political education purposes can include but are not limited to the posting of written materials and information).

#### The Election Campaigns Fund

Candidates and registered parties endorsing candidates for LA or LC elections may be eligible for payments from the Election Campaigns Fund.

The amount to be distributed from the Election Campaigns Fund is a reimbursement to a party or a candidate eligible for payment in respect of a State election of the amount of the actual electoral communication expenditure incurred, on a sliding scale and subject to the applicable cap.

#### **Administration Fund**

Parties with elected members are eligible for annual payments, on a calendar year basis, from the Administration Fund for administrative or operating expenses of the party during the year. Independent members of Parliament are also eligible for annual payments from the Fund.

#### **Policy Development Fund**

Parties that are not eligible for payment from the Administration Fund may be eligible for annual payments, on a calendar year basis, from the

Notes to the financial statements for the year ended 30 June 2011

Policy Development Fund of the amount of actual policy development expenditure incurred by or on behalf of the party during the year.

This financial report for the year ended 30 June 2011 has been authorised for issue by the Chairperson on 12 October 2011.

#### (b) Basis of Preparation

Except when an Australian Accounting Standard permits or requires otherwise, comparative information is disclosed in respect of the previous period for all amounts reported in the financial statements.

The EFA's financial statements is a general purpose financial statements which has been prepared on in accordance with:

- applicable Australian Accounting Standards (which include Australian Accounting Interpretations); and
- the requirements of the Public Finance and Audit Act 1983 and Regulation.

Judgements, key assumptions and estimations management has made are disclosed in the relevant notes to the financial statements.

All amounts are rounded to the nearest dollar and are expressed in Australian currency.

#### (c) Statement of Compliance

The financial statements and notes comply with Australian Accounting Standards, which include Australian Accounting Interpretations.

#### (d) Revenue Recognition

Revenue is measured at the fair value of the consideration or contribution received or receivable. Additional comments regarding the accounting policies for the recognition of revenue are discussed below

# (i) Parliamentary appropriations and contributions

Consolidated fund appropriations under the *Election Funding and Disclosures Act* 1981 which is renamed to the *Election Funding, Expenditure* and *Disclosures Act* 1981 (from 1 January 2011) are received by way of transfer payment from the NSW Electoral Commission. Transfer payments are recognised as revenue upon receipt of cash.

#### (e) Expense Recognition

The EFA maintains the Funds and approves the making of payments from the Funds for valid claims made by candidates, groups and political parties. An expense is not recognised until:

- an entitlement exists under legislation
- the candidate, party or group has supplied sufficient documentation supporting the claim and this documentation. This documentation includes invoices incurred for electoral expenditure to substantiate the level of claim.
- the EFA has validated the invoices to determine if they meet the legislative requirement for payment.

Whilst a maximum entitlement exists under legislation, the actual payment depends on the value of invoices submitted by candidates, parties or groups.

A corresponding revenue item is recognised as the cost of claims is recovered from the NSW Electoral Commission.

Notes to the financial statements for the year ended 30 June 2011

#### (f) Assets Recognition

The Authority has no employees, nor does it own or control any non-current assets.

#### (g) Comparative Information

Except when an Australian Accounting Standard permits or requires otherwise, comparative information is disclosed in respect of the previous period for all amounts reported in the financial statements.

#### (h) New Australian Accounting Standards issued but not effective

The following new Accounting Standards have not been applied and are not yet effective as mandated by the Treasurer. The possible impact of the Standards in the period of initial application is unlikely to be material.

| Accounting standard   | Issue date         | Effective date – first day<br>of financial reporting<br>period impacted |
|---|--------------------|---|
| AASB 9 Financial Instruments  | Dec 2010           | 1 July 2013   |
| AASB124 Related Party Disclosures   | Dec 2009/July 2011 | 1 July 2011 /1 July 2013  |
| IFRS 10 Consolidated financial statements   | May 2011           | 1 July 2013   |
| IFRS 11 Joint arrangements  | May 2011           | 1 July 2013   |
| IFRS 12 Disclosure of interests in other entities                                   | May 2011           | 1 July 2013   |
| IAS 27 Separate financial statements  | May 2011           | 1 July 2013   |
| IAS 28 Investments in Associates and Joint Ventures                                 | May 2011           | 1 July 2013   |
| IFRS 13 Fair value measurement  | May 2011           | 1 July 2013   |
| AASB 1049 Whole of Government and General<br>Government Sector, Financial Reporting | May 2011           | 1 July 2012   |
| AASB 1054 Australian additional disclosures   | May 2011           | 1 July 2011   |
| IAS 1 Presentation of Financial Statements  | June 2011          | 1 July 2013   |
| IAS 19 Employee Benefits  | June 2011          | 1 July 2013   |

Adoption of New and Revised Accounting Standards/Interpretation AASB 9 and AASB 2009-11 regarding financial instruments

# Election Funding Authority of New South Wales Notes to the financial statements for the year ended 30 June 2011

#### 2. Expense

#### (a) General Election Payments

|                                 | 2011   | 2010    |
|---------------------------------|--------|---------|
|                                 | \$     | \$      |
| Central Fund:                   |        |         |
| Payments to Political Parties   | -      | 838,750 |
| Constituency Fund:              |        |         |
| Payments to Candidates          | 90,386 | -       |
| Total General Election Payments | 90,386 | 838,750 |

|   | 2011   | 2010 |
|---|--------|------|
|   | \$     | \$   |
| Payments from Constituency Fund                     |        |      |
| Australian Labor Party (NSW Branch)                 | 27,086 | _    |
| Christian Democratic Party (Fred Nile Group)        | 4,856  | _    |
| Liberal Party of Australia New South Wales Division | 51,182 | _    |
| The Greens  | 7,262  | _    |
| Total Payments from Constituency Fund               | 90,386 | _    |

|   | 2011 | 2010    |
|---|------|---------|
|   | \$   | \$      |
| Payments from Central Fund                          |      |         |
| Liberal Party of Australia New South Wales Division | -    | 599,221 |
| The Greens  | -    | 239,529 |
| Total Payments from Central Fund                    | -    | 838,750 |

#### (b) Payments from Political Education Fund

|   | 2011 | 2010            |
|---|------|-----------------|
|   | \$   | \$              |
| Australian Labor Party (NSW Branch)                 | -    | <i>7</i> 61,613 |
| Christian Democratic Party (Fred Nile Group)        | -    | 49,804          |
| Liberal Party of Australia New South Wales Division | _    | 583,693         |
| National Party of Australia – NSW                   | -    | 217,813         |
| The Greens  | -    | 194,043         |
| Total Payments from Political Education Fund        | -    | 1,806,966       |

Notes to the financial statements for the year ended 30 June 2011

#### (c) Administration Fund

|  | 2011      | 2010 |
|--|-----------|------|
|  | \$        | \$   |
| Australian Labor Party (NSW Branch)                          | 1,238,386 | _    |
| National Party of Australia – NSW                            | 724,961   | _    |
|  |           |      |
| Total Payments to Political Parties from Administrating Fund | 1,963,348 | _    |

All transactions are conducted through the NSW Electoral Commission's accounting framework. Within this framework, employee related expenses of \$1,291,655 (\$888,983 in 2010) and other operating expenses of \$1,384,269 (\$237,272 in 2010) are recognised as attributed to the EFA. An appropriation of \$1,333,000 was received in relation to the major reforms to funding and disclosure legislation effective as of 1 January 2011.

#### 3. Contingent Assets and Liabilities

There are no known contingent assets or liabilities at balance date (Nil at 30 June 2010).

#### 4. Commitments

The Authority has no contractual commitments or any operating or finance leases (Nil at 30 June 2010).

#### 5. Reconciliation of net cash provided by operating activities to operating surplus

|                                    | 2011 | 2010 |
|------------------------------------|------|------|
|                                    | \$   | \$   |
| Operating surplus/(deficit)        | -    | _    |
| Net Cash From Operating Activities | -    | _    |

#### 6. After Balance Date Events

There are no events subsequent to balance date which affect the financial statements.

#### End of audited financial statements

# **5** References

Appendix 1 62 Abreviations and Acronyms 70 Compliance to Annual Reporting Requirements

Glossary of Terms

Index of Tables

71

73

77

Legislative Assembly candidates eligible to receive a payment from the Election Campaigns Fund with respect to the 2011 State election:

| Candidate  | Candidate     |                | 760  | Expenditure |          | \$Max                  |
|------------|---------------|----------------|--|-------------|----------|------------------------|
| Surname    | Given<br>Name | Electorate     | Party Affiliation Name                       | cap         | % FPV    | Funding<br>Entitlement |
| Aplin      | Gregory       | Albury         | Liberal Party of Australia NSW Division      | \$100,000   | 61.109%  | \$30,000.00            |
| Cameron    | Darren        | Albury         | Australian Labor Party (NSW Branch)          | \$100,000   | 15.247%  | \$30,000.00            |
| Hesse      | Colin         | Albury         | The Greens                                   | \$100,000   | 5.081%   | \$30,000.00            |
| Wareham    | Paul          | Albury         |  | \$150,000   | 14.574%  | \$67,500.00            |
| Attie      | Nader         | Auburn         | Liberal Party of Australia NSW Division      | \$100,000   | 32.159%  | \$30,000.00            |
| Kiddle     | Michael       | Auburn         | The Greens                                   | \$100,000   | 6.743%   | \$30,000.00            |
| Mehajer    | Salim         | Auburn         |  | \$150,000   | 6.732%   | \$67,500.00            |
| Perry      | Barbara       | Auburn         | Australian Labor Party (NSW Branch)          | \$100,000   | 46.282%  | \$30,000.00            |
| Walker     | Raema         | Auburn         | Christian Democratic Party (Fred Nile Group) | \$100,000   | 5.276%   | \$30,000.00            |
| Kolbe      | Karin         | Ballina        |  | \$150,000   | 5.438%   | \$67,500.00            |
| Page       | Donald        | Ballina        | National Party of Australia - NSW            | \$100,000   | 56.968%  | \$30,000.00            |
| Richardson | Simon         | Ballina        | The Greens                                   | \$100,000   | 21.691%  | \$30,000.00            |
| Warnes     | Toby          | Ballina        | Australian Labor Party (NSW Branch)          | \$100,000   | 11.920%  | \$30,000.00            |
| Falk       | James         | Balmain        | Liberal Party of Australia NSW Division      | \$100,000   | 32.561%  | \$30,000.00            |
| Firth      | Verity        | Balmain        | Australian Labor Party (NSW Branch)          | \$100,000   | 30.161%  | \$30,000.00            |
| Parker     | Jamie         | Balmain        | The Greens                                   | \$100,000   | 30.718%  | \$30,000.00            |
| Abdulla    | Zarif         | Bankstown      | Christian Democratic Party (Fred Nile Group) | \$100,000   | 4.265%   | \$30,000.00            |
| Chahine    | Bill          | Bankstown      | Liberal Party of Australia NSW Division      | \$100,000   | 29.864%  | \$30,000.00            |
| Kay        | Rebecca       | Bankstown      |  | \$150,000   | 6.494%   | \$67,500.00            |
| Mihailuk   | Tania         | Bankstown      | Australian Labor Party (NSW Branch)          | \$100,000   | 46.333%  | \$30,000.00            |
| Taouk      | Edmond        | Bankstown      |  | \$150,000   | 7.084%   | \$67,500.00            |
| George     | lan           | Barwon         | The Greens                                   | \$100,000   | 4.812%   | \$30,000.00            |
| Humphries  | Kevin         | Barwon         | National Party of Australia - NSW            | \$100,000   | 79.139%  | \$30,000.00            |
| Massarani  | Patrick       | Barwon         | Australian Labor Party (NSW Branch)          | \$100,000   | 16.048%  | \$30,000.00            |
| Toole      | Paul          | Bathurst       | National Party of Australia - NSW            | \$100,000   | 67.165%  | \$30,000.0             |
| Trounson   | Richard       | Bathurst       |  | \$150,000   | 5.665%   | \$67,500.0             |
| Turner     | Dale          | Bathurst       | Country Labor Party                          | \$100,000   | 20.965%  | \$30,000.00            |
| Westerhuis | Diane         | Bathurst       | The Greens                                   | \$100,000   | 6.204%   | \$30,000.00            |
| Elliott    | David         | Baulkham Hills | Liberal Party of Australia NSW Division      | \$100,000   | 65.990%  | \$30,000.00            |
| Hay        | Anthony       | Baulkham Hills | Australian Labor Party (NSW Branch)          | \$100,000   | 17.747%  | \$30,000.00            |
| Hollins    | Michael       | Baulkham Hills | The Greens                                   | \$100,000   | 11.410%  | \$30,000.00            |
| Thorpe     | Kaia          | Baulkham Hills | Christian Democratic Party (Fred Nile Group) | \$100,000   | 4.853%   | \$30,000.00            |
| Atkinson   | Leanne        | Bega           | Australian Labor Party (NSW Branch)          | \$100,000   | 22.014%  | \$30,000.00            |
| Constance  | Andrew        | Bega           | Liberal Party of Australia NSW Division      | \$100,000   | 58.985%  | \$30,000.0             |
| McKay      | Ivan          | Bega           |  | \$150,000   | 5.286%   | \$67,500.00            |
| Swift      | Harriett      | Bega           | The Greens                                   | \$100,000   | 12.099%  | \$30,000.00            |
| Gesling    | Bernard       | Blacktown      | Christian Democratic Party (Fred Nile Group) | \$100,000   | 5.988%   | \$30,000.00            |
| Robertson  | John          | Blacktown      | Australian Labor Party (NSW Branch)          | \$100,000   | 44.061%  | \$30,000.00            |
| Siljeg     | Karlo         | Blacktown      | Liberal Party of Australia NSW Division      | \$100,000   | 36.410%  | \$30,000.00            |
| Taylor     | Paul          | Blacktown      | The Greens                                   | \$100,000   | 5.611%   | \$30,000.00            |
| Cox        | Mervyn        | Blue Mountains | Christian Democratic Party (Fred Nile Group) | \$100,000   | 4.071%   | \$30,000.00            |
| Doyle      | Trisha        | Blue Mountains | Australian Labor Party (NSW Branch)          | \$100,000   | 22.671%  | \$30,000.00            |
| Mays       | Janet         | Blue Mountains | ,,,,,,,,,,,,,,,,,,,,,,,,,,,,,,,,,,,,,,,      | \$150,000   | 17.256%  | \$67,500.00            |
| <i>I</i> - |               |                |  |             | ONTINUES |                        |

| Candidate    | Candidate<br>Given | Electoral      | Party Affiliation Name                       | Expenditure | %FPV    | \$Max<br>Funding |
|--------------|--------------------|----------------|--|-------------|---------|------------------|
| Surname      | Name               | District       | Turiy Aililialion Name                       |             | /01 T V | Entitlement      |
| O'Grady      | Kerrin             | Blue Mountains | The Greens                                   | \$100,000   | 16.908% | \$30,000.00      |
| Sage         | Roza               | Blue Mountains | Liberal Party of Australia NSW Division      | \$100,000   | 39.095% | \$30,000.00      |
| Fyfe         | lain               | Burrinjuck     | The Greens                                   | \$100,000   | 7.973%  | \$30,000.00      |
| Hodgkinson   | Katrina            | Burrinjuck     | National Party of Australia - NSW            | \$100,000   | 74.371% | \$30,000.00      |
| Zivadinovic  | Milunka            | Burrinjuck     | Australian Labor Party (NSW Branch)          | \$100,000   | 14.841% | \$30,000.00      |
| Griffiths    | Daniel             | Cabramatta     | The Greens                                   | \$100,000   | 7.562%  | \$30,000.00      |
| Lalich       | Nickola            | Cabramatta     | Australian Labor Party (NSW Branch)          | \$100,000   | 46.741% | \$30,000.00      |
| Le           | Dai                | Cabramatta     | Liberal Party of Australia NSW Division      | \$100,000   | 42.421% | \$30,000.00      |
| Corrigan     | Geoffrey           | Camden         | Australian Labor Party (NSW Branch)          | \$100,000   | 26.309% | \$30,000.00      |
| Patterson    | Christopher        | Camden         | Liberal Party of Australia NSW Division      | \$100,000   | 60.473% | \$30,000.00      |
| Sajn         | Danica             | Camden         | The Greens                                   | \$100,000   | 5.968%  | \$30,000.00      |
| Zappia       | Domenic            | Camden         | Family First NSW Inc                         | \$100,000   | 4.243%  | \$30,000.00      |
| Bleasdale    | Nicholas           | Campbelltown   | Australian Labor Party (NSW Branch)          | \$100,000   | 38.640% | \$30,000.00      |
| Doyle        | Bryan              | Campbelltown   | Liberal Party of Australia NSW Division      | \$100,000   | 44.910% | \$30,000.00      |
| Kingsley     | Chimezie           | Campbelltown   |  | \$150,000   | 4.985%  | \$67,500.00      |
| Waldron Hahn | Victoria           | Campbelltown   | The Greens                                   | \$100,000   | 6.623%  | \$30,000.00      |
| Wright       | David              | Campbelltown   | Christian Democratic Party (Fred Nile Group) | \$100,000   | 4.842%  | \$30,000.00      |
| Burney       | Linda              | Canterbury     | Australian Labor Party (NSW Branch)          | \$100,000   | 47.258% | \$30,000.00      |
| Nam          | Ken                | Canterbury     | Liberal Party of Australia NSW Division      | \$100,000   | 35.559% | \$30,000.00      |
| Rerceretnam  | Marc               | Canterbury     | The Greens                                   | \$100,000   | 13.650% | \$30,000.00      |
| Perrottet    | Dominic            | Castle Hill    | Liberal Party of Australia NSW Division      | \$100,000   | 68.679% | \$30,000.00      |
| Tracey       | Ryan               | Castle Hill    | Australian Labor Party (NSW Branch)          | \$100,000   | 14.152% | \$30,000.00      |
| Wallbank     | Alexander          | Castle Hill    | The Greens                                   | \$100,000   | 7.863%  | \$30,000.00      |
| Barr         | Clayton            | Cessnock       | Country Labor Party                          | \$100,000   | 34.484% | \$30,000.00      |
| Davey        | Alison             | Cessnock       | National Party of Australia - NSW            | \$100,000   | 24.664% | \$30,000.00      |
| McCudden     | Allan              | Cessnock       | ,  | \$150,000   | 4.981%  | \$67,500.00      |
| Ryan         | James              | Cessnock       | The Greens                                   | \$100,000   | 8.534%  | \$30,000.00      |
| Stapleford   | Allan              | Cessnock       |  | \$150,000   | 5.009%  | \$67,500.00      |
| Troy         | Dale               | Cessnock       |  | \$150,000   | 18.843% | \$67,500.00      |
| Cornwell     | Andrew             | Charlestown    | Liberal Party of Australia NSW Division      | \$100,000   | 43.821% | \$30,000.00      |
| Johnston     | Barry              | Charlestown    | ,  | \$150,000   | 7.387%  | \$67,500.00      |
| Morris       | Matthew            | Charlestown    | Australian Labor Party (NSW Branch)          | \$100,000   | 28.908% | \$30,000.00      |
| Morrow       | Paula              | Charlestown    | The Greens                                   | \$100,000   | 8.431%  | \$30,000.00      |
| Oaten        | Craig              | Charlestown    | The Fishing Party                            | \$100,000   | 4.291%  | \$30,000.00      |
| Cansdell     | Stephen            | Clarence       | National Party of Australia - NSW            | \$100,000   | 62.761% | \$30,000.00      |
| Cavanaugh    | Janet              | Clarence       | The Greens                                   | \$100,000   | 6.878%  | \$30,000.00      |
| Clague       | Colin              | Clarence       | Australian Labor Party (NSW Branch)          | \$100,000   | 10.235% | \$30,000.00      |
| Williamson   | Richard            | Clarence       | ,,,,,,,,,,,,,,,,,,,,,,,,,,,,,,,,,,,,,,,      | \$150,000   | 17.023% | \$67,500.00      |
| Degens       | Rodney             | Coffs Harbour  | The Greens                                   | \$100,000   | 10.529% | \$30,000.00      |
| Fraser       | Andrew             | Coffs Harbour  | National Party of Australia - NSW            | \$100,000   | 66.064% | \$30,000.00      |
| Quinn        | David              | Coffs Harbour  | Australian Labor Party (NSW Branch)          | \$100,000   | 14.171% | \$30,000.00      |
| Templeton    | Paul               | Coffs Harbour  | ,,,,,,,,,,,,,,,,,,,,,,,,,,,,,,,,,,,,,,,      | \$150,000   | 5.709%  | \$67,500.00      |
| Doran        | Susan              | Coogee         | The Greens                                   | \$100,000   | 22.023% | \$30,000.00      |
| Notley-Smith | Bruce              | Coogee         | Liberal Party of Australia NSW Division      | \$100,000   | 47.136% | \$30,000.00      |
| Pearce       | Paul               | Coogee         | Australian Labor Party (NSW Branch)          | \$100,000   | 25.237% | \$30,000.00      |
|              |                    |                | , , , , , , , , , , , , , , , , , , ,        |             |         | VEXT PAGE ▶      |

| Candidate | Candidate<br>Given | Electoral  | Party Affiliation Name   | Expenditure | %FPV    | \$Max<br>Funding                      |
|-----------|--------------------|------------|--|-------------|---------|---------------------------------------|
| Surname   | Name               | District   | rany / minianen / ranic  | Сар         |         | Entitlement                           |
| Jones     | Stefanie           | Cronulla   | Australian Labor Party (NSW Branch)  | \$100,000   | 19.155% | \$30,000.0                            |
| Peacock   | Joshua             | Cronulla   | The Greens   | \$100,000   | 8.148%  | \$30,000.0                            |
| Speakman  | Mark               | Cronulla   | Liberal Party of Australia NSW Division                                      | \$100,000   | 66.067% | \$30,000.0                            |
| Davis     | John               | Davidson   | The Greens   | \$100,000   | 12.489% | \$30,000.0                            |
| Gilliland | Mathew             | Davidson   | Australian Labor Party (NSW Branch)  | \$100,000   | 8.127%  | \$30,000.0                            |
| O'Dea     | Jonathan           | Davidson   | Liberal Party of Australia NSW Division                                      | \$100,000   | 74.219% | \$30,000.0                            |
| Butler    | Adam               | Drummoyne  | The Greens   | \$100,000   | 9.814%  | \$30,000.0                            |
| Elliott   | Alexander          | Drummoyne  |  | \$150,000   | 6.753%  | \$67,500.0                            |
| Sidoti    | Anthony            | Drummoyne  | Liberal Party of Australia NSW Division                                      | \$100,000   | 56.024% | \$30,000.0                            |
| Tsirekas  | Angelo             | Drummoyne  | Australian Labor Party (NSW Branch)  | \$100,000   | 25.197% | \$30,000.0                            |
| Brooks    | Andrew             | Dubbo      | Australian Labor Party (NSW Branch)  | \$100,000   | 6.382%  | \$30,000.0                            |
| Fardell   | Dawn               | Dubbo      |  | \$150,000   | 31.168% | \$67,500.0                            |
| Grant     | Troy               | Dubbo      | National Party of Australia - NSW  | \$100,000   | 59.982% | \$30,000.0                            |
| Ashton    | Alan               | East Hills | Australian Labor Party (NSW Branch)  | \$100,000   | 40.841% | \$30,000.0                            |
| Batch     | Anthony            | East Hills | ,,,,,,,,,,,,,,,,,,,,,,,,,,,,,,,,,,,,,,,                                      | \$150,000   | 4.378%  | \$67,500.0                            |
| Brookes   | Glenn              | East Hills | Liberal Party of Australia NSW Division                                      | \$100,000   | 41.775% | \$30,000.0                            |
| Falanga   | Mark               | East Hills | Christian Democratic Party (Fred Nile Group)                                 | \$100,000   | 4.126%  | \$30,000.0                            |
| Roberts   | Susan              | East Hills | The Greens   | \$100,000   | 4.905%  | \$30,000.0                            |
| Heyde     | Emma               | Epping     | The Greens   | \$100,000   | 14.917% | \$30,000.0                            |
| Smith     | Amy                | Epping     | Australian Labor Party (NSW Branch)  | \$100,000   | 15.922% | \$30,000.0                            |
| Smith     | Gregory            | Epping     | Liberal Party of Australia NSW Division                                      | \$100,000   | 61.405% | \$30,000.0                            |
| Nasr      | Elen               | Fairfield  | Christian Democratic Party (Fred Nile Group)                                 | \$100,000   | 5.311%  | \$30,000.0                            |
| Nielsen   | Ann                | Fairfield  | The Greens   | \$100,000   | 6.582%  | \$30,000.0                            |
| Saliba    | Charbel            | Fairfield  | Liberal Party of Australia NSW Division                                      | \$100,000   | 37.934% | \$30,000.0                            |
| Zangari   | Gaetano            | Fairfield  | Australian Labor Party (NSW Branch)  | \$100,000   | 40.670% | \$30,000.0                            |
| Cassar    | Jacob              | Gosford    | Australian Labor Farry (14344 Branch)  | \$150,000   | 4.930%  | \$67,500.0                            |
| Freewater | Peter              | Gosford    | The Greens   | \$100,000   | 11.934% | \$30,000.0                            |
| Holstein  |                    | Gosford    |  |             |         | · · · · · · · · · · · · · · · · · · · |
| Smith     | Christopher        | Gosford    | Liberal Party of Australia NSW Division  Australian Labor Party (NSW Branch) | \$100,000   | 50.187% | \$30,000.0                            |
|           | Katie              |            |  | \$100,000   | 27.608% | \$30,000.0                            |
| Byrne     | Maree              | Goulburn   | The Greens   | \$100,000   | 9.568%  | \$30,000.0                            |
| Goward    | Prudence           | Goulburn   | Liberal Party of Australia NSW Division                                      | \$100,000   | 61.333% | \$30,000.0                            |
| Parker    | Robert             | Goulburn   | A  | \$150,000   | 10.936% | \$67,500.0                            |
| Validakis | Crystal            | Goulburn   | Australian Labor Party (NSW Branch)  | \$100,000   | 14.745% | \$30,000.0                            |
| Borger    | David              | Granville  | Australian Labor Party (NSW Branch)  | \$100,000   | 37.951% | \$30,000.0                            |
| Garrard   | Paul               | Granville  | III I D . CA . II NOMED  | \$150,000   | 10.019% | \$67,500.0                            |
| lssa      | Antoine            | Granville  | Liberal Party of Australia NSW Division                                      | \$100,000   | 41.322% | \$30,000.0                            |
| Kennedy   | Richard            | Granville  | The Greens   | \$100,000   | 5.190%  | \$30,000.0                            |
| Sharah    | Alexander          | Granville  | Christian Democratic Party (Fred Nile Group)                                 | \$100,000   | 5.518%  | \$30,000.0                            |
| Wicks     | Peter              | Hawkesbury | Australian Labor Party (NSW Branch)  | \$100,000   | 11.107% | \$30,000.0                            |
| Williams  | Leigh              | Hawkesbury | The Greens   | \$100,000   | 9.905%  | \$30,000.0                            |
| Williams  | Raymond            | Hawkesbury | Liberal Party of Australia NSW Division                                      | \$100,000   | 75.354% | \$30,000.0                            |
| Evans     | Lee                | Heathcote  | Liberal Party of Australia NSW Division                                      | \$100,000   | 46.968% | \$30,000.0                            |
| McLeay    | Paul               | Heathcote  | Australian Labor Party (NSW Branch)  | \$100,000   | 22.858% | \$30,000.0                            |
| Petty     | Gregory            | Heathcote  |  | \$150,000   | 7.876%  | \$67,500.0                            |
| Smith     | Philip             | Heathcote  | The Greens   | \$100,000   | 15.819% | \$30,000.0                            |

| Candidate         | Candidate<br>Given | Electoral      | Party Affiliation Name                       | Expenditure | %FPV    | \$Max<br>Funding |
|-------------------|--------------------|----------------|--|-------------|---------|------------------|
| Surname           | Name               | District       |  | Сар         |         | Entitlement      |
| Faruqi            | Mehreen            | Heffron        | The Greens                                   | \$100,000   | 18.968% | \$30,000.00      |
| Forster           | John               | Heffron        |  | \$150,000   | 4.075%  | \$67,500.00      |
| Keneally          | Kristina           | Heffron        | Australian Labor Party (NSW Branch)          | \$100,000   | 41.231% | \$30,000.00      |
| Pandeleos         | Patrice            | Heffron        | Liberal Party of Australia NSW Division      | \$100,000   | 33.269% | \$30,000.00      |
| Berman            | Nicolas            | Hornsby        |  | \$150,000   | 22.075% | \$67,500.00      |
| Car               | Nicholas           | Hornsby        | Australian Labor Party (NSW Branch)          | \$100,000   | 10.268% | \$30,000.00      |
| Kean              | Matthew            | Hornsby        | Liberal Party of Australia NSW Division      | \$100,000   | 49.407% | \$30,000.00      |
| Wright-Turner     | Toni               | Hornsby        | The Greens                                   | \$100,000   | 11.107% | \$30,000.00      |
| Dorahy            | John               | Keira          | Liberal Party of Australia NSW Division      | \$100,000   | 35.591% | \$30,000.00      |
| Jaeger            | Raymond            | Keira          |  | \$150,000   | 8.374%  | \$67,500.00      |
| Park              | Ryan               | Keira          | Australian Labor Party (NSW Branch)          | \$100,000   | 39.066% | \$30,000.00      |
| Takacs            | George             | Keira          | The Greens                                   | \$100,000   | 12.248% | \$30,000.00      |
| Brown             | Matthew            | Kiama          | Australian Labor Party (NSW Branch)          | \$100,000   | 28.572% | \$30,000.00      |
| McCarthy          | Sandra             | Kiama          |  | \$150,000   | 12.845% | \$67,500.00      |
| Van Der Wijngaart | Bernardus          | Kiama          | The Greens                                   | \$100,000   | 8.820%  | \$30,000.00      |
| Ward              | Gareth             | Kiama          | Liberal Party of Australia NSW Division      | \$100,000   | 42.535% | \$30,000.00      |
| Abdel Massih      | Joseph             | Kogarah        | Christian Democratic Party (Fred Nile Group) | \$100,000   | 5.635%  | \$30,000.00      |
| Burton            | Cherie             | Kogarah        | Australian Labor Party (NSW Branch)          | \$100,000   | 44.211% | \$30,000.00      |
| Francis           | Simone             | Kogarah        | The Greens                                   | \$100,000   | 8.883%  | \$30,000.00      |
| Hindi             | Miray              | Kogarah        | Liberal Party of Australia NSW Division      | \$100,000   | 41.270% | \$30,000.00      |
| Armstrong         | David              | Ku-Ring-Gai    | Australian Labor Party (NSW Branch)          | \$100,000   | 7.893%  | \$30,000.00      |
| Gemmell           | Suzanne            | Ku-Ring-Gai    | The Greens                                   | \$100,000   | 14.061% | \$30,000.00      |
| O'Farrell         | Barry              | Ku-Ring-Gai    | Liberal Party of Australia NSW Division      | \$100,000   | 72.690% | \$30,000.00      |
| Eckersley         | Charmian           | Lake Macquarie | The Greens                                   | \$100,000   | 6.865%  | \$30,000.00      |
| Mariani           | Marcus             | Lake Macquarie | Australian Labor Party (NSW Branch)          | \$100,000   | 18.604% | \$30,000.00      |
| McDonald          | John               | Lake Macquarie | Liberal Party of Australia NSW Division      | \$100,000   | 28.054% | \$30,000.00      |
| Piper             | Gregory            | Lake Macquarie |  | \$150,000   | 43.661% | \$67,500.00      |
| Eisler            | Linda              | Lakemba        | The Greens                                   | \$100,000   | 7.593%  | \$30,000.00      |
| Furolo            | Robert             | Lakemba        | Australian Labor Party (NSW Branch)          | \$100,000   | 48.601% | \$30,000.00      |
| Hawatt            | Michael            | Lakemba        | Liberal Party of Australia NSW Division      | \$100,000   | 36.759% | \$30,000.00      |
| Kam               | Sung               | Lakemba        | Christian Democratic Party (Fred Nile Group) | \$100,000   | 4.497%  | \$30,000.00      |
| McIlroy           | Keith              | Lane Cove      | The Greens                                   | \$100,000   | 17.693% | \$30,000.00      |
| Roberts           | Anthony            | Lane Cove      | Liberal Party of Australia NSW Division      | \$100,000   | 65.601% | \$30,000.00      |
| Tsang             | Mario              | Lane Cove      | Australian Labor Party (NSW Branch)          | \$100,000   | 13.990% | \$30,000.00      |
| George            | Thomas             | Lismore        | National Party of Australia - NSW            | \$100,000   | 61.171% | \$30,000.00      |
| Moy               | Andrew             | Lismore        | Australian Labor Party (NSW Branch)          | \$100,000   | 13.190% | \$30,000.00      |
| Stock             | Susan              | Lismore        | The Greens                                   | \$100,000   | 20.465% | \$30,000.00      |
| Attia             | Medhat             | Liverpool      | Christian Democratic Party (Fred Nile Group) | \$100,000   | 6.748%  | \$30,000.00      |
| Byrne             | Michael            | Liverpool      |  | \$150,000   | 8.655%  | \$67,500.00      |
| Hadid             | Mazhar             | Liverpool      | Liberal Party of Australia NSW Division      | \$100,000   | 27.499% | \$30,000.00      |
| Lynch             | Paul               | Liverpool      | Australian Labor Party (NSW Branch)          | \$100,000   | 51.427% | \$30,000.00      |
| Westerberg        | Signe              | Liverpool      | The Greens                                   | \$100,000   | 5.672%  | \$30,000.00      |
| Bassett           | Bart               | Londonderry    | Liberal Party of Australia NSW Division      | \$100,000   | 52.734% | \$30,000.00      |
| Fraser            | Caroline           | Londonderry    | Christian Democratic Party (Fred Nile Group) | \$100,000   | 4.584%  | \$30,000.00      |
| Holmes            | Peta               | Londonderry    | The Greens                                   | \$100,000   | 7.637%  | \$30,000.00      |

CONTINUES NEXT PAGE ▶

| Candidate<br>Surname | Candidate<br>Given | Electoral<br>District | Party Affiliation Name   | Expenditure<br>Cap | %FPV               | \$Max<br>Funding<br>Entitlement |
|----------------------|--------------------|-----------------------|--|--------------------|--------------------|---------------------------------|
| Said                 | Name<br>Steven     | Londonderry           | Family First NSW Inc   | \$100,000          | 4.671%             | \$30,000.00                     |
| Shearan              | Allan              | Londonderry           | Australian Labor Party (NSW Branch)  | \$100,000          | 30.373%            | \$30,000.0                      |
| Eskaros              | Essam              | Macquarie Fields      | Liberal Party of Australia NSW Division                                      | \$100,000          | 36.957%            | \$30,000.0                      |
| Fraser               | Nola               | Macquarie Fields      | Elberal Farry of Adstraint 14044 Division                                    | \$150,000          | 10.468%            | \$67,500.0                      |
| Green                | Joshua             | Macquarie Fields      | Christian Democratic Party (Fred Nile Group)                                 | \$100,000          | 5.848%             | \$30,000.0                      |
| McDonald             | Andrew             | Macquarie Fields      | Australian Labor Party (NSW Branch)  | \$100,000          | 40.116%            | \$30,000.0                      |
| Brown                | John               | Maitland              | The Greens   | \$100,000          | 6.751%             | \$30,000.0                      |
| Parker               | Robyn              | Maitland              |  | \$100,000          | 40.817%            |                                 |
|                      | Francesco          | Maitland              | Liberal Party of Australia NSW Division  Australian Labor Party (NSW Branch) | \$100,000          | 29.488%            | \$30,000.0                      |
| Terenzini            | Kellie             |                       | Australian Labor Farly (1939) Branch   |                    |                    | \$30,000.0                      |
| Tranter              |                    | Maitland              | III ID . [A . I NICVA/D: · ·   | \$150,000          | 20.596%            | \$67,500.0                      |
| Baird                | Michael            | Manly                 | Liberal Party of Australia NSW Division                                      | \$100,000          | 70.171%            | \$30,000.0                      |
| Hehir                | lan                | Manly                 | The Greens   | \$100,000          | 17.782%            | \$30,000.0                      |
| Jary                 | Jennifer           | Manly                 | Australian Labor Party (NSW Branch)  | \$100,000          | 10.380%            | \$30,000.0                      |
| Daley                | Michael            | Maroubra              | Australian Labor Party (NSW Branch)  | \$100,000          | 44.345%            | \$30,000.0                      |
| Feneley              | Michael            | Maroubra              | Liberal Party of Australia NSW Division                                      | \$100,000          | 43.720%            | \$30,000.0                      |
| Matson               | Murray             | Maroubra              | The Greens   | \$100,000          | 9.977%             | \$30,000.0                      |
| Byrne                | Fiona              | Marrickville          | The Greens   | \$100,000          | 35.878%            | \$30,000.0                      |
| Tebbutt              | Carmel             | Marrickville          | Australian Labor Party (NSW Branch)  | \$100,000          | 38.105%            | \$30,000.0                      |
| Tyler                | Rosana             | Marrickville          | Liberal Party of Australia NSW Division                                      | \$100,000          | 19.069%            | \$30,000.0                      |
| Gibbons              | Melanie            | Menai                 | Liberal Party of Australia NSW Division                                      | \$100,000          | 60.995%            | \$30,000.0                      |
| Johnson              | Lindsay            | Menai                 | Christian Democratic Party (Fred Nile Group)                                 | \$100,000          | 5.241%             | \$30,000.0                      |
| McGoldrick           | James              | Menai                 |  | \$150,000          | 6.720%             | \$67,500.0                      |
| Morrissey            | Simone             | Menai                 | The Greens   | \$100,000          | 7.741%             | \$30,000.0                      |
| Scaysbrook           | Peter              | Menai                 | Australian Labor Party (NSW Branch)  | \$100,000          | 19.302%            | \$30,000.0                      |
| Annesley             | Graham             | Miranda               | Liberal Party of Australia NSW Division                                      | \$100,000          | 60.722%            | \$30,000.0                      |
| Brett                | John               | Miranda               |  | \$150,000          | 4.724%             | \$67,500.0                      |
| Cook                 | Therese            | Miranda               | Australian Labor Party (NSW Branch)  | \$100,000          | 22.251%            | \$30,000.0                      |
| Waizer               | Naomi              | Miranda               | The Greens   | \$100,000          | 8.775%             | \$30,000.0                      |
| Barilaro             | Giovanni           | Monaro                | National Party of Australia - NSW  | \$100,000          | 47.095%            | \$30,000.0                      |
| Cockram              | Paul               | Monaro                | The Greens   | \$100,000          | 7.853%             | \$30,000.0                      |
| Whan                 | Steven             | Monaro                | Country Labor Party  | \$100,000          | 40.960%            | \$30,000.0                      |
| Amery                | Richard            | Mount Druitt          | Australian Labor Party (NSW Branch)  | \$100,000          | 48.031%            | \$30,000.0                      |
| Priest               | Venus              | Mount Druitt          | Liberal Party of Australia NSW Division                                      | \$100,000          | 35.432%            | \$30,000.0                      |
| Robertson            | Debra              | Mount Druitt          | The Greens   | \$100,000          | 8.102%             | \$30,000.0                      |
| Vincent              | David              | Mount Druitt          | Christian Democratic Party (Fred Nile Group)                                 | \$100,000          | 8.435%             | \$30,000.0                      |
| Darley-Jones         | Patrick            | Mulgoa                | The Greens   | \$100,000          | 5.701%             | \$30,000.0                      |
| Davies               | Tanya              | Mulgoa                | Liberal Party of Australia NSW Division                                      | \$100,000          | 53.178%            | \$30,000.0                      |
| Guillaume            | Prudence           | Mulgoa                | Australian Labor Party (NSW Branch)  | \$100,000          | 31.855%            | \$30,000.0                      |
| Robinson             | Anthony            | Mulgoa                | ,                                      | \$150,000          | 4.154%             | \$67,500.0                      |
| Gasmier              | Neville            | Murray-Darling        | Australian Labor Party (NSW Branch)  | \$100,000          | 20.723%            | \$30,000.0                      |
| Hendry               | Heidi              | Murray-Darling        | The Greens   | \$100,000          | 5.199%             | \$30,000.0                      |
| Williams             | John               | Murray-Darling        | National Party of Australia - NSW  | \$100,000          | 74.079%            | \$30,000.0                      |
| Piccoli              | Adrian             | Murrumbidgee          | National Party of Australia - NSW  | \$100,000          | 73.425%            | \$30,000.0                      |
| Wood                 | William            | Murrumbidgee          | Australian Labor Party (NSW Branch)  | \$100,000          | 19.706%            | \$30,000.0                      |
|                      |                    | _                     | Australian Labor Farry (1939) Branch   |                    |                    |                                 |
| Attkins              | Steve              | Myall Lakes           |  | \$150,000          | 13.457% ONTINUES I | \$67,500.0                      |

| Candidate<br>Surname | Candidate<br>Given<br>Name | Electoral<br>District | Party Affiliation Name                       | Expenditure<br>Cap | %FPV    | \$Max<br>Funding<br>Entitlement |
|----------------------|----------------------------|-----------------------|--|--------------------|---------|---------------------------------|
| Bromhead             | Stephen                    | Myall Lakes           | National Party of Australia - NSW            | \$100,000          | 64.563% | \$30,000.00                     |
| Petroulakis          | David                      | Myall Lakes           | Australian Labor Party (NSW Branch)          | \$100,000          | 12.843% | \$30,000.00                     |
| Smith                | Gregory                    | Myall Lakes           | The Greens                                   | \$100,000          | 6.709%  | \$30,000.00                     |
| McKay                | Jodi                       | Newcastle             | Australian Labor Party (NSW Branch)          | \$100,000          | 30.616% | \$30,000.00                     |
| Owen                 | Timothy                    | Newcastle             | Liberal Party of Australia NSW Division      | \$100,000          | 36.675% | \$30,000.00                     |
| Sutton               | John                       | Newcastle             | The Greens                                   | \$100,000          | 14.855% | \$30,000.00                     |
| Tate                 | John                       | Newcastle             |  | \$150,000          | 11.562% | \$67,500.00                     |
| Robjohns             | Andrew                     | North Shore           | The Greens                                   | \$100,000          | 20.222% | \$30,000.00                     |
| Skinner              | Jillian                    | North Shore           | Liberal Party of Australia NSW Division      | \$100,000          | 67.289% | \$30,000.00                     |
| Winton               | Tabitha                    | North Shore           | Australian Labor Party (NSW Branch)          | \$100,000          | 10.795% | \$30,000.00                     |
| McCowen              | Charles                    | Nthrn Tablelands      | National Party of Australia - NSW            | \$100,000          | 28.341% | \$30,000.00                     |
| Torbay               | Richard                    | Nthrn Tablelands      |  | \$150,000          | 63.399% | \$67,500.00                     |
| Coure                | Mark                       | Oatley                | Liberal Party of Australia NSW Division      | \$100,000          | 44.097% | \$30,000.00                     |
| Greene               | Kevin                      | Oatley                | Australian Labor Party (NSW Branch)          | \$100,000          | 42.134% | \$30,000.00                     |
| Marcos               | Steven                     | Oatley                | Christian Democratic Party (Fred Nile Group) | \$100,000          | 4.831%  | \$30,000.00                     |
| Wagstaff             | Anne                       | Oatley                | The Greens                                   | \$100,000          | 8.938%  | \$30,000.00                     |
| Davis                | John                       | Orange                |  | \$150,000          | 16.033% | \$67,500.00                     |
| Duffy                | Kevin                      | Orange                | Australian Labor Party (NSW Branch)          | \$100,000          | 15.055% | \$30,000.00                     |
| Gee                  | Andrew                     | Orange                | National Party of Australia - NSW            | \$100,000          | 56.652% | \$30,000.00                     |
| Nugent               | Stephen                    | Orange                | The Greens                                   | \$100,000          | 5.604%  | \$30,000.00                     |
| Rossiter             | Fiona                      | Orange                | Family First NSW Inc                         | \$100,000          | 6.655%  | \$30,000.00                     |
| Blackshield          | Joe                        | Oxley                 | Australian Labor Party (NSW Branch)          | \$100,000          | 12.339% | \$30,000.00                     |
| Bradley              | Jeremy                     | Oxley                 | The Greens                                   | \$100,000          | 12.523% | \$30,000.00                     |
| McGovern             | Richard                    | Oxley                 |  | \$150,000          | 5.120%  | \$67,500.00                     |
| Stoner               | Andrew                     | Oxley                 | National Party of Australia - NSW            | \$100,000          | 66.896% | \$30,000.00                     |
| Bradley              | Phillip                    | Parramatta            | The Greens                                   | \$100,000          | 8.500%  | \$30,000.00                     |
| Esber                | Pierre                     | Parramatta            | Australian Labor Party (NSW Branch)          | \$100,000          | 27.748% | \$30,000.00                     |
| Lee                  | Geoffrey                   | Parramatta            | Liberal Party of Australia NSW Division      | \$100,000          | 48.401% | \$30,000.00                     |
| McDermott            | Michael                    | Parramatta            | ,  | \$150,000          | 7.329%  | \$67,500.00                     |
| Ayres                | Stuart                     | Penrith               | Liberal Party of Australia NSW Division      | \$100,000          | 53.998% | \$30,000.00                     |
| De Lima              | Joaquim                    | Penrith               | Outdoor Recreation Party                     | \$100,000          | 4.959%  | \$30,000.00                     |
| Green                | Andrew                     | Penrith               | Christian Democratic Party (Fred Nile Group) | \$100,000          | 5.790%  | \$30,000.00                     |
| Thain                | John                       | Penrith               | Australian Labor Party (NSW Branch)          | \$100,000          | 25.349% | \$30,000.00                     |
| Wright               | Suzanne                    | Penrith               | The Greens                                   | \$100,000          | 9.904%  | \$30,000.00                     |
| Boydell              | Patricia                   | Pittwater             | Australian Labor Party (NSW Branch)          | \$100,000          | 8.986%  | \$30,000.00                     |
| King                 | Jonathan                   | Pittwater             | The Greens                                   | \$100,000          | 16.833% | \$30,000.00                     |
| Stokes               | Robert                     | Pittwater             | Liberal Party of Australia NSW Division      | \$100,000          | 71.979% | \$30,000.00                     |
| Alley                | Peter                      | Port Macquarie        | Australian Labor Party (NSW Branch)          | \$100,000          | 5.657%  | \$30,000.00                     |
| Besseling            | Peter                      | Port Macquarie        | ,,,,,,,,,,,,,,,,,,,,,,,,,,,,,,,,,,,,,,,      | \$150,000          | 36.502% | \$67,500.00                     |
| Williams             | Leslie                     | Port Macquarie        | National Party of Australia - NSW            | \$100,000          | 52.150% | \$30,000.00                     |
| Baumann              | Craig                      | Port Stephens         | Liberal Party of Australia NSW Division      | \$100,000          | 51.125% | \$30,000.00                     |
| Hennelly             | Richard                    | Port Stephens         | The Fishing Party                            | \$100,000          | 6.686%  | \$30,000.00                     |
| Stephens             | Liz                        | Port Stephens         | The Greens                                   | \$100,000          | 9.046%  | \$30,000.00                     |
| Washington           | Kate                       | Port Stephens         | Australian Labor Party (NSW Branch)          | \$100,000          | 28.464% | \$30,000.00                     |
| Conolly              | Kevin                      | Riverstone            | Liberal Party of Australia NSW Division      | \$100,000          | 58.053% | \$30,000.00                     |
| /                    | 1                          |                       |  |                    |         | VEXT PAGE ▶                     |

| Candidate<br>Surname | Candidate<br>Given | Electoral<br>District | Party Affiliation Name                       | Expenditure<br>Cap | %FPV       | \$Max<br>Funding |
|----------------------|--------------------|-----------------------|--|--------------------|------------|------------------|
|                      | Name               |                       |  | ·                  | 4.01.00/   | Entitlement      |
| Green                | Allan              | Riverstone            | Christian Democratic Party (Fred Nile Group) | \$100,000          | 4.219%     | \$30,000.0       |
| Harwood              | Jessica            | Riverstone            | The Greens                                   | \$100,000          | 5.701%     | \$30,000.0       |
| Vassili              | Michael            | Riverstone            | Australian Labor Party (NSW Branch)          | \$100,000          | 23.269%    | \$30,000.0       |
| Flowers              | John               | Rockdale              | Liberal Party of Australia NSW Division      | \$100,000          | 43.253%    | \$30,000.0       |
| Kamper               | Stephen .          | Rockdale              | Australian Labor Party (NSW Branch)          | \$100,000          | 36.263%    | \$30,000.0       |
| Moore                | Lauren             | Rockdale              | The Greens                                   | \$100,000          | 8.793%     | \$30,000.0       |
| Nagi                 | Michael            | Rockdale              |  | \$150,000          | 7.425%     | \$67,500.0       |
| Strezova             | Anita              | Rockdale              | Christian Democratic Party (Fred Nile Group) | \$100,000          | 4.266%     | \$30,000.0       |
| Dominello            | Victor             | Ryde                  | Liberal Party of Australia NSW Division      | \$100,000          | 62.771%    | \$30,000.0       |
| Laxale               | Jerome             | Ryde                  | Australian Labor Party (NSW Branch)          | \$100,000          | 16.988%    | \$30,000.0       |
| Shaw                 | James              | Ryde                  | The Greens                                   | \$100,000          | 9.144%     | \$30,000.0       |
| Тадд                 | Victor             | Ryde                  |  | \$150,000          | 7.010%     | \$67,500.0       |
| Worsley              | Julie              | Ryde                  | Christian Democratic Party (Fred Nile Group) | \$100,000          | 4.087%     | \$30,000.0       |
| Dakers               | Jeffrey            | Shellharbour          | Christian Democratic Party (Fred Nile Group) | \$100,000          | 6.575%     | \$30,000.0       |
| Mallinson            | Larissa            | Shellharbour          | Liberal Party of Australia NSW Division      | \$100,000          | 31.426%    | \$30,000.0       |
| Moran                | Peter              | Shellharbour          | The Greens                                   | \$100,000          | 15.295%    | \$30,000.0       |
| Watson               | Anna               | Shellharbour          | Australian Labor Party (NSW Branch)          | \$100,000          | 46.705%    | \$30,000.0       |
| Khoshaba             | Ninos              | Smithfield            | Australian Labor Party (NSW Branch)          | \$100,000          | 37.444%    | \$30,000.0       |
| O'Neill              | Astrid             | Smithfield            | The Greens                                   | \$100,000          | 8.253%     | \$30,000.0       |
| Poularas             | Emmanuel           | Smithfield            | Christian Democratic Party (Fred Nile Group) | \$100,000          | 7.954%     | \$30,000.0       |
| Rohan                | Andrews            | Smithfield            | Liberal Party of Australia NSW Division      | \$100,000          | 46.349%    | \$30,000.0       |
| Brumerskyj           | Bohdan             | South Coast           | Christian Democratic Party (Fred Nile Group) | \$100,000          | 4.500%     | \$30,000.0       |
| Findley              | Amanda             | South Coast           | The Greens                                   | \$100,000          | 12.869%    | \$30,000.0       |
| Hancock              | Shelley            | South Coast           | Liberal Party of Australia NSW Division      | \$100,000          | 60.282%    | \$30,000.0       |
| Sims                 | Glenn              | South Coast           | Australian Labor Party (NSW Branch)          | \$100,000          | 22.349%    | \$30,000.0       |
| Casuscelli           | Charles            | Strathfield           | Liberal Party of Australia NSW Division      | \$100,000          | 45.635%    | \$30,000.0       |
| Dale                 | Lance              | Strathfield           | The Greens                                   | \$100,000          | 13.245%    | \$30,000.0       |
| Judge                | Virginia           | Strathfield           | Australian Labor Party (NSW Branch)          | \$100,000          | 35.550%    | \$30,000.0       |
| Coombs               | Robert             | Swansea               | Australian Labor Party (NSW Branch)          | \$100,000          | 35.226%    | \$30,000.0       |
| Edwards              | Garry              | Swansea               | Liberal Party of Australia NSW Division      | \$100,000          | 37.737%    | \$30,000.0       |
| Parsons              | Phillipa           | Swansea               | The Greens                                   | \$100,000          | 8.395%     | \$30,000.0       |
| Sneddon              | Gillian            | Swansea               |  | \$150,000          | 16.175%    | \$67,500.0       |
| Bartels              | Adrian             | Sydney                | Liberal Party of Australia NSW Division      | \$100,000          | 36.154%    | \$30,000.0       |
| Blumen               | Sacha              | Sydney                | Australian Labor Party (NSW Branch)          | \$100,000          | 11.255%    | \$30,000.0       |
| Brierley Newton      | De                 | Sydney                | The Greens                                   | \$100,000          | 12.786%    | \$30,000.0       |
| Moore                | Clover             | Sydney                |  | \$150,000          | 36.270%    | \$67,500.0       |
| Anderson             | Kevin              | Tamworth              | National Party of Australia - NSW            | \$100,000          | 55.013%    | \$30,000.0       |
| Draper               | Peter              | Tamworth              | ,  | \$150,000          | 37.577%    | \$67,500.0       |
| Hobbs                | Paul               | Tamworth              | Australian Labor Party (NSW Branch)          | \$100,000          | 4.724%     | \$30,000.0       |
| Anderson             | Dougal             | Terrigal              | The Greens                                   | \$100,000          | 13.515%    | \$30,000.0       |
| Drake                | Trevor             | Terrigal              | Australian Labor Party (NSW Branch)          | \$100,000          | 17.763%    | \$30,000.0       |
| Hartcher             | Christopher        | Terrigal              | Liberal Party of Australia NSW Division      | \$100,000          | 60.967%    | \$30,000.0       |
| Bond                 | James              | The Entrance          | Family First NSW Inc                         | \$100,000          | 4.627%     | \$30,000.0       |
| Jinks                | Deidrie            | The Entrance          | The Greens                                   | \$100,000          | 10.839%    | \$30,000.0       |
| Mehan                | David              | The Entrance          | Australian Labor Party (NSW Branch)          | \$100,000          | 29.017%    | \$30,000.0       |
| VICITUII             | Duvid              | THE LIMITURE          | Addition topol Farry (14344 branch)          |                    | ONTINUES I |                  |

| Candidate<br>Surname | Candidate<br>Given<br>Name | Electoral<br>District | Party Affiliation Name                       | Expenditure<br>Cap | %FPV    | \$Max<br>Funding<br>Entitlement |
|----------------------|----------------------------|-----------------------|--|--------------------|---------|---------------------------------|
| Mirovic              | Bob                        | The Entrance          | Christian Democratic Party (Fred Nile Group) | \$100,000          | 4.629%  | \$30,000.00                     |
| Spence               | Christopher                | The Entrance          | Liberal Party of Australia NSW Division      | \$100,000          | 50.888% | \$30,000.00                     |
| Hobbs                | Leonard                    | Toongabbie            | The Greens                                   | \$100,000          | 5.316%  | \$30,000.00                     |
| Johnson              | Peter                      | Toongabbie            | Shooters and Fishers Party                   | \$100,000          | 5.269%  | \$30,000.00                     |
| Lloyd                | Kirsty                     | Toongabbie            | Liberal Party of Australia NSW Division      | \$100,000          | 40.178% | \$30,000.00                     |
| Prentice             | Brendon                    | Toongabbie            | Christian Democratic Party (Fred Nile Group) | \$100,000          | 4.528%  | \$30,000.00                     |
| Rees                 | Nathan                     | Toongabbie            | Australian Labor Party (NSW Branch)          | \$100,000          | 41.191% | \$30,000.00                     |
| Byrnes               | Reece                      | Tweed                 | Australian Labor Party (NSW Branch)          | \$100,000          | 21.375% | \$30,000.00                     |
| Provest              | Geoffrey                   | Tweed                 | National Party of Australia - NSW            | \$100,000          | 62.089% | \$30,000.00                     |
| Vickers              | Andrea                     | Tweed                 | The Greens                                   | \$100,000          | 14.042% | \$30,000.00                     |
| Duddy                | Timothy                    | Upper Hunter          |  | \$150,000          | 19.260% | \$67,500.00                     |
| Gibbons              | Michael                    | Upper Hunter          | Country Labor Party                          | \$100,000          | 17.911% | \$30,000.00                     |
| Parker               | Christopher                | Upper Hunter          | The Greens                                   | \$100,000          | 5.705%  | \$30,000.00                     |
| Souris               | George                     | Upper Hunter          | National Party of Australia - NSW            | \$100,000          | 54.655% | \$30,000.00                     |
| Jarnason             | Susan                      | Vaucluse              | The Greens                                   | \$100,000          | 18.213% | \$30,000.00                     |
| Neill                | Pauline                    | Vaucluse              | Australian Labor Party (NSW Branch)          | \$100,000          | 10.737% | \$30,000.00                     |
| Upton                | Gabrielle                  | Vaucluse              | Liberal Party of Australia NSW Division      | \$100,000          | 69.780% | \$30,000.00                     |
| Elliott-Rudder       | Glenn                      | Wagga Wagga           | Australian Labor Party (NSW Branch)          | \$100,000          | 10.117% | \$30,000.00                     |
| Maguire              | Daryl                      | Wagga Wagga           | Liberal Party of Australia NSW Division      | \$100,000          | 53.542% | \$30,000.00                     |
| McGirr               | Joseph                     | Wagga Wagga           |  | \$150,000          | 30.642% | \$67,500.00                     |
| Beattie              | Linda                      | Wakehurst             | Australian Labor Party (NSW Branch)          | \$100,000          | 13.018% | \$30,000.00                     |
| Harris               | Cornelia                   | Wakehurst             | The Greens                                   | \$100,000          | 14.746% | \$30,000.00                     |
| Hazzard              | Bradley                    | Wakehurst             | Liberal Party of Australia NSW Division      | \$100,000          | 69.446% | \$30,000.00                     |
| Connell              | Shayne                     | Wallsend              | -  | \$150,000          | 14.081% | \$67,500.00                     |
| Dolan                | Christopher                | Wallsend              | Liberal Party of Australia NSW Division      | \$100,000          | 29.463% | \$30,000.00                     |
| Hornery              | Sonia                      | Wallsend              | Australian Labor Party (NSW Branch)          | \$100,000          | 39.572% | \$30,000.00                     |
| Jackson              | Michael                    | Wallsend              |  | \$150,000          | 4.611%  | \$67,500.00                     |
| Parsons              | Keith                      | Wallsend              | The Greens                                   | \$100,000          | 8.285%  | \$30,000.00                     |
| Berejiklian          | Gladys                     | Willoughby            | Liberal Party of Australia NSW Division      | \$100,000          | 69.410% | \$30,000.00                     |
| McDougall            | Robert                     | Willoughby            | The Greens                                   | \$100,000          | 16.444% | \$30,000.00                     |
| Simpson              | Christopher                | Willoughby            | Australian Labor Party (NSW Branch)          | \$100,000          | 11.975% | \$30,000.00                     |
| Costa                | Phillip                    | Wollondilly           | Country Labor Party                          | \$100,000          | 25.477% | \$30,000.00                     |
| Di Blasio            | Jessica                    | Wollondilly           | The Greens                                   | \$100,000          | 5.361%  | \$30,000.00                     |
| Hannan               | Judith                     | Wollondilly           |  | \$150,000          | 10.958% | \$67,500.00                     |
| Mead                 | Clinton                    | Wollondilly           | Outdoor Recreation Party                     | \$100,000          | 4.638%  | \$30,000.00                     |
| Rowell               | Jai                        | Wollondilly           | Liberal Party of Australia NSW Division      | \$100,000          | 49.888% | \$30,000.00                     |
| Blicavs              | Michelle                   | Wollongong            | Liberal Party of Australia NSW Division      | \$100,000          | 20.245% | \$30,000.00                     |
| Bradbery             | Gordon                     | Wollongong            |  | \$150,000          | 29.509% | \$67,500.00                     |
| Cook                 | Brendan                    | Wollongong            | The Greens                                   | \$100,000          | 9.574%  | \$30,000.00                     |
| Hay                  | Noreen                     | Wollongong            | Australian Labor Party (NSW Branch)          | \$100,000          | 35.635% | \$30,000.00                     |
| Harris               | David                      | Wyong                 | Australian Labor Party (NSW Branch)          | \$100,000          | 40.057% | \$30,000.00                     |
| Webber               | Darren                     | Wyong                 | Liberal Party of Australia NSW Division      | \$100,000          | 45.868% | \$30,000.00                     |
| Wynn                 | Susan                      | Wyong                 | The Greens                                   | \$100,000          | 10.868% | \$30,000.00                     |

# Abbreviations and Acronyms

| AEC   | Australian Electoral Commission                    |
|-------|--|
| COGEL | Council on Governmental Ethics<br>Laws             |
| DVE   | Declaration Vote Envelope                          |
| ECA   | Electoral Council of Australia                     |
| EC    | Electoral Commissioner                             |
| EEO   | Equal Employment Opportunity                       |
| EFA   | Election Funding Authority                         |
| EEC   | Elector Enquiry Centre                             |
| FOI   | Freedom of Information                             |
| GIPA  | Government Information<br>(Public Access) Act 2010 |
| JRA   | Joint Roll Arrangement                             |
| JSCEM | Joint Standing Committee<br>on Electoral Matters   |
| KRA   | Key Results Areas                                  |
| LA    | Legislative Assembly                               |
| LC    | Legislative Council                                |
| LGA   | Local Government Area                              |
|       |  |

| LGE   | Local Government elections                              |
|-------|---|
| MOU   | Memorandum of Understanding                             |
| MP    | Member of Parliament                                    |
| NSWEC | New South Wales Electoral<br>Commission                 |
| OHS   | Occupational Health and Safety                          |
| PMO   | Programme Management Office                             |
| PPIPA | Privacy and Personal Information<br>Protection Act 1998 |
| PPRS  | Political Party Registration System                     |
| PRCC  | Proportional Representation Count Centre                |
| RPP   | Registered Political Parties                            |
| SES   | Senior Executive Service                                |
| SGE   | State General election                                  |
| SLO   | Senior Legal Officer                                    |
| STEC  | State and Territories Electoral<br>Commissioners        |
| VTR   | Virtual Tally Room                                      |

# Compliance to Annual Reporting Requirements

Under the Annual Reports Act 1985, the Annual Reports Regulation 2005 and various Treasury Circulars, the EFA is required to include information on the topics in the table below.

| Annual Reporting Requirement   | Page Number and Comments  |  |  |
|--|---|--|--|
| Letter of Submission   | Inside front cover  |  |  |
| Particulars of Extensions of Time  | No extension of time required   |  |  |
| Charter  | 5   |  |  |
| Aims and Objectives  | 9   |  |  |
| Access   | Back cover  |  |  |
| Management and Structure  Names of principal officers  Organisational chart indicating functional responsibilities | 9   |  |  |
| Summary Review of Operations   | 6   |  |  |
| Funds granted to non-government Community Organisations  | The EFA does not grant funds of this kind.  |  |  |
| Legal Change   | 42  |  |  |
| Economic or Other Factors  | Not applicable  |  |  |
| Management and Activities  | 11 – 36   |  |  |
| Research and Development   | Not applicable  |  |  |
| Human Resources  | Staff members who work on matters related to the EFA are employed by the NSWEC. Human resource details appear in the NSWEC 2010/11 Annual Report.   |  |  |
| Consultants  | The EFA did not use any consultants during the reporting period.  |  |  |
| Equal Employment Opportunity   | Staff members who work on matters related to the EFA are employed by the NSWEC. The NSWEC is required to report on EEO on a triennial basis. The NSWEC last reported on EEO in 2008/09.   |  |  |
| Disability Plans   | Details of the Disability Action Plan applicable to the EFA are secut in the NSWEC's Annual Report. The NSWEC is required to report on Disability Plans on a triennial basis. The NSWEC last reported on Disability Plans in 2008/09. |  |  |

# Compliance to Annual Reporting Requirements

| Annual Reporting Requirement  | Page Number and Comments   |  |  |
|---|--|--|--|
| Promotion – Overseas Visits   | Not applicable   |  |  |
| Consumer Response (complaints)  | 44   |  |  |
| Payment of Accounts   | All transactions are conducted through the NSWEC's accounting framework.                                     |  |  |
| Time for Payment of Accounts  | As above   |  |  |
| Risk Management and Insurance Activities  | Appears in the NSWEC 2010/11 Annual Report.  |  |  |
| Disclosure of Controlled Entities   | The EFA has no controlled entities.  |  |  |
| Disclosure of Subsidiaries  | The EFA has no subsidiaries.   |  |  |
| Multicultural Policies and Services Program<br>(formerly EAPS)  | Details of the Multicultural Policies and Services Program are set out in the NSWEC 2010/11 Annual Report.   |  |  |
| Agreement with the Community Relations<br>Commission  | Not applicable   |  |  |
| Occupational Health and Safety  | OHS is managed by the Administration Branch of the NSWEC. Details appear in the NSWEC 2010/11 Annual Report. |  |  |
| Waste   | 36   |  |  |
| Financial Statements  | 51 – 59  |  |  |
| Identification of Audited Financial Statements  | 48   |  |  |
| Inclusion of Unaudited Financial Statements   | Not applicable   |  |  |
| Additional Matters – Compliance with the Privacy and Personal Information and Protection Act 1998                       | 44   |  |  |
| Additional Matters – matters arising since July 2011 having a significant effect on operations or communities we serve. | No additional matters had a significant effect on operations or stakeholders                                 |  |  |
| Additional Matters – total external costs in the production of this report.   | Total external costs were \$2,167.00 (inclusive of GST) for printing.  |  |  |
| Additional Matters – is the report available in non printed formats?  | Yes  |  |  |
| Additional Matters – is the report available on the internet?   | Yes, at www.efa.nsw.gov.au   |  |  |
| Performance and number of Executive Officers  | There are no SES positions at the EFA.   |  |  |
| Government Information (Public Access) Act  | 43   |  |  |
| Implementation of Price Determination   | Not applicable   |  |  |
| Heritage Management   | Not applicable   |  |  |
| Electronic Service Delivery   | 33   |  |  |
| Credit Card Certification   | The EFA does not hold any credit cards.  |  |  |
| Requirements Arising from Employment<br>Arrangements  | Not applicable   |  |  |

#### Act

Election Funding, Expenditure and Disclosures Act 1981.

#### Agent

A party agent or an official agent. A party agent is the registered agent of a registered political party. An official agent is the registered agent of candidate, group or an elected member.

#### Assembly

Legislative Assembly of New South Wales.

#### **Auditor**

A registered company auditor within the meaning of the *Corporations Act* 2001 of the Commonwealth

#### **Authority**

Election Funding Authority of New South Wales.

#### By-election

In relation to State elections – means a by-election for the Legislative Assembly. In relation to Local Government elections – means a by-election for a councillor (including the mayor) of a local council or a local government area.

#### Candidate

A person nominated as a candidate at an election, and includes a person applying for registration as, or registered as, a candidate in the Register of Candidates for the election. A candidate is also a person who accepts a gift for a purpose related to being a candidate at a future election.

A person who is a candidate in an election remains a candidate for 30 days after the election day for that election.

#### Contest(ed)

Where more than one person contends or competes in an election.

#### Disclosure period

A 12-month period ending 30 June

#### Donor

A person or legal entity that makes a gift of money or in-kind to candidate, a group of candidates, an elected member or a political party, or who incurs electoral expenditure.

#### Donation in kind (gift in-kind)

A gift of goods and/or services at no charge or at a discounted charge.

#### **EFA**

The Election Funding Authority of New South Wales

#### Elected member

A member of Parliament or a local government councillor (including a mayor). This includes a person who has ceased to be an elected member but is entitled to remuneration as such

#### Election

An Assembly general election or by-election, a periodic Council election, a local government general election or by-election.

#### **Election Day**

Or polling day is the day for the taking of the polls at an election.

#### **Election Period**

The election period of an election includes the period starting 30 days after election day for the previous general election and ending 30 days after election day for the current election.

#### **Electoral District**

A district for the election of a member to serve in the Assembly.

#### **Electoral Expenditure**

Expenditure for or in connection with promoting or opposing, directly or indirectly, a party or the election of a candidate or candidates or for the purpose of influencing, directly or indirectly, the voting at an election. Expenditure includes any disposition of property.

#### **Endorsed**

In relation to a political party, means endorsed, selected or otherwise accredited to stand as a representative of the party.

#### Entity

An incorporated or unincorporated body or a trustee of a trust.

#### General Election

In relation to State elections - Assembly general election and a periodic Council election held or to be held concurrently. In relation to Local Government elections - an election other than a byelection for the office of councillor or mayor.

#### Gift

Any disposition of property made by a person to another person, otherwise than by will, being a disposition made without consideration in money or money's worth or with inadequate consideration, and includes the provision of a service (other than volunteer labour) for no consideration or for inadequate consideration.

#### Group

A group of candidates, or part of a group of candidates, for an election. For the purposes of the Election Funding, Expenditure and Disclosures Act 1981, a group also includes a group of individuals that intends to accept a gift for a purpose related to being a group at a future election. A group of candidates in an election remain a group for 30 days after the election day for that election.

#### Head Candidate

The candidate whose name appears first on the 'Claim to be included in a group' lodged with the New South Wales Electoral Commission.

#### Legislative Council

The Legislative Council of New South Wales is the Upper House in the system of government and is often referred to as a House of Review.

#### Local Government election

An election under the Local Government Act 1993 for the office of councillor or mayor under that Act (other than an election of mayor by councillors).

#### Nomination Day

Or day of nomination is the day by which all nominations of candidates must be made.

#### Official Agent

A person who is appointed by a candidate or group of candidates to act on behalf of himself/ herself or the group. A person appointed as an official agent assumes full responsibility for complying with the requirements of the Act and Regulation.

#### **Parliament**

The Parliament of New South Wales.

#### **Party**

A body or organisation, incorporated or unincorporated, having as one of its objects or activities the promotion of the election to parliament of a candidate or a group of candidates endorsed by it or by a body or organisation of which it forms part.

#### Periodic Council Election

An election held for the return of 21 members of the Legislative Council.

#### Person

Includes an individual, a corporation a body corporate or a politic.

#### Political donation

A gift made to an elected member, a party, a candidate or a group of candidates. This includes, but is not limited to:

- cash;
- the purchase of tickets or other items relating to fund-raising events;
- the provision of goods or services at no cost or insufficient cost; and
- subscriptions paid to a party by members or affiliated groups.

#### **Primary Votes**

In relation to a candidate at an election the total number of formal first preference votes recorded for the candidate on all ballot papers. In relation to a group of candidates, or a party with endorsed candidates, at an election, the total number of formal first preference votes recorded for the candidates on all ballot papers other than the votes recorded for candidates for election to the Assembly.

#### Registered

(except in the case of a party) means registered in accordance with the Act.

#### Registered agent

See Agent, Official agents and party agents must be registered by the EFA.

#### Registered political party

A party registered under Part 4A of the Parliamentary Electorates and Elections Act 1912 and Local Government Act 1993.

#### Regulation

'Election Funding, Expenditure and Disclosures Regulation' 2009.

#### Reportable loan

A loan of \$1,000 or more from a non-financial institution.

#### Reportable political donation

A political donation or donations totalling \$1,000 or more by a single person or entity within a financial year.

#### Returning officer

In relation to State elections - a person who is legally authorised to act on behalf of the New South Wales Electoral Commission to manage a Legislative Assembly election for an electoral district. In relation to Local Government elections - a person appointed by the New South Wales Electoral Commission to each council area to conduct the election on behalf of and under the direction of the Electoral Commissioner.

#### Small political donation

A political donation or donations that are less than \$1,000 each or multiple donations from the same donor in the same financial year that total less than \$1,000.

#### Writ

The document issued by the Governor-General ordering the election of a member or members of parliament.

# Tables

| Table       | Description   | Page no |
|-------------|---|---------|
| Table 1:    | Key Quantitative Results for EFA Activities   | 7       |
| Table 2:    | EFA Corporate Plan Results Indicators - Performance   | 10      |
| Table 3:    | Political Donation Cap Amounts  | 15      |
| Table 4:    | Electoral Communication Expenditure Cap Amounts 2011 State Election   | 16      |
| Table 5:    | Electoral Communication Expenditure Cap Amounts from 27 March 2011  | 17      |
| Table 6:    | Penrith By-election Funding Entitlements and Payments   | 19      |
| Table 7:    | Party Funding Entitlements 2011 State Election  | 21      |
| Table 8:    | Summary Report of Donations Received and Expenditure Incurred by State Registered Political Parties for the Reporting Period 01/01/2010-30/06/2010              | 27      |
| Table 9:    | Summary Report of Donations Received and Expenditure Incurred by Local Government Registered Political Parties for the Reporting Period 01/01/2010 – 30/06/2010 | 27      |
| Table 10:   | Number of Visitors to the EFA Website   | 33      |
| Table 11:   | Meetings of the EFA 2010/11   | 38      |
| Appendix 1: | Legislative Assembly candidates eligible to receive a payment from the Election Campaigns Fund with respect to the 2011 State Election.                         | 62      |



Election Funding Authority of NSW

Address: Level 25, 201 Kent Street

Sydney NSW 2000 Australia

Postal: GPO Box 4046

Sydney NSW 2001 Australia

Telephone: +61 2 9290 5400

Fax: +61 2 9290 5410

Website: www.efa.nsw.gov.au

Office Hours: Monday - Friday, 9:00am - 5:00pm