ANNUAL REPORT TO PARLIAMENT OF THE

ELECTION FUNDING AUTHORITY OF NEW SOUTH WALES

FOR THE YEAR ENDED 30 JUNE 2001

ISSN 1320-8616

ACCESS

Election Funding Authority of New South Wales Level 20 Maritime Trade Towers 207 Kent Street Sydney 2000

GPO Box 832 Sydney 1043

Telephone: 9200 5999


Fax: 9241 6011

Internet: www.seo.nsw.gov.au


Hours of Business: 8.30 am to 5.00 pm

ANNUAL REPORT

Total number of copies printed: 100 Cost per copy: \$3.31




The Hon. Bob Carr, MP Premier Parliament House Macquarie Street Sydney Dear Premier Report of the Election Funding Authority of New South Wales In accordance with section 8 of the Annual Reports (Statutory Bodies) Act 1984 we submit for tabling in both Houses of Parliament the report on the operations of the Authority for the financial year ended 30 June 2001. J Wasson Chairperson S J O'Halloran Member B E MacCarthy Member



CONTENTSPAGE

ACCESS	2
ANNUAL REPORT	2
CHARTER	7
AIMS & OBJECTIVES	7
MANAGEMENT & STRUCTURE	8
SUMMARY REVIEW OF OPERATIONS	9
CODE OF CONDUCT	12
CONSULTANTS	12
CONTRACT & MARKET TESTING	12
CONTROLLED ENTITIES	13
DEPARTURE FROM SUBORDINATE LEGISLATION ACT	13
DISABILITY STRATEGIC PLAN	13
ECONOMIC OR OTHER FACTORS	13
ELECTRONIC SERVICE DELIVERY	13
EQUAL EMPLOYMENT OPPORTUNITY	13
ETHNIC AFFAIRS POLICY STATEMENT	13
FINANCE	13
GOVERNMENT ENERGY MANAGEMENT POLICY	14
GRANTS TO COMMUNITY ORGANISATIONS	14
GUARANTEE OF SERVICE	14
HUMAN RESOURCES	14
IMPLEMENTATION OF PRICE DETERMINATION	14
INVESTMENT PERFORMANCE	14
LAND DISPOSAL	15
LEGAL CHANGE	15
MANAGEMENT & ACTIVITIES	15
MAJOR ASSETS	15
OCCUPATIONAL HEALTH AND SAFETY	15
OVERSEAS VISITORS	15
PAYMENT OF ACCOUNTS	16
PRIVACY MANAGEMENT PLAN	16
PROMOTION	16
RESEARCH & DEVELOPMENT	16
RESPONSE TO MATTERS RAISED BY AUDITOR-GENERAL	17
RISK MANAGEMENT & INSURANCE ACTIVITIES	17
SOCIAL PROGRAMS	17
SUBSIDIARIES, PARTNERSHIPS, & OTHER ASSOCIATIONS	17
WASTE REDUCTION PLAN	17
WOMEN'S ACTION PLAN	17
CHIEF & SENIOR EXECUTIVE OFFICERS	18
PERFORMANCE STATEMENT	18
ORGANISATION STRUCTURE	19
PERFORMANCE INDICATORS/PROGRAM EVALUATION RESULTS	20
REGISTERED PARTIES	22
INDEX	39



CHARTER

The Election Funding Authority is established pursuant to the provisions of the Election Funding Act 1981. This Act is designed to achieve two major purposes, viz. to prescribe a scheme of public funding of election campaigns and to provide for the public disclosure of the sources of funds used and expenditure incurred in election campaigns. The Act also provides for the annual payment to eligible parties of amounts from the Political Education Fund.

Section 22(2) of the Act imposes a duty on the Authority to exercise its functions in a manner that is not biased against or in favour of any particular party, group, candidate or other person, body or organisation.

AIMS & OBJECTIVES

The Authority is responsible for dealing with:

- (a) applications by groups and candidates for registration;
- (b)claims by parties, groups and candidates for payment of election campaign expenditure in respect of Parliamentary elections;
- (c)declarations by parties, groups, candidates and third parties of political contributions received and electoral expenditure incurred in respect of Parliamentary and Local Government elections; and
- (d)claims by parties for payment from the Political Education Fund.

The Authority has a number of other responsibilities including a wide research role in relation to election funding, political contributions, electoral expenditure and other matters relating to the Act.

MANAGEMENT & STRUCTURE

Part II of the Election Funding Act 1981 provides that the Authority shall consist of:

- (a) The Electoral Commissioner for New South Wales as Chairperson;
- (b) A member appointed on the nomination of the Premier; and
- (c)A member appointed on the nomination of the Leader of the Opposition in the Legislative Assembly.

During the 2000/2001 year members of the Authority were:

Mr J Wasson, Dip.Law Electoral Commissioner and Chairperson

Mr S J O'Halloran
Appointed on the nomination of the Premier

Mr B E MacCarthy
Appointed on the nomination of the Leader of the Opposition

Alternate members were:

Mr D W Kirby
Appointed on the nomination of the Premier

Mrs A M Cohen
Appointed on the nomination of the Leader of the Opposition

Mrs M Floyd held the position of Secretary of the Authority.

Meetings of the Authority were held on the dates set out below:

13 July 2000 12 December 2000 6 June 2001

These meetings were attended as follows:

Mr J Wasson - 3 Mr S J O'Halloran - 3 Mr B E MacCarthy - 3

SUMMARY REVIEW OF OPERATIONS

During the reporting period the Authority dealt with matters outstanding from the 1999 State and Local Government general elections together with the by-election for the State electoral district of Campbelltown and by-elections held in Local Government areas.

As evidenced by the declarations lodged by parties, groups and candidates contesting the 1999 general elections instructional material issued by the Authority is increasing the rate of compliance with the legislation. Areas where problems persist have been identified so that they may be addressed in material prepared for the future.

1999 GENERAL ELECTION

Parties

Two supplementary claims for payment totalling \$13,171 were lodged by The Greens in respect of the election. The items subject of the claims were properly vouched and the Authority approved payment.

Candidates

Proceedings were commenced against two candidates who had failed to lodge declarations of political contributions received and electoral expenditure incurred from the election. Both subsequently lodged the declarations required and proceedings were withdrawn. Details of political contributions received and electoral expenditure incurred in respect of the two candidates are set out in Schedule "A".

All parties, groups and candidates from the election have now complied with the requirements of the Act.

Third Parties

Persons and organisations donating more than \$1500 to parties, groups and candidates at the election have, with the exception of five cases, lodged third party declarations with the Authority. The Authority has encountered difficulties in contacting the organisations and person involved but is continuing to pursue the matters.

Copies of declarations lodged by third parties may be inspected at the office of the Authority.

Pauline Hanson's One Nation Party

As mentioned in the previous report consideration was being given to recovering monies paid to the Pauline Hanson's One Nation party following the 1999 general election as a consequence of the registration of the party being cancelled on the grounds that registration had been obtained by misrepresentation.

After considering legal advice that there was no prospect of successful proceedings being instituted to recover these monies the Authority decided not to pursue the matter.

Parliamentary By-elections

A by-election for the electoral district of Campbelltown was held on 3 February 2001.

All six candidates contesting the by-election have lodged declarations of political contributions received and electoral expenditure incurred. The five candidates eligible to receive funding, as shown in Schedule "B", have been paid.

Details of political contributions received, electoral expenditure incurred and payments are shown in Schedule "C".

There were no third party donations at this by-election.

1999 LOCAL GOVERNMENT GENERAL ELECTION

A total of 4552 candidates contested the Local Government general election held on 11 September 1999. This election was deferred in 24 council areas and when subsequently held were contested by 510 candidates.

With the exception of three cases all parties, groups and candidates have lodged declarations of political contributions received and electoral expenditure incurred with the Authority in accordance with the requirements of the Act.

The three candidates failing to lodge a declaration were prosecuted and each fined \$1000 plus \$56 Court costs and \$250 professional costs. One candidate has an appeal pending against the conviction and penalty.

Third Parties

Some 302 persons and organisations were identified as third parties in respect of the general election held in September 1999 and the deferred elections.

With one exception all third parties have lodged the necessary declarations with the Authority. In a number of instances the declaration was forthcoming only after proceedings were threatened by the Crown Solicitor.

The Authority and Crown Solicitor are experiencing difficulties in locating the only outstanding third party but the matter continues to be pursued.

Copies of declarations lodged are available for inspection at the Authority or at the office of the relevant Council.

By-elections

The declaration of political contributions received and electoral expenditure incurred outstanding from the Uralla - B Ward by-election noted in the 2000 report has been lodged.

By-elections were held in the undermentioned Council areas:-

Council	Date
Shellharbour - D Ward	8. 4.00
Bombala	8. 4.00
Eurobodalla	13. 5.00
Severn - C Ward	6. 5.00
Gunnedah	1. 7.00
Great Lakes	1. 7.00
Ku-Ring-Gai - Gordon Ward	15. 7.00
Port Stephens - West Ward	29. 7.00
Tumut	19. 8.00
Ku-Ring-Gai - Comenara Ward	7.10.00
Singleton - B Ward	25.11.00
Berrigan	25.11.00
Deniliquin	2.12.00
Camden - Central Ward	2.12.00

It will be noted that the list contains by-elections for Shellharbour, Bombala, Eurobodalla and Severn Councils held during the last reporting period. The time for lodgement of declarations by candidates from these by-elections did not expire until after 30 June 2000 and therefore they are included in this report.

All candidates contesting the by-elections have lodged declarations required under the Act. These declarations are available for inspection at the Authority or at the office of the relevant Council.

By-elections have also been held in Gloucester, Wollongong, Fairfield, Orange and Tallaganda Council areas. The time for lodgement of declarations does not expire until later in 2001.

One third party was identified in relation to the Ku-Ring-Gai - Comenara Ward and two from the Camden by-election. The necessary declarations have been lodged in compliance with the Act. These were the only third parties at the by-elections.

POLITICAL EDUCATION FUND

Entitlement for 2001 calendar year

Amounts payable to eligible parties for the 2001 calendar year from the Political Education Fund are as follows:-

Australian Democrats (NSW Division)	\$ 56,034
Australian Labor Party (NSW Branch)	709,598
Christian Democratic Party (Fred Nile Group)	25,118
Liberal Party of Australia New South Wales Division	417,315
National Party of Australia - NSW	149,104
Outdoor Recreation Party	1,503
The Greens	65,258
Unity	17,802

The Australian Labor Party, Liberal Party, National Party, Christian Democratic Party, The Greens and the Australian Democrats have been paid their entitlement.

At the reporting date claims for payment by the Outdoor Recreation Party and Unity were being considered.

Claims for payment from the Political Education Fund are available for inspection at the Authority.

CODE OF CONDUCT

The Code of Conduct is set out in the Annual Report of the State Electoral Office.

CONSULTANTS

The Authority did not use the services of consultants during the reporting period.

CONTRACT & MARKET TESTING

Internal auditing of the State Electoral Office extends to the records of the Authority. This function is contracted out and for the reporting period the cost to the Authority was \$2,498.

CONTROLLED ENTITIES

The Authority has no controlled entities.

DEPARTURE FROM THE SUBORDINATE LEGISLATION ACT

There have been no departures from the provisions of the Subordinate Legislation Act. No extensions have been sought under that Act.

DISABILITY STRATEGIC PLAN

Details of the Disability Strategic Plan applicable to the Authority are set out in the Annual Report of the State Electoral Office.

ECONOMIC OR OTHER FACTORS

There were no economic or other factors which have affected the achievement of the operational objectives of the Authority during the reporting year.

ELECTRONIC SERVICE DELIVERY

Proposals are being examined to make forms and instructional material necessary for parties, groups and candidates to comply with the requirements of the legislation available on the Internet.

At the present details of contributions received, expenditure incurred and payments made are available on the Internet.

EQUAL EMPLOYMENT OPPORTUNITY

EEO details are set out in the Annual Report of the State Electoral Office.

ETHNIC AFFAIRS POLICY STATEMENT

Details of the Ethnic Affairs Policy Statement is set out in the Annual Report of the State Electoral Office.

FINANCE

The financial statements of the Authority prepared in accordance with the Public Finance and Audit Act 1983, the Auditor-General's Certificate in relation to these statements together with a detailed budget of the Authority for the financial year commence on page 25.

GOVERNMENT ENERGY MANAGEMENT POLICY

Details of the Government Energy Management Policy are shown in the Annual Report of the State Electoral Office.

GRANTS TO COMMUNITY ORGANISATIONS

No grants were made to non-government community organisations other than payments made to eligible parties under the Act.

GUARANTEE OF SERVICE - CONSUMER RESPONSE

On the basis of the improved compliance rate following the 1999 elections consumer response to the redesigned forms and instructional material has been good.

Areas where some misunderstandings exist on the part of parties, groups and candidates will be identified and given further attention in the material and at seminars for parties and candidates to be held prior to the 2003 general election.

HUMAN RESOURCES

The duties of the position Manager, Parliamentary Elections Division, State Electoral Office, include the functions of the Secretary of the Authority. Staff of the Parliamentary Elections Division provide administration, accounting and research services to the Authority (See "Organisation Structure").

Details of information relating to staff required by virtue of clause 4(1)(j) of the Annual Reports (Statutory Bodies) Regulation 1985 are included in the Annual Report of the State Electoral Office.

No overseas visits were undertaken.

IMPLEMENTATION OF PRICE DETERMINATION

No publications of the Authority are sold.

INVESTMENT PERFORMANCE & LIABILITY MANAGEMENT PERFORMANCE

The Authority has no investments or liabilities.

LAND DISPOSAL

The Authority does not own or have an interest in any realty.

LEGAL CHANGE

The Corporations (Consequential Amendment) Act 2001 made minor amendments of a machinery nature to the Act.

There were no other amendments to the legislation or significant judicial decisions affecting the Authority, parties, groups or candidates during 2000/2001.

MANAGEMENT & ACTIVITIES

The general nature and range of activities of the Authority are set out in the item "Summary Review of Operations".

MAJOR ASSETS

The Authority does not possess any assets, major or otherwise.

OCCUPATIONAL HEALTH AND SAFETY

Details relating to Occupational Health and Safety are shown in the Annual Report of the State Electoral Office.

OVERSEAS VISITORS

During the reporting period the Chairperson and the Secretary met with and explained the provisions of the funding and disclosure legislation to the following bodies and persons from overseas:

- Ë Mr Jeong-Lyeol Im, Deputy Director, Administrative Management Division of the National Election Commission of Korea, together with three of his colleagues.
- Ë Ms Victoria Crawford, a Senior Analyst of the New Zealand Department of Internal Affairs.

PAYMENT OF ACCOUNTS

Accounting functions are managed by the Finance Section of the State Electoral Office. Details of payment of accounts are set out in the Annual Report of that Agency.

PRIVACY MANAGEMENT PLAN

Pursuant to the provisions of the Election Funding Act 1981 all documents lodged with the Authority must be made available for public inspection.

The details of the Privacy Management Plan generally are set out in the Annual Report of the State Electoral Office.

PROMOTION

The Authority publishes instructional handbooks for use by parties, groups and candidates contesting State and Local Government elections. These publications explain their rights and responsibilities under the Act and contain examples of the proper manner of completing documents to be lodged with the Authority.

RESEARCH & DEVELOPMENT

Research into declarations lodged by parties, groups and candidates indicate that the level of compliance with the requirements of the legislation is on the increase.

Areas where there appears to be some misunderstanding have been identified and these will be highlighted in future instructional material and presentations to those involved in the political process.

RESPONSE TO MATTERS RAISED BY AUDITOR-GENERAL IN MANAGEMENT LETTERS

No matters were raised by the Auditor-General.

RISK MANAGEMENT & INSURANCE ACTIVITIES

Details of risk management and insurance activities are shown in the Annual Report of the State Electoral Office.

SOCIAL PROGRAMS

The Authority does not provide any Social Programs.

SUBSIDIARIES, PARTNERSHIPS, JOINT VENTURES & OTHER ASSOCIATIONS

The Authority has no bodies of this nature with which it is associated or has arrangements.

WASTE REDUCTION PLAN

Details of the activities in relation to waste reduction are shown in the Annual Report of the State Electoral Office.

WOMEN'S ACTION PLAN

Details of the Women's Action Plan are shown in the Annual Report of the State Electoral Office.

CHIEF & SENIOR EXECUTIVE OFFICERS

By virtue of section 6(a) of the Election Funding Act the Electoral Commissioner is Chairperson of the Authority. The Electoral Commissioner's office is included in the Public Office Holder Group listed under section 11A of the Statutory and Other Office Remuneration Act 1975. The Electoral Commissioner is not required to enter into a contract or performance agreement.

The Chairperson is John Wasson, who as Electoral Commissioner receives a total remuneration package of \$189,205. The Chairperson did not receive any payments in addition to his remuneration.

The total number of senior executive positions in the Authority during the reporting year was one. No female filled the position during this period.

PERFORMANCE STATEMENT

Name: J Wasson

Position and Level: Electoral Commissioner

Chairperson, Election Funding Authority

Public Office Holder Group

Period in the position: Date appointed - 2 November 1999

By virtue of section 6(a) of the Election Funding Act 1981 the Electoral Commissioner is appointed Chairperson of the Election Funding Authority.

The Electoral Commissioner is appointed by the Governor pursuant to section 21A of the Parliamentary Electorates and Elections Act 1912 and his functions relating to that Act are set out in the annual report of the State Electoral Office.

The Authority administers the public funding of Parliamentary election campaigns and ensures the disclosure of political contributions and electoral expenditure by parties, groups, candidates and third parties.

During the reporting period:-

h the Authority examined declarations from the 1999 State general election and subsequent by-election and approved payment where appropriate;

h ensured the disclosure of political contributions and electoral expenditure by parties, groups and candidates at the 1999 Local Government general and subsequent by-elections;

h administered the Political Education Fund established to provide money to eligible parties for expenditure on political education; and

h ensured that third parties disclosed expenditure incurred in relation to the electoral process in both the State and Local Government elections.

The Authority, under the Chairperson, undertook all these matters together with others outlined in this Report. The Chairperson attended all meetings of the Authority.

ORGANISATION STRUCTURE

John Wasson

Chairperson:

Member nominated the Premier:

Steve O'Halloran

Member nominated by the

Leader of the Opposition: Bruce MacCarthy

Alternate Member nominated

by the Premier: Donald Kirby

Alternate Member nominated by

the Leader of the Opposition: Anne Cohen

Secretary:

Monica Floyd

Parliamentary Elections & Brooke Dawson
Election Funding Division: Michael Nevin

Catherine Furlong

PERFORMANCE INDICATORS/PROGRAM EVALUATION RESULTS

The service functions provided by the Authority are set out on page 7 under the heading "Aims & Objectives".

PARLIAMENTARY ELECTIONS

The following results have been obtained at the by-election in the reporting period:-

Registration of candidates and agents within one week of receipt of application:

1997	1998	2001
100%	100%	100%

Lodgement of declarations and claims by parties and candidates within the statutory period of 120 days after the day for the return of the writ:

1997	1998	2001
91%	100%	100%

Payment of claims properly lodged by parties and candidates within two weeks after lodgement:

1997	1998	2001
100%	100%	100%

Examination of declarations lodged by parties and candidates not entitled to funding within two weeks after lodgement:

1997	1998	2001
91%	100%	100%

POLITICAL EDUCATION FUND

Payment of claims for payment from the Political Education Fund within two weeks after lodgement in proper form:

1998	1999	2000	2001
100%	100%	100%	100%

LOCAL GOVERNMENT ELECTIONS

By-elections

The following results have been obtained at by-elections in the reporting period:-

Registration of groups, candidates and agents within one week of receipt of application:

1997	1998	1999	2000	2001
100%	100%	100%	100%	100%

Lodgement of declarations by parties, groups, candidates and third parties within the statutory period of 120 days after polling day:

1997	1998	1999	2000	2001
87%	88.5%	89%	90%	92%

Examination of declarations lodged by parties, groups, candidates and third parties within two weeks after lodgement

1997	1998	1999	2000	2001
100%	100%	100%	100%	100%

REGISTERED PARTIES AS AT 30 JUNE 2001

The undermentioned parties are registered under the Act for the purposes of both State and Local Government elections:-

Australian Democrats (NSW Division)

Australian Labor Party (NSW Branch)

Christian Democratic Party (Fred Nile Group)

Country Labor Party

Liberal Party of Australia New South Wales Division

National Party of Australia - NSW

Outdoor Recreation Party

The Greens

The Shooters Party

Unity Party

The undermentioned parties are registered under the Act for the purposes of Local Government elections only:

A Better Mosman

Advance Eurobodalla Group

Balmoral Residents Group

Bathurst Civic Reform Party

Best For Bathurst

Blue Mountains First - Community Independents Incorporated

Bob Thompson's Independent Team

Burwood Community Voice

Campbelltown Environmental Management Team

Canada Bay Independents

Canterbury City Ethnic Party

Change The Name Party

Citizens Reform Group

City of Fairfield Community Independents

Clive Taylor A Better Bankstown Independents

Col Ritchie, West Ward Progress Association

Community Action Group - Eurobodalla

Community Development "Environment" Save Campbelltown Koalas

Concord Community Voice for Concord Residents

David Barr's Independent Team

De-Amalgamation Party

Democracy Party

Don't Amalgamate My Municipality

DMRA Incorporated

Eurobodalla - A Better Vision For All

Genevieve Rankin - Community Independents

Get Rid of Woods Party

Gosford Community Independents

Hume Ward Independents

Ian Longbottom Independents' Group

Independent Network for a Better Council

Independent Residents

Jim Kremmer Independents Group

Jim Taylor, Connells Point Progress Association

Jobs For Shoalhaven

John Caputo Community Action Team

John May's Independent Party

Julie Sutton Working for "C" Ward

Kogarah Municipality Combined Progress Association

Kogarah North Ward Progress Association

Lane Cove Community Action Group

Lane Cove Community Independents

Leichhardt Community Alliance

Leichhardt Lilyfield Independents For Open Council

Lismore and District United Ratepayer's Association

Lismore Community Independents

Lismore First

Lismore Progressive Independents

Lismore Young Independents

Liverpool Community Independents Team

Living Sydney Team

Lorraine Wearne Independents

Manly Community Independents

Max Boyd Group

More Car Parking Party

Newcastle Community Independents

No Urban Village - Save Manly Dam

One Happy Valley Party

Our Community - Our Council

Our Sustainable Future

Paul Sinclair Independents Group

Peter Bryant Independent

Peter Moxham Forest First

Pride in our City Independents

Progress for Richmond Valley

Randwick City Community Independents

Randwick Ratepayers and Residents Association

Residents Action Group for Auburn Area

Residents and Friends of Manly

Road and Services Action Party

Ron Owers Independents Group

Russell Matheson Community First Team

Save the Rabbitohs Party

Secure A Future For Your Pet

Senior Citizens First

Shire Watch Independents

Shoalhaven Community Action

Shoalhaven Independents Group

Shoalhaven Residents and Ratepayers

Small Business Support Network

South Sydney Community Independents

Stop Subsidence and Mining Madness

Stop The Rot Environment First

Strathfield Council Community Independents

Sustaining the Tweed Rhonda James Group

Sydney Alliance

The Kevin Hill Independent Party

The No Paid Parking Party

The Progressive Team - Eurobodalla

The Trevor Kilner for Shoalhaven

The Womens Team for Wyong Shire

Treasure Our Lifestyle

Tweed Shire Residents & Ratepayers Group

United Communities Group

Vince De Luca's Community Team

Vision for our Young

Wagga Wagga Ratepayers and Citizens Association

Warnervale Anti-Airport Noise Party

Warringah Community Action Team

Warringah Community Environment Group

Warringah Community Representation Party

Warringah Conservative Independents

Warringah Independent Network

West Ward Community Independents Network

Woollahra Action Committee

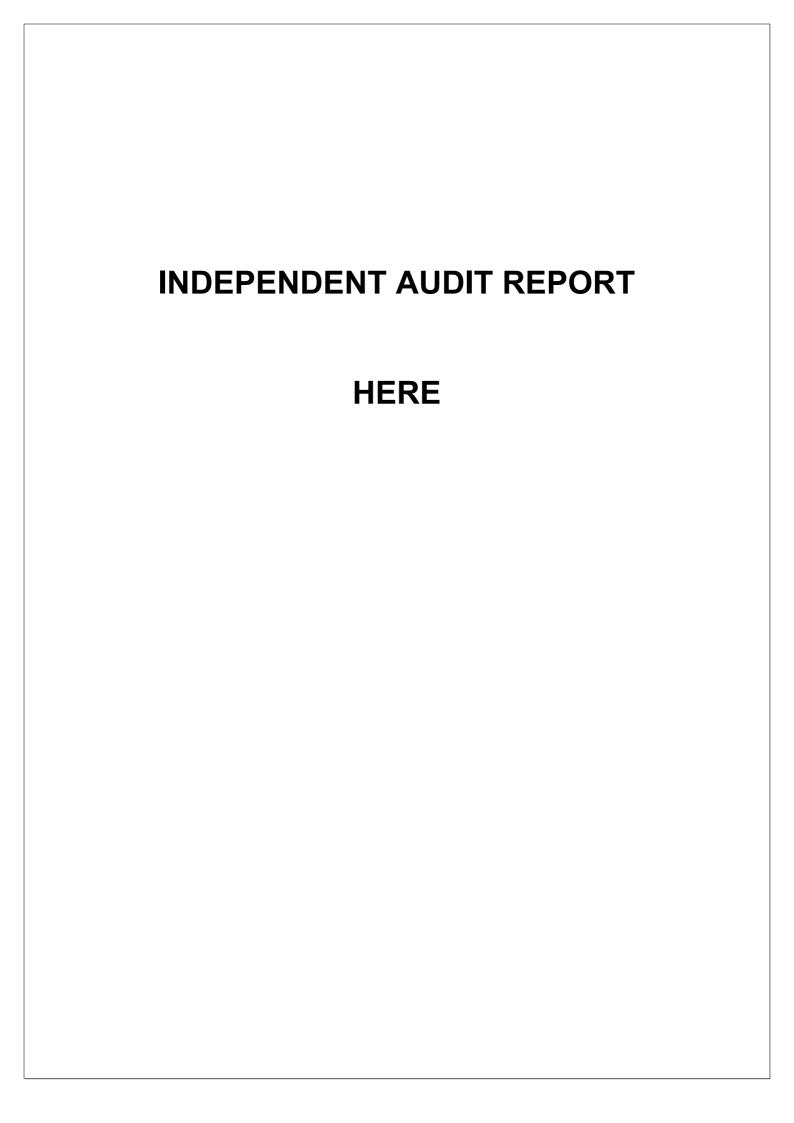
Woollahra Independents' Network

Working for Warringah

Wyong Shire First Team

Youth Alliance Party

Yvonne Bellamy Independents



ELECTION FUNDING AUTHORITY OF NEW SOUTH WALES

STATEMENT BY MEMBERS OF THE AUTHORITY

Pursuant to the provisions of the Public Finance and Audit Act 1983, and in accordance with a resolution of the members of the Election Funding Authority, we declare in our opinion:

- 1. The accompanying financial statements exhibit a true and fair view of the financial position of the Election Funding Authority as at 30 June 2000 and transactions for the year then ended;
- 2. The statements have been prepared in accordance with the provisions of the Public Finance and Audit Act 1983, and Public Finance and Audit (General) Regulation 1995.

Further, we are not aware of any circumstances which would render any particulars included in the financial statements to be misleading or inaccurate.

J WassonS J O'HalloranB E MacCarthy

ELECTION FUNDING AUTHORITY OF NEW SOUTH WALES STATEMENT OF FINANCIAL PERFORMANCE FOR THE YEAR ENDED 30 JUNE 2001

0	2000		NI.	2001
\$		REVENUE FROM ORDINARY ACTIVITIES	Notes	\$
		Consolidated Fund:		
		(Specially appropriated under the Election Funding Act No. 78 of 1981)		
	3,756,952	Payments to candidates, groups and parties	1	30,377
	1,526,654	Political Education Fund		1,420,600
	465,853	Contribution in kind		312,118
5.540	450	TOTAL DEVENYE		1.562.005
5,749	,459	TOTAL REVENUE		1,763,095
		EXPENDITURE ON ORDINARY ACTIVITIES		
	270,942	Employee Related	2()	169,358
	194,911	Other Operating	2(a)	142,760
	565,392	1999 General Election payments from Central Fund	2(b)	13,171
		1999 General Election payment to individual candidates from	2(c)	
	3,191,560	Constituency Fund		2,325
		Payments to individual candidates from By-election		
	-	Constituency Fund		14,881
	1,526,654	Payments to political parties from Political Education Fund		1,420,600
			2(d)	
5,749	,459	TOTAL EXPENDITURE		1,763,095
_		SURPLUS/DEFICIT FOR THE YEAR FROM		_
		ORDINARY ACTIVITIES		
		TOTAL CHANGES IN EQUITY		
		TO THE CHARGES IN EQUIL I		

These financial statements should be read in conjunction with the notes thereto

ELECTION FUNDING AUTHORITY OF NEW SOUTH WALES STATEMENT OF FINANCIAL POSITION AS AT 30 JUNE 2001

2000 \$		Notes	2001 \$
Ψ	Current Assets		Ψ
-	Receivables	6	56,034
	Total Current Assets	· [56,034
-	Total Assets	[56,034
	Current Liabilities		
	Payables	7	56,034
-	Total Current Liabilities		56,034
-	Total Liabilities	[56,034
	Net Assets	=	
	Equity		
	Accumulated Funds	_	
-	Total Equity		-

These financial statements should be read in conjunction with the notes thereto

ELECTION FUNDING AUTHORITY OF NEW SOUTH WALES STATEMENT OF CASH FLOWS FOR THE YEAR ENDED 30 JUNE 2001

2000 \$		Notes	2001 \$	
	CASH FLOWS FROM OPERATING ACTIVITIES			
(5.202.606)	_ Payments		(1.204.6	242)
(5,283,606)	Payments to candidates, groups and parties		(1,394,9	1 43)
	Receipts from Government			
5,283,606	Consolidated Fund receipts via State Electoral Office		1,394,	,943
		5		
	=	1		
-	Net Change in cash from Operating Activities			-
-	Opening cash and cash equivalents			-
-	Closing cash and cash equivalents			

These financial statements should be read in conjunction with the notes thereto

ELECTION FUNDING AUTHORITY OF NEW SOUTH WALES NOTES TO AND FORMING PART OF THE ACCOUNTS FOR THE YEAR ENDED 30 JUNE 2001

Principal Activities

The Election Funding Act 1981 provides for the public funding of Parliamentary election campaigns and for the Political Education Fund.

Payments from the Central Fund are to eligible candidates, groups and parties at a general election contesting election to the Legislative Council of New South Wales. Payments from the Constituency Fund are to eligible candidates and parties at a general election contesting election to the Legislative Assembly of New South Wales. Payments from the By-election Constituency Fund are to eligible candidates and parties at a by-election contesting election to the Legislative Assembly of New South Wales.

As amended, the Election Funding Act 1981 provides for the establishment of a Political Education Fund from which eligible registered parties are entitled to receive annual payments for the purposes of political education.

1. Summary of Accounting Policies

The Authority has kept proper accounts and records for all of its operations as required under section 41(1) of the Public Finance and Audit Act 1983.

The Authority's financial report is a general purpose financial report and has been prepared on an accrual basis in accordance with applicable Australian Accounting Standards, other authoritative pronouncements of the Australian Accounting Standards Board (AASB), Urgent Issue Group (UIG) Concensus Views, the requirements of the Public Finance and Audit Act 1983, and Regulation, and the Treasurer's Directions.

In the absence of a specific Accounting Standard, other authoritative pronouncement of the AASB or UIG Concensus view, the hierarchy of other pronouncements as outlined in AAS6 "Accounting Policies" is considered.

The Statement of Cash Flows has been prepared on a cash basis using the direct method and includes all receipts and payments made during the year.

All amounts are expressed in Australian dollars.

All transactions are conducted through the State Electoral Office's accounting framework. Expenses and liabilities for payments to candidates, groups and parties are recognised when the Authority approves funding.

All revenue arises from operating activities consistent with the Authority's core operations. Parliamentary appropriations are generally recognised as revenues when the Authority obtains control over the assets comprising the appropriations/contributions. Control over appropriations and contributions is normally obtained upon the receipt of cash.

Administration expenses of the Authority were included within those of the State Electoral Office shown in the Public Accounts under the vote of the Premier. The value of these expenses paid for by the State Electoral Office, have been disclosed in the Authority's accounts with a corresponding Non Cash Funding income item (Contributions in kind). The detailed break-up of this administrative expenditure, provided at Notes 2(a) and 2(b), is based on information provided by the State Electoral Office.

The Authority has no employees, nor does it own or control any non-current assets.

2. Expenditure

2000 \$

(a) Administrative Expenditure - Salaries and related expenditure

(contributed by the State Electoral Office)

270,942	Total	169,358
14,625	Superannuation	8,934
12,213	Payroll Tax	15,518
714	Workers Compensation	262
30,147	Long Service Leave	11,406
5,335	Annual Leave	1,202
207,908	Salaries	132,036

(b) Administrative Expenditure - Other operating expenses

(contributed by the State Electoral Office)

(contributed by the State Electoral Office)					
66,711	Depreciation	44,152			
63,544	Rent	59,340			
7,338	Relocation	-			
8,567	Maintenance	223			
1,513	Insurance	1,318			
971	Travel - Staff	90			
3,061	Motor Vehicles	1,440			
701	Advertising	248			
8,234	Auditors Remuneration	9,500			
1,546	Members Fees	9,000			
1,213	Electricity	853			
5,133	Postage/Freight	1,543			
7,874	Telephones	4,909			
1,293	Printing	1,579			
4,907	Stores	3,240			
762	Training	392			
11,543	Miscellaneous	4,933			
194,911	Total	142,760			

2000	2001
\$	\$

(c) Central Fund

	1999 General Election Payments	
14,155	Outdoor Recreation Party	-
279,610	Australian Democrats (NSW Division)	-
20,684	Reform the Legal System	-
85,200	Unity Party	-
165,743	The Greens	13,171
565,392	Total Payments from Central Fund	13.171

(d) Political Education Fund

(tt) I ottitetti Bitti		
709,598	Australian Labor Party (NSW Branch)	709,598
305,450	Liberal Party of Australia New South Wales Division	417,315
25,118	Christian Democratic Party (Fred Nile Group)	25,118
90,698	Australian Democrats (NSW Division)	56,034
163,563	National Party of Australia - NSW	149,104
86,406	The Greens	63,431
126,516	Pauline Hanson's One Nation	-
17,802	Unity Party	-
1,503	Outdoor Recreation Party	-
1,526,654	Total Payments Political Education Fund	1,420,600

3. Contingent Liabilities

There are no known contingent liabilities at balance date (\$NIL at 30 June 2000).

4. Commitments

The Authority has no contractual commitments, nor any operating or finance leases (\$NIL at 30 June 2000).

5. Reconciliation of Net Cash Provided by Operating Activities to Operating Surplus

2000		2001
\$		\$
-	Operating surplus	
-	Increase in Accounts Payable	56,302
-	Increase in Accounts Receivable	(56,302)
	<u></u>	
-	Net Cash From Operating Activities	

6. Receivables

As the receivables are from the State Electoral Office, a provision for doubtful debts is not required. No interest in earned on these amounts.

7. Payables

Liabilities are recognised for amounts due to political parties and individuals. No interest is payable on these amounts. As at 30 June 2001, \$56,034 was payable to the Australian Democrats (NSW Division) (\$NIL at 30 June 2000).

END OF AUDITED FINANCIAL STATEMENTS

SCHEDULE "A"

SUMMARY OF POLITICAL CONTRIBUTIONS RECEIVED AND ELECTORAL EXPENDITURE INCURRED BY CANDIDATES AT THE 1999 GENERAL ELECTION FOR THE LEGISLATIVE ASSEMBLY

	Political Contributions \$				Electoral Expenditure Incurred \$						
Party Candidates NameAffiliation	Over \$200	\$200 or less	Fund Raising ventures	Total	Amount Paid	Advertising Radio TV News-pa Other pers		dvertising Admin and Other		Total	
		icss	ventures						Other	Other	
Gosford McKENNA, Thomas Davis IND	-	-	-	-	-	-	-	-	775	250	1,025
Illawarra JORDAN, KostaLIB	-	-	-	-	2325	-	-	-	1700	625	2325
Smithfield VEGA, Vlaudin RodrigoGNS	-	90	-	90	-	-	-	-	110	-	110

Party Affiliation Key

GNS - The Greens

LIB - Liberal Party of Australia New South Wales Division IND - Independent	
IND - Independent	

SCHEDULE "B"

DISTRIBUTION OF CONSTITUENCY FUND PURSUANT TO SECTION 67 OF THE ELECTION FUNDING ACT 1981

CAMPBELLTOWN BY-ELECTION

In the tabulation below "Percentage of Eligible Primary Votes" represents the ratio of the primary vote of the candidate who secured the return of their deposit to the total primary votes of all candidates in the electorate who secured the return of their deposits. It should be noted that no candidate is entitled to receive more than one half of the fund available for a district.

Candidates	Party Affiliation	Percentage of Eligible Primary Votes	Entitlement of Candidate \$
WOODGER, Janey	AAF	8.69	6,343
NANNELLI, Owen	CDP		_
ROSSO, Oscar		11.82	8,623
BLANCH, Glenda	AD	8.22	6,732
BARKER, David	IND	8.93	6,517
WEST, Graham	ALP	61.34	36,496

Party Affiliation Key

AAF - Australians Against Further Immigration

AD - Australian Democrats (NSW Division)

ALP - Australian Labor Party (NSW Branch)

CDP - Christian Democratic Party (Fred Nile Group)

IND - Independent

SCHEDULE "C"

SUMMARY OF POLITICAL CONTRIBUTIONS RECEIVED AND ELECTORAL EXPENDITURE INCURRED BY CANDIDATES AT THE CAMPBELLTOWN BY-ELECTION

	Political C	ontributions	\$		Electoral Expenditure Incurred \$									
Candidates NameAffiliation	Over \$200	\$200 or less	Fund Raising ventures	Total	Amount Paid	Advertising				Paid			Admin and Other	Total
		1033	, carrai es			Radio	TV	News-pa pers	Other	ou.e.				
Campbelltown														
WOODGER, JaneyAAF	-	-	-	-	6,258	-	-	-	4,140	2,118	6,258			
NANNELLI, Owen CDP	-	250	-	-	-	-	-	-	2,336	940	3,276			
ROSSO, Oscar	-	-	-	-	8,623	-	-	-	7,707	1,678	9,385			
BLANCH, Glenda AD	-	-	-	-	4,654	-	-	-	1,620	3,034	4,654			
BARKER, David IND	-	-	-	-	6,249	-	-	-	6,000	249	6,249			
WEST, Graham ALP	-	-	14,096	14,096	36,496	-	-	1,638	43,843	23,477	68,958			

INDEX

Access	2
Aims & Objectives	7
Annual Report	2
Auditor-General, Response	17
By-elections	
Parliamentary	10
Local Government	11
Campbelltown By-election - Summary of Contributions/Expenditure	36
Charter	7
Chief & Senior Executive Officers	18
Code of Conduct	12
Consultants	12
Contents	5
Contract & Market Testing	12
Controlled Entities	13
Departure from Subordinate Legislation Act Disability Strategic Plan	13 13
Economic or Other Factors	13
Electoral Expenditure Incurred - 1999 General Election	34
Electoral Expenditure Incurred - Campbelltown By-election	36
Equal Employment Opportunity	13
Ethnic Affairs Policy Statement	13
Finance	14, 25
Covernment Energy Management Policy	14
Government Energy Management Policy Grants to Community Organisations	14 14
Guarantee of Service - Consumer Response	14
Guarantee of Service - Consumer Response	14
Human Resources	14

Implementation of Price Determination Investment & Liability Management Performance	15 15
Land Disposal Legal Change	15 15
Local Government - 1999 General Election - By-elections	10 11
Major Assets	15
Management & Activities Management & Structure	15 8
Occupational Health & Safety Organisation Structure	15 19
Overseas Visitors	15
Parliamentary Elections	9, 10
Pauline Hanson's One Nation Payment of Accounts	9 16
Performance Indicators	20
Performance Statement	18
Political Education Fund	12
Privacy Management Plan	16
Promotion	16
Registered Parties - State & Local Government	22
- Local Government only	22
Research & Development	16
Risk Management & Insurance Activities	17
Schedules	
"A" Summary of Contributions and Expenditure	2.4
1999 General Election "B" Distribution of Campbelltown By-election Constituency Fund	34 35
"C" Summary of Contributions and Expenditure	33
Campbelltown By-election	36

Senior Executives, Chief & Social Programs Subsidiaries, Partnerships, Joint Ventures Summary Review of Operations	18 17 17 9
Third Parties - 1999 General Election - 1999 Local Government Election	9 10
Waste Reduction Women's Action Plan	17 17