

Part two

Electoral district boundaries



Electoral district boundaries

New South Wales is divided into 93 State electoral districts. An electoral district is a geographically defined area. Each district elects one representative to the Legislative Assembly.

The electoral districts used at the 2019 NSW State election came into effect following the redistribution of electoral districts conducted in 2013.

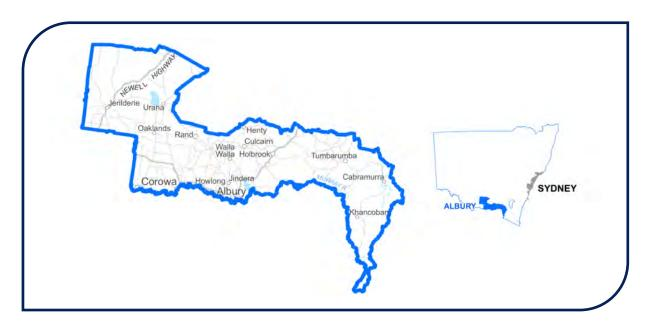
More information on each electoral district can be found at: elections.nsw.gov.au/Elections/How-voting-works/District-profiles

Contents

Albury	176	Keira	250
Auburn	178	Kiama	252
Ballina	180	Kogarah	254
Balmain	182	Ku-ring-gai	256
Bankstown	184	Lake Macquarie	258
Barwon	186	Lakemba	260
Bathurst	188	Lane Cove	262
Baulkham Hills	190	Lismore	264
Bega	192	Liverpool	266
Blacktown	194	Londonderry	268
Blue Mountains	196	Macquarie Fields	270
Cabramatta	198	Maitland	272
Camden	200	Manly	274
Campbelltown	202	Maroubra	276
Canterbury	204	Miranda	278
Castle Hill	206	Monaro	280
Cessnock	208	Mount Druitt	282
Charlestown	210	Mulgoa	284
Clarence	212	Murray	286
Coffs Harbour	214	Myall Lakes	288
Coogee	216	Newcastle	290
Cootamundra	218	Newtown	292
Cronulla	220	North Shore	294
Davidson	222	Northern Tablelands	296
Drummoyne	224	Oatley	298
Dubbo	226	Orange	300
East Hills	228	Oxley	302
Epping	230	Parramatta	304
Fairfield	232	Penrith	306
Gosford	234	Pittwater	308
Goulburn	236	Port Macquarie	310
Granville	238	Port Stephens	312
Hawkesbury	240	Prospect	314
Heathcote	242	Riverstone	316
Heffron	244	Rockdale	318
Holsworthy	246	Ryde	320
Hornsby	248	Seven Hills	322

Shellharbour	324
South Coast	326
Strathfield	328
Summer Hill	330
Swansea	332
Sydney	334
Гаmworth	336
Terrigal	338
Гhe Entrance	340
Tweed	342
Jpper Hunter	344
Vaucluse	346
Nagga Wagga	348
Wakehurst	350
Wallsend	352
Willoughby	354
Wollondilly	356
Wollongong	358
Wyong	360

Albury



District summary

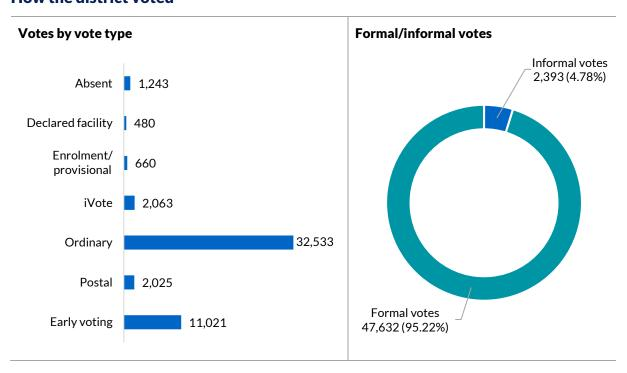
Successful candidate: CLANCY Justin, The Liberal Party of Australia, New South Wales Division

Foreignet: 57,605

Enrolment: 57,605

Total votes: 50,025 **Formal:** 47,632 **Informal:** 2,393 **Formality:** 95.22%

How the district voted



Apparent failure to vote notices issued: 5,466

Apparent failure to vote notices issued as a percentage of the district electoral roll: 9.49%

CLANCY Justin	The Liberal Party of Australia, New South Wales Division	
HAMILTON Ross	Sustainable Australia (NSW)	
MCNAIR Reuben	Keep Sydney Open Party	
MOSS Dean	The Greens NSW	
MUIRHEAD Lauriston	Country Labor Party	

Candidates

Number registered: 5	Number nominated: 5
----------------------	---------------------

Election operations

Staffing

Election manager	1
Office assistants	55
Senior office assistants	8
Voting centre managers (including deputy VCMs)	41
Declaration vote issuing officers	37
Election officials	111
Total staff	253

Voting centres

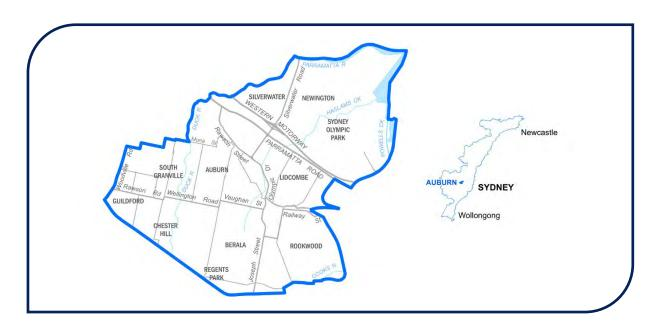
Early voting centres	4
Declared facilities	13
Election day voting centres	34

Election manager's office

• Shop 1, 660 Dean Street, Albury NSW 2640

- Albury election manager's office
- Corowa
- Holbrook
- Sydney Town Hall

Auburn



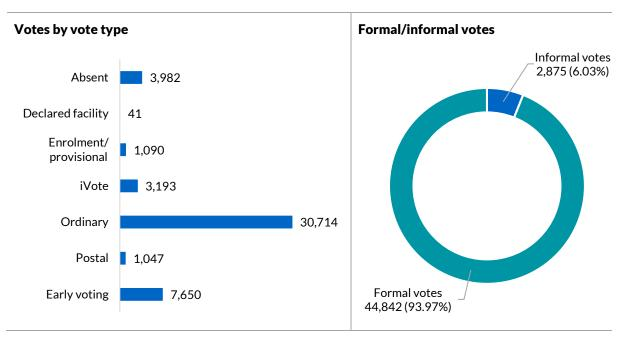
District summary

Successful candidate: VOLTZ Lynda, Australian Labor Party (NSW Branch)

Enrolment: 55,340

Total votes: 47,717 Formal: 44,842 Informal: 2,875 Formality: 93.97%

How the district voted



Apparent failure to vote notices issued: 5,813

Apparent failure to vote notices issued as a percentage of the district electoral roll: 10.50%

AHERN Luke	Independent
CASTLE Janet	The Greens NSW
KANG Kyoung Hee (Christina)	The Liberal Party of Australia, New South Wales Division
LEE Kieron	Keep Sydney Open Party
VOLTZ Lynda	Australian Labor Party (NSW Branch)

Candidates

Number registered: 5	Number nominated: 5
----------------------	---------------------

Election operations

Staffing

Election manager	1
Office assistants	41
Senior office assistants	8
Voting centre managers (including deputy VCMs)	28
Declaration vote issuing officers	61
Election officials	121
Total staff	260

Voting centres

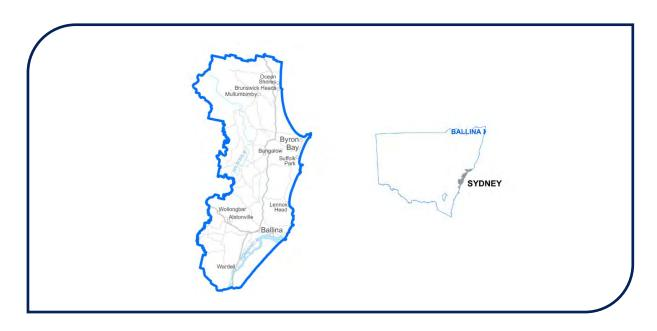
Early voting centres	3
Declared facilities	4
Election day voting centres	18

Election manager's office

• Unit D, 255 Rawson Street, Auburn NSW 2144

- Auburn election manager's office
- Sydney Town Hall
- Wentworth Point

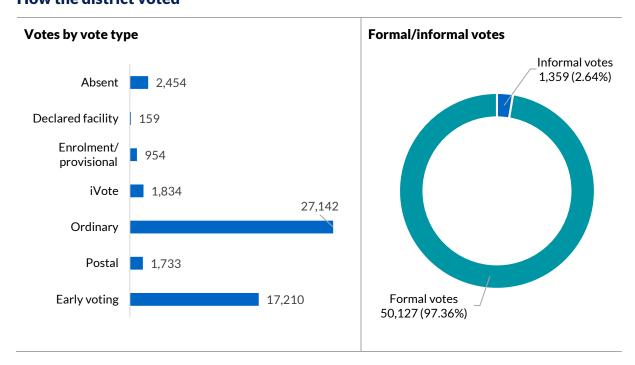
Ballina



District summary

Successful candidate: SMITH Tamara, The Greens NSW			
Enrolment: 59,329			
Total votes: 51,486	Formal: 50,127	Informal: 1,359	Formality: 97.36%

How the district voted



Apparent failure to vote notices issued: 5,646

Apparent failure to vote notices issued as a percentage of the district electoral roll: 9.52%

BLASONATO Cathy	Animal Justice Party
FRANKLIN Ben	National Party of Australia - NSW
McDERMOTT Lisa	Sustainable Australia (NSW)
PUGH Asren	Country Labor Party
SMITH Tamara	The Greens NSW
WRIGHT James	Keep Sydney Open Party

Candidates

Number registered: 6	Number nominated: 6
----------------------	---------------------

Election operations

Staffing

Election manager	1
Office assistants	42
Senior office assistants	7
Voting centre managers (including deputy VCMs)	36
Declaration vote issuing officers	44
Election officials	96
Total staff	226

Voting centres

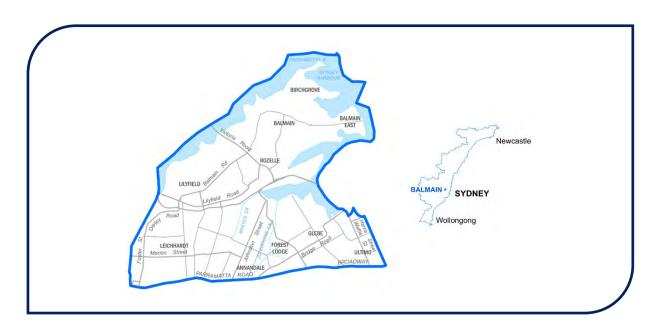
Early voting centres	4
Declared facilities	8
Election day voting centres	28

Election manager's office

• 55 Dalley Street, Mullumbimby NSW 2482

- Ballina election manager's office
- Ballina
- Byron Bay
- Sydney Town Hall

Balmain



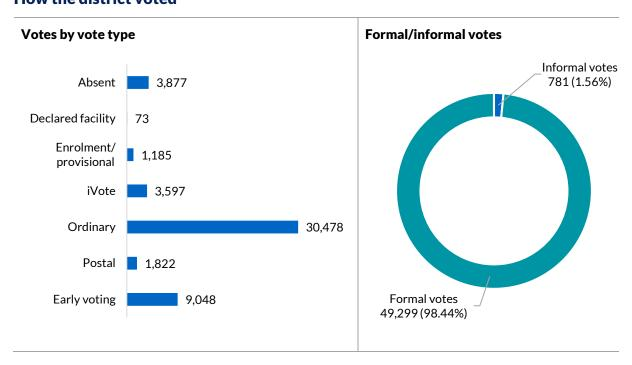
District summary

Successful candidate: PARKER Jamie, The Greens NSW

Enrolment: 57,741

Total votes: 50,080 **Formal:** 49,299 **Informal:** 781 **Formality:** 98.44%

How the district voted



Apparent failure to vote notices issued: 5,299

Apparent failure to vote notices issued as a percentage of the district electoral roll: 9.18%

DUNNETT Angela	Sustainable Australia (NSW)
FINLAYSON Anita	Animal Justice Party
HOWSE Elly	Australian Labor Party (NSW Branch)
LEONETTI Emilia	Keep Sydney Open Party
PARKER Jamie	The Greens NSW
ZHANG Wenjie (Ben)	The Liberal Party of Australia, New South Wales Division

Candidates

Number registered: 6	Number nominated: 6
----------------------	---------------------

Election operations

Staffing

Election manager	1
Office assistants	26
Senior office assistants	9
Voting centre managers (including deputy VCMs)	33
Declaration vote issuing officers	93
Election officials	111
Total staff	273

Voting centres

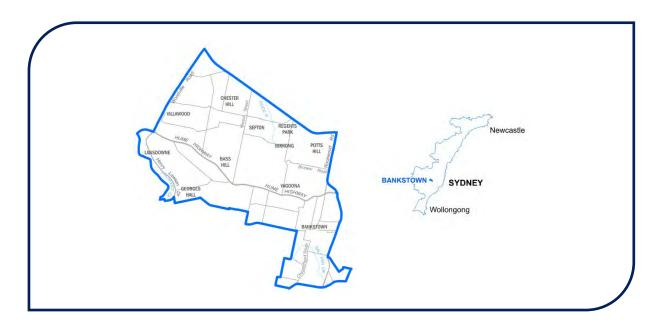
Early voting centres	4
Declared facilities	4
Election day voting centres	23

Election manager's office

• Ground Floor, 104-108 Victoria Road, Rozelle NSW 2039

- Balmain election manager's office
- Leichhardt
- Sydney Town Hall
- Ultimo

Bankstown



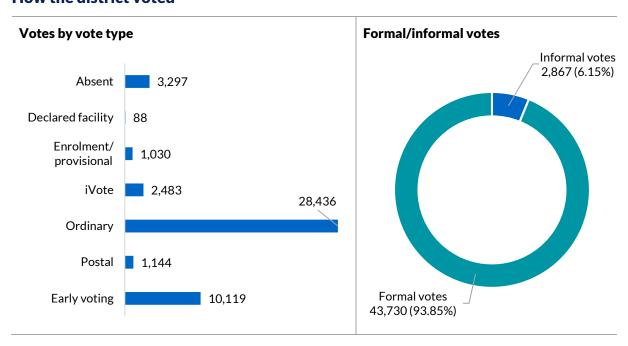
District summary

Successful candidate: MIHAILUK Tania, Australian Labor Party (NSW Branch)

Enrolment: 54,108

Total votes: 46,597 **Formal:** 43,730 **Informal:** 2,867 **Formality:** 93.85%

How the district voted



Apparent failure to vote notices issued: 5,587

Apparent failure to vote notices issued as a percentage of the district electoral roll: 10.33%

ABU-SAMEN Saud	Independent
MIHAILUK Tania	Australian Labor Party (NSW Branch)
ROONEY James	The Greens NSW
ZAKHIA George	The Liberal Party of Australia, New South Wales Division

Candidates

Election operations

Staffing

Election manager	1
Office assistants	41
Senior office assistants	6
Voting centre managers (including deputy VCMs)	32
Declaration vote issuing officers	67
Election officials	113
Total staff	260

Voting centres

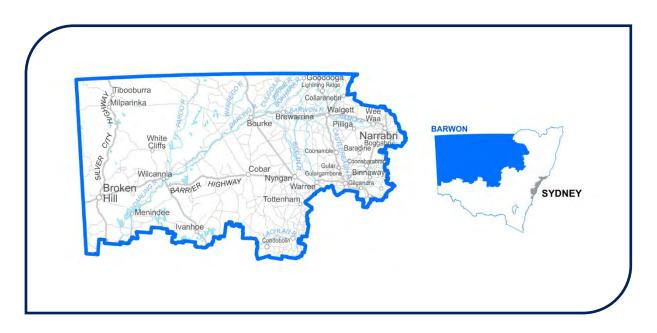
Early voting centres	3
Declared facilities	5
Election day voting centres	21

Election manager's office

• 82 Waldron Road, Chester Hill NSW 2162

- Bankstown election manager's office
- Bankstown
- Sydney Town Hall

Barwon



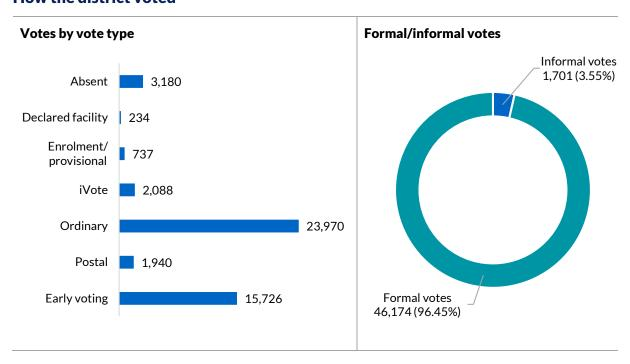
District summary

Successful candidate: BUTLER Roy, Shooters, Fishers and Farmers Party (NSW) Incorporated

Enrolment: 55,154

Total votes: 47,875 **Formal:** 46,174 **Informal:** 1,701 **Formality:** 96.45%

How the district voted



Apparent failure to vote notices issued: 5,399

Apparent failure to vote notices issued as a percentage of the district electoral roll: 9.79%

ALAN Jason	Animal Justice Party
BUTLER Roy	Shooters, Fishers and Farmers Party (NSW) Incorporated
FLEISHER Andrew	Liberal Democratic Party
MCDONALD-PRITCHARD Maree	Sustainable Australia (NSW)
NADEN Phil	Independent
SCHIER Andrew	National Party of Australia - NSW
TURLEY Darriea	Country Labor Party
WHYMAN Owen	Independent
WILLIAMS Leigh	The Greens NSW

Candidates

Number registered: 10	Number nominated: 9
-----------------------	---------------------

Election operations

Staffing

Election manager	1
Office assistants	50
Senior office assistants	13
Voting centre managers (including deputy VCMs)	52
Declaration vote issuing officers	38
Election officials	108
Total staff	262

Voting centres

Early voting centres	10
Declared facilities	15
Election day voting centres	50

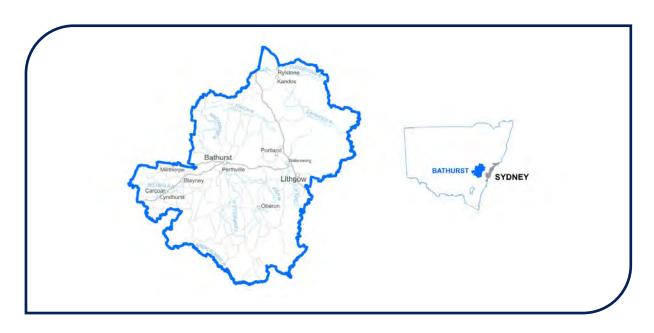
Election manager's office

• 334 Argent Street, Broken Hill NSW 2880

- Barwon election manager's office
- Gilgandra
- Cobar
- Coonamble
- Bourke

- Sydney Town Hall
- Coonabarabran
- NarrabriWalgett
- Condobolin

Bathurst



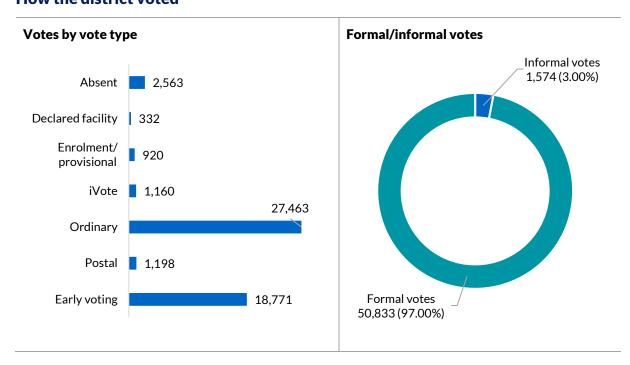
District summary

Successful candidate: TOOLE Paul, National Party of Australia - NSW

Enrolment: 56,841

Total votes: 52,407 **Formal:** 50,833 **Informal:** 1,574 **Formality:** 97.00%

How the district voted



Apparent failure to vote notices issued: 3,320

Apparent failure to vote notices issued as a percentage of the district electoral roll: 5.84%

BEGG Michael	Sustainable Australia (NSW)
HANSEN Timothy	Keep Sydney Open Party
HARVEY David	The Greens NSW
MAY Brenden	Shooters, Fishers and Farmers Party (NSW) Incorporated
RILEY Beau	Country Labor Party
TOOLE Paul	National Party of Australia - NSW

Candidates

Number registered: 7	Number nominated: 6
----------------------	---------------------

Election operations

Staffing

Election manager	1
Office assistants	44
Senior office assistants	8
Voting centre managers (including deputy VCMs)	47
Declaration vote issuing officers	44
Election officials	100
Total staff	244

Voting centres

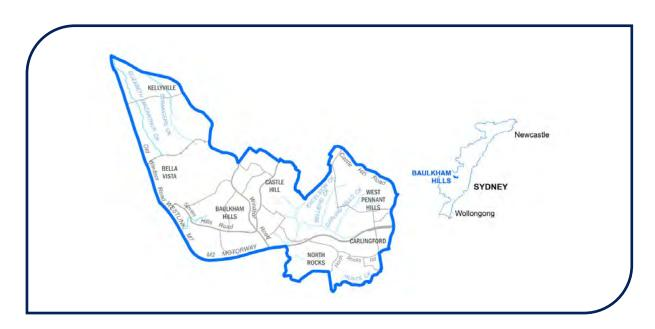
Early voting centres	5
Declared facilities	13
Election day voting centres	41

Election manager's office

• 96 Bentinck Street, Bathurst NSW 2795

- Bathurst election manager's office
- Lithgow
- Oberon
- Rylstone
- Sydney Town Hall

Baulkham Hills



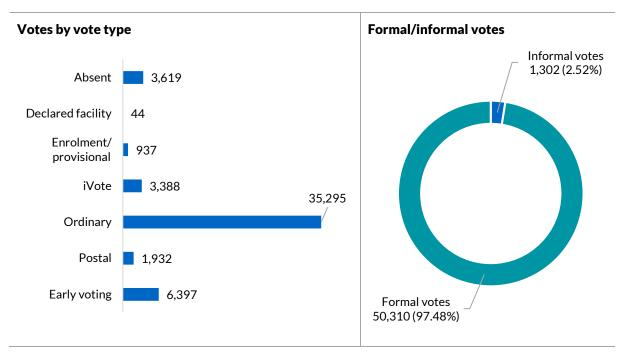
District summary

Successful candidate: ELLIOTT David, The Liberal Party of Australia, New South Wales Division

Enrolment: 55,564

Total votes: 51,612 **Formal:** 50,310 **Informal:** 1,302 **Formality:** 97.48%

How the district voted



Apparent failure to vote notices issued: 2,512

Apparent failure to vote notices issued as a percentage of the district electoral roll: 4.52%

BOYD Heather	Sustainable Australia (NSW)
ELLIOTT David	The Liberal Party of Australia, New South Wales Division
HALL Craig	Christian Democratic Party (Fred Nile Group)
HOCKLEY Erica	The Greens NSW
NEWFIELD Linda	Animal Justice Party
TRACEY Ryan	Australian Labor Party (NSW Branch)

Candidates

Number registered: 6	Number nominated: 6
----------------------	---------------------

Election operations

Staffing

Election manager	1
Office assistants	30
Senior office assistants	5
Voting centre managers (including deputy VCMs)	39
Declaration vote issuing officers	52
Election officials	122
Total staff	249

Voting centres

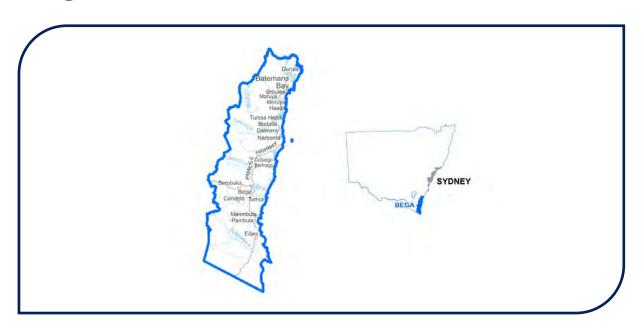
Early voting centres	3
Declared facilities	4
Election day voting centres	25

Election manager's office

• 16-18 Old Northern Road, Baulkham Hills NSW 2153

- Baulkham Hills election manager's office
- Castle Hill
- Sydney Town Hall

Bega



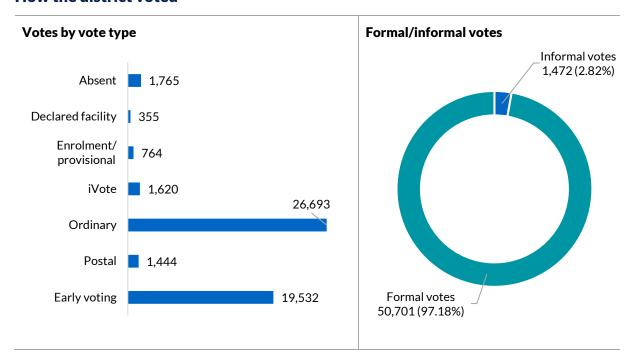
District summary

Successful candidate: CONSTANCE Andrew, The Liberal Party of Australia, New South Wales Division

Enrolment: 58,131

Total votes: 52,173 **Formal:** 50,701 **Informal:** 1,472 **Formality:** 97.18%

How the district voted



Apparent failure to vote notices issued: 4,184

Apparent failure to vote notices issued as a percentage of the district electoral roll: 7.20%

ANDERSON Coral	Animal Justice Party
ATKINSON Leanne	Country Labor Party
CONSTANCE Andrew	The Liberal Party of Australia, New South Wales Division
DOUGLAS William	The Greens NSW
SHOOBRIDGE Joshua	Australian Conservatives (NSW)
THOMAS Eric	Shooters, Fishers and Farmers Party (NSW) Incorporated

Candidates

Number registered: 6	Number nominated: 6
----------------------	---------------------

Election operations

Staffing

Election manager	1
Office assistants	69
Senior office assistants	9
Voting centre managers (including deputy VCMs)	40
Declaration vote issuing officers	42
Election officials	97
Total staff	258

Voting centres

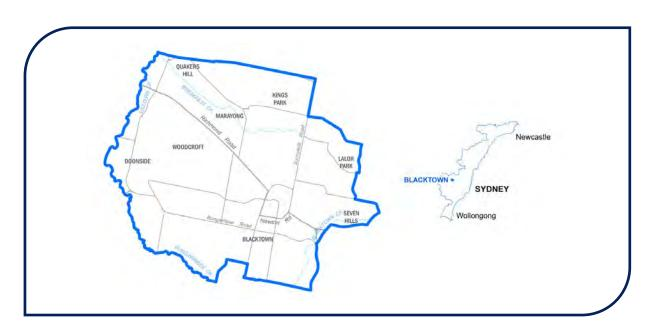
Early voting centres	6
Declared facilities	13
Election day voting centres	35

Election manager's office

• 3 Hill Street, Bega NSW 2550

- Batemans Bay
- Bega election manager's office
- Merimbula
- Moruya
- Narooma
- Sydney Town Hall

Blacktown



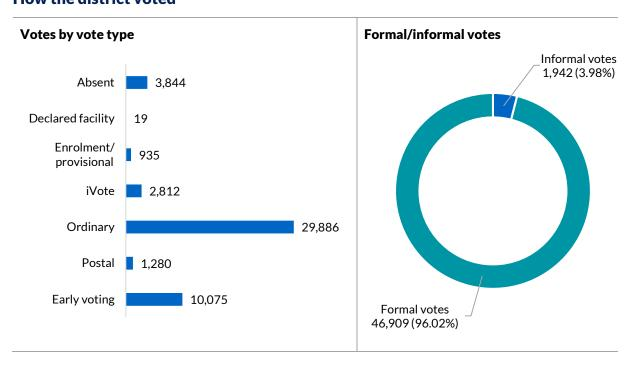
District summary

Successful candidate: BALI Stephen, Australian Labor Party (NSW Branch)

Enrolment: 55,013

Total votes: 48,851 **Formal:** 46,909 **Informal:** 1,942 **Formality:** 96.02%

How the district voted



Apparent failure to vote notices issued: 4,446

Apparent failure to vote notices issued as a percentage of the district electoral roll: 8.08%

BALI Stephen	Australian Labor Party (NSW Branch)
BATISH Amit	Pauline Hanson's One Nation
GIBBS Kirsten	The Greens NSW
GREEN Allan	The Liberal Party of Australia, New South Wales Division
GREEN Josh	Christian Democratic Party (Fred Nile Group)

Candidates

Number registered: 5	Number nominated: 5
----------------------	---------------------

Election operations

Staffing

Election manager	1
Office assistants	50
Senior office assistants	5
Voting centre managers (including deputy VCMs)	31
Declaration vote issuing officers	57
Election officials	106
Total staff	250

Voting centres

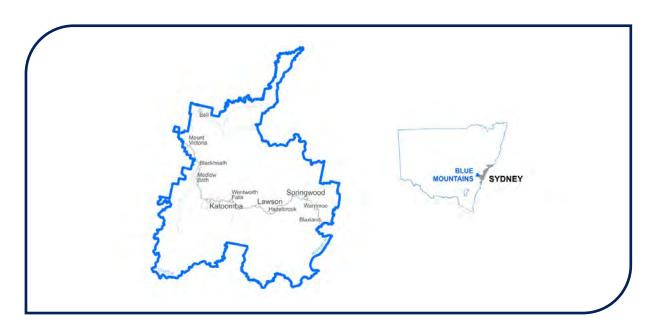
Early voting centres	2
Declared facilities	2
Election day voting centres	21

Election manager's office

Level 1 Suite 2, 22 Main Street, Blacktown NSW 2148

- Blacktown election manager's office
- Sydney Town Hall

Blue Mountains



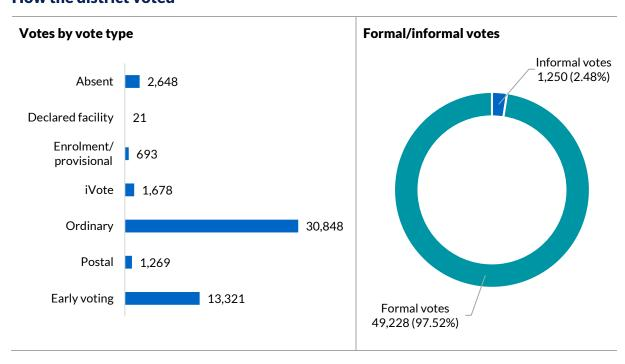
District summary

Successful candidate: DOYLE Trish, Australian Labor Party (NSW Branch)

Enrolment: 54,885

Total votes: 50,478 **Formal:** 49,228 **Informal:** 1,250 **Formality:** 97.52%

How the district voted



Apparent failure to vote notices issued: 2,961

Apparent failure to vote notices issued as a percentage of the district electoral roll: 5.39%

DOYLE Trish	Australian Labor Party (NSW Branch)
KEIGHTLEY Gregory	Animal Justice Party
LAFFIN Owen	The Liberal Party of Australia, New South Wales Division
LIU Kingsley	The Greens NSW
MARSCHALL Richard	Sustainable Australia (NSW)
PHILLIPS Cameron	Christian Democratic Party (Fred Nile Group)
PIGOTT Mark	Keep Sydney Open Party

Candidates

Number registered: 7	Number nominated: 7
----------------------	---------------------

Election operations

Staffing

Election manager	1
Office assistants	41
Senior office assistants	7
Voting centre managers (including deputy VCMs)	33
Declaration vote issuing officers	45
Election officials	101
Total staff	228

Voting centres

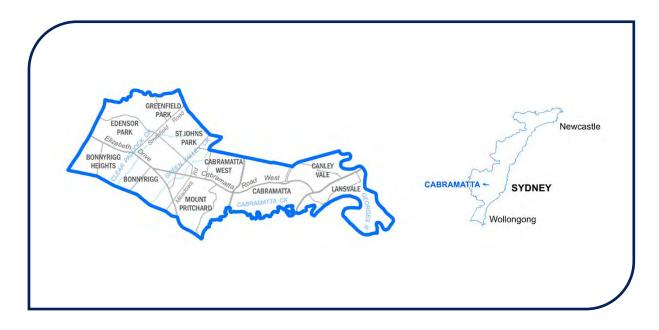
Early voting centres	4
Declared facilities	4
Election day voting centres	24

Election manager's office

• 136 Great Western Highway, Blaxland NSW 2774

- Blue Mountains election manager's office
- Katoomba
- Springwood
- Sydney Town Hall

Cabramatta



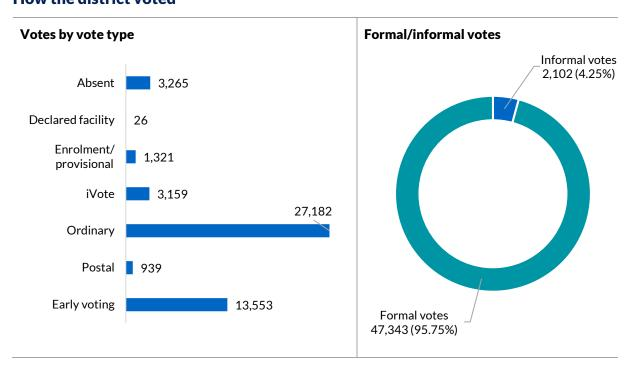
District summary

Successful candidate: LALICH Nick, Australian Labor Party (NSW Branch)

Enrolment: 54,991

Total votes: 49,445 **Formal:** 47,343 **Informal:** 2,102 **Formality:** 95.75%

How the district voted



Apparent failure to vote notices issued: 4,191

Apparent failure to vote notices issued as a percentage of the district electoral roll: 7.62%

JAMES Christopher	The Greens NSW	
LALICH Nick	Australian Labor Party (NSW Branch)	
LE Austin	The Liberal Party of Australia, New South Wales Division	
LE Dai	Independent	
VO Phuoc	Independent	

Candidates

Number registered: 5	Number nominated: 5
----------------------	---------------------

Election operations

Staffing

Election manager	1
Office assistants	61
Senior office assistants	7
Voting centre managers (including deputy VCMs)	30
Declaration vote issuing officers	61
Election officials	100
Total staff	260

Voting centres

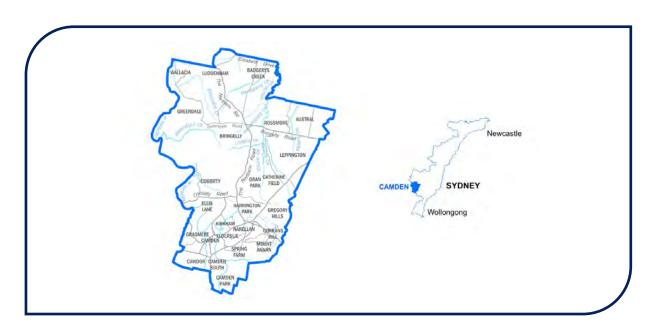
Early voting centres	4
Declared facilities	2
Election day voting centres	21

Election manager's office

• Unit 3, 169-173 Hume Highway, Cabramatta NSW 2166

- Cabramatta election manager's office
- Cabramatta
- Fairfield
- Sydney Town Hall

Camden



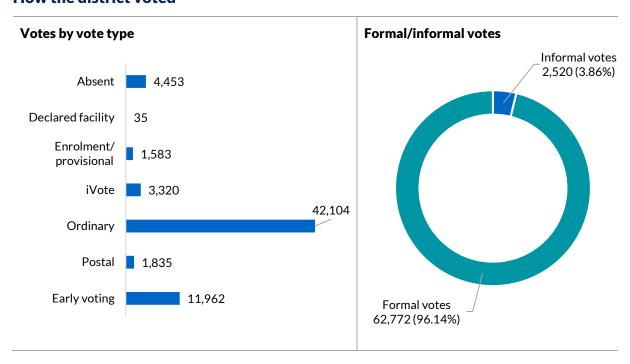
District summary

Successful candidate: SIDGREAVES Peter, The Liberal Party of Australia, New South Wales Division

Enrolment: 70,392

Total votes: 65,292 **Formal:** 62,772 **Informal:** 2,520 **Formality:** 96.14%

How the district voted



Apparent failure to vote notices issued: 4,149

Apparent failure to vote notices issued as a percentage of the district electoral roll: 5.89%

ARAGONA Daniel	Keep Sydney Open Party
CASEY Ben	Pauline Hanson's One Nation
QUINNELL Sally	Australian Labor Party (NSW Branch)
SAJN Danica	Sustainable Australia (NSW)
SIDGREAVES Peter	The Liberal Party of Australia, New South Wales Division
SIMPSON Andrew	Independent
STEWART Karen	The Greens NSW

Candidates

Number registered: 7	Number nominated: 7
----------------------	---------------------

Election operations

Staffing

Election manager	1
Office assistants	46
Senior office assistants	6
Voting centre managers (including deputy VCMs)	44
Declaration vote issuing officers	96
Election officials	157
Total staff	350

Voting centres

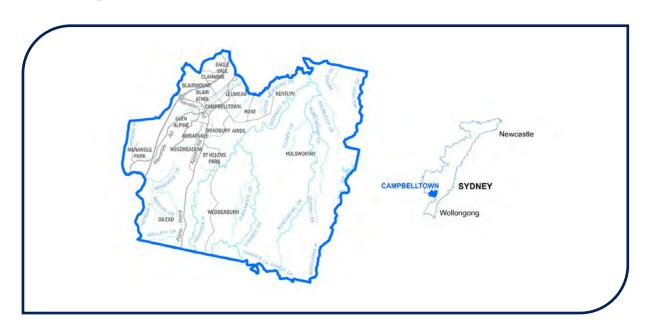
Early voting centres	3
Declared facilities	3
Election day voting centres	28

Election manager's office

• Camden Civic Centre, 40 Oxley Street, Camden NSW 2570

- Camden election manager's office
- Mount Annan
- Sydney Town Hall

Campbelltown



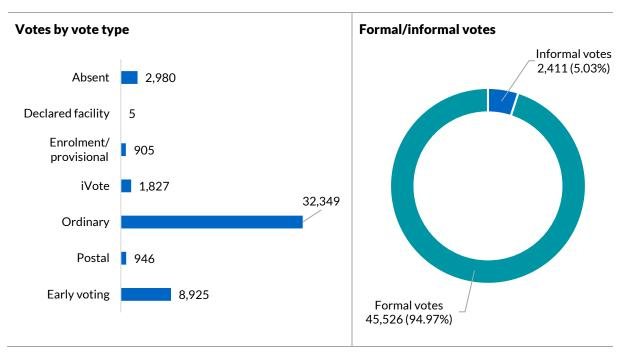
District summary

Successful candidate: WARREN Greg, Australian Labor Party (NSW Branch)

Enrolment: 54,579

Total votes: 47,937 **Formal:** 45,526 **Informal:** 2,411 **Formality:** 94.97%

How the district voted



Apparent failure to vote notices issued: 5,034

Apparent failure to vote notices issued as a percentage of the district electoral roll: 9.22%

CLARK Michael	Sustainable Australia (NSW)
GENT James	Christian Democratic Party (Fred Nile Group)
MUNRO Riley	The Liberal Party of Australia, New South Wales Division
O'SULLIVAN Martin	Keep Sydney Open Party
RIVERA Jayden	The Greens NSW
STELLINO Matthew	Animal Justice Party
WARREN Greg	Australian Labor Party (NSW Branch)

Candidates

Number registered: 7	Number nominated: 7
ramber registered.	Transcriber nerminatear,

Election operations

Staffing

Election manager	1
Office assistants	33
Senior office assistants	6
Voting centre managers (including deputy VCMs)	34
Declaration vote issuing officers	55
Election officials	113
Total staff	242

Voting centres

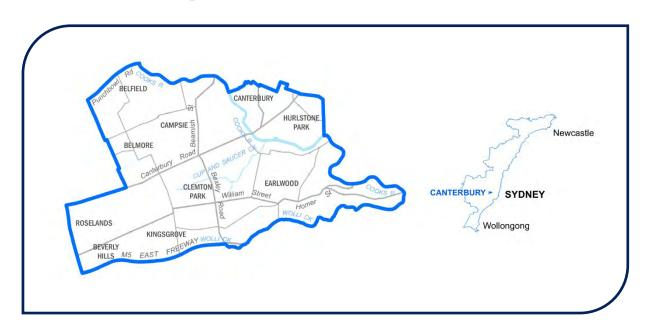
Early voting centres	2
Declared facilities	1
Election day voting centres	24

Election manager's office

• 91 Queen Street, Campbelltown NSW 2560

- Campbelltown election manager's office
- Sydney Town Hall

Canterbury



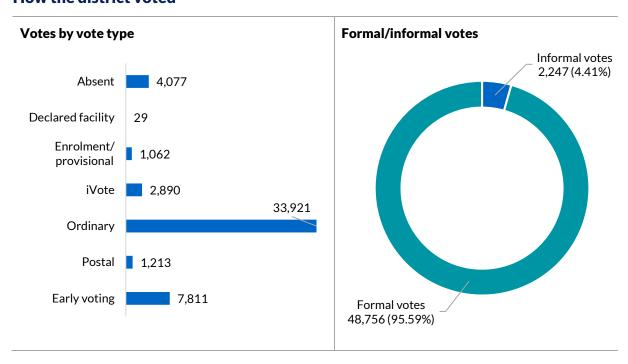
District summary

Successful candidate: COTSIS Sophie, Australian Labor Party (NSW Branch)

Enrolment: 57,164

Total votes: 51,003 **Formal:** 48,756 **Informal:** 2,247 **Formality:** 95.59%

How the district voted



Apparent failure to vote notices issued: 4,008

Apparent failure to vote notices issued as a percentage of the district electoral roll: 7.01%

COTSIS Sophie	Australian Labor Party (NSW Branch)
EISLER Linda	The Greens NSW
FIGUEIRA Fatima	Christian Democratic Party (Fred Nile Group)
HARRISON Matt	The Liberal Party of Australia, New South Wales Division

Candidates

Number registered: 4	Number nominated: 4
----------------------	---------------------

Election operations

Staffing

Election manager	1
Office assistants	26
Senior office assistants	6
Voting centre managers (including deputy VCMs)	34
Declaration vote issuing officers	71
Election officials	128
Total staff	266

Voting centres

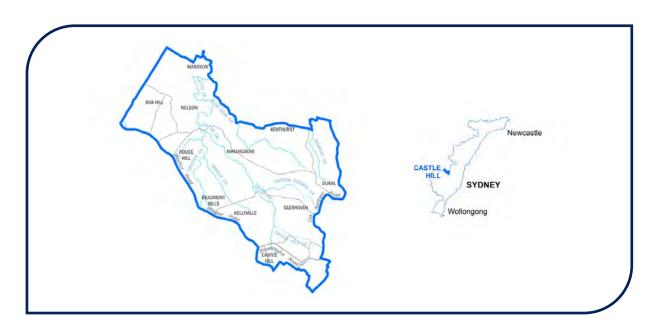
Early voting centres	3
Declared facilities	2
Election day voting centres	22

Election manager's office

• Shop 1A, 1B, 1C, 352 Canterbury Road, Canterbury NSW 2193

- Canterbury election manager's office
- Lakemba
- Sydney Town Hall

Castle Hill



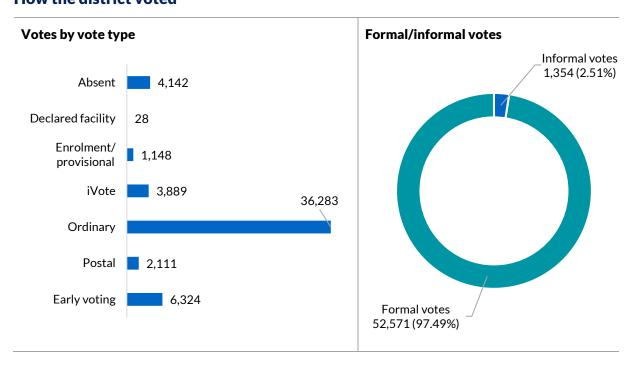
District summary

Successful candidate: WILLIAMS Raymond, The Liberal Party of Australia, New South Wales Division

Enrolment: 58,240

Total votes: 53,925 **Formal:** 52,571 **Informal:** 1,354 **Formality:** 97.49%

How the district voted



Apparent failure to vote notices issued: 3,221

Apparent failure to vote notices issued as a percentage of the district electoral roll: 5.53%

WILLIAMS Raymond	The Liberal Party of Australia, New South Wales Division
KUIPERS Herman	Sustainable Australia (NSW)
FIELD David	The Greens NSW
AGER David	Australian Labor Party (NSW Branch)

Candidates

Number registered: 5	Number nominated: 4
----------------------	---------------------

Election operations

Staffing

Election manager	1
Office assistants	47
Senior office assistants	6
Voting centre managers (including deputy VCMs)	33
Declaration vote issuing officers	62
Election officials	117
Total staff	266

Voting centres

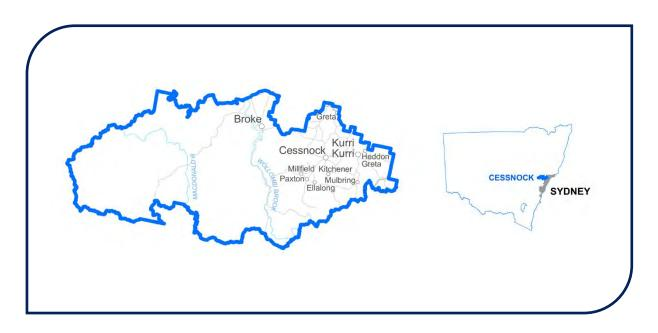
Early voting centres	2
Declared facilities	1
Election day voting centres	21

Election manager's office

• Shop 1, 269 Old Northern Road, Castle Hill NSW 2154

- Castle Hill election manager's office
- Sydney Town Hall

Cessnock

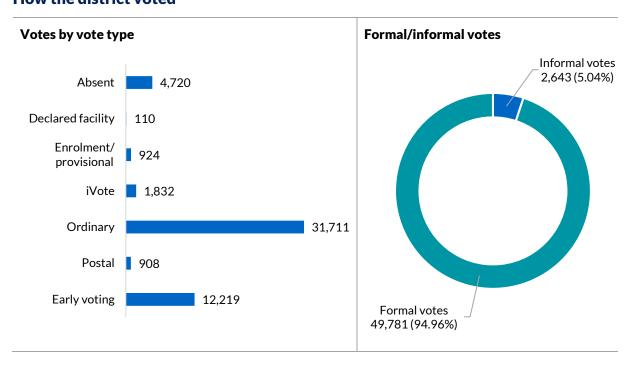


District summary

Successful candidate: BARR Clayton, Country Labor Party

Enrolment: 58,268

How the district voted



Apparent failure to vote notices issued: 4,385

Apparent failure to vote notices issued as a percentage of the district electoral roll: 7.53%

ANGUS Josh	National Party of Australia - NSW
BARR Clayton	Country Labor Party
MURRAY Janet	The Greens NSW
PARKER Chris	Animal Justice Party
RUSSELL Steve	Sustainable Australia (NSW)

Candidates

Number registered: 5 Number nominated: 5
--

Election operations

Staffing

Election manager	1
Office assistants	26
Senior office assistants	6
Voting centre managers (including deputy VCMs)	38
Declaration vote issuing officers	55
Election officials	108
Total staff	234

Voting centres

Early voting centres	3
Declared facilities	6
Election day voting centres	31

Election manager's office

• Suite 2, 201 Vincent Street, Cessnock NSW 2325

- Cessnock election manager's office
- Kurri Kurri
- Sydney Town Hall

Charlestown



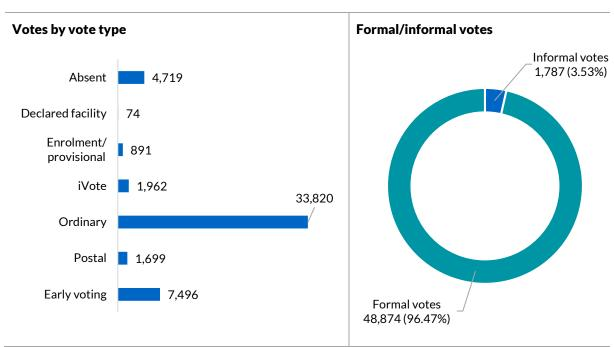
District summary

Successful candidate: HARRISON Jodie, Australian Labor Party (NSW Branch)

Enrolment: 55,720

Total votes: 50,661 **Formal:** 48,874 **Informal:** 1,787 **Formality:** 96.47%

How the district voted



Apparent failure to vote notices issued: 3,372

Apparent failure to vote notices issued as a percentage of the district electoral roll: 6.05%

BARRIE Jennifer	The Liberal Party of Australia, New South Wales Division
DOYLE Therese	The Greens NSW
	A
HARRISON Jodie	Australian Labor Party (NSW Branch)

Candidates

Number registered: 4 Nur	nber nominated: 4
--------------------------	-------------------

Election operations

Staffing

Election manager	1
Office assistants	26
Senior office assistants	6
Voting centre managers (including deputy VCMs)	35
Declaration vote issuing officers	52
Election officials	113
Total staff	233

Voting centres

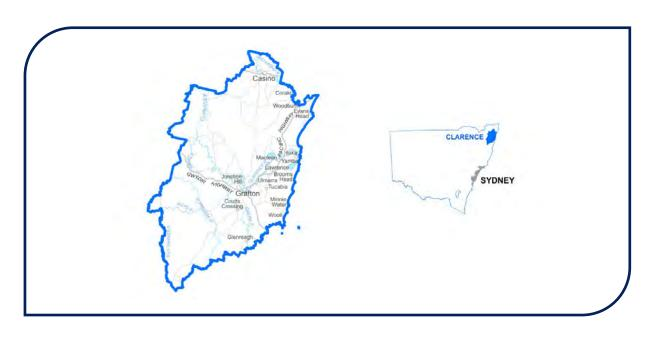
Early voting centres	3
Declared facilities	4
Election day voting centres	25

Election manager's office

• Suite 7, Ground Floor, 29 Smith Street, Charlestown NSW 2290

- Charlestown election manager's office
- Newcastle
- Sydney Town Hall

Clarence



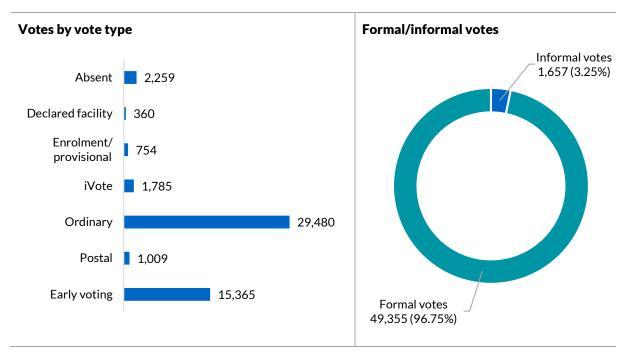
District summary

Successful candidate: GULAPTIS Chris, National Party of Australia - NSW

Enrolment: 56,859

Total votes: 51,012 **Formal:** 49,355 **Informal:** 1,657 **Formality:** 96.75%

How the district voted



Apparent failure to vote notices issued: 4,551

Apparent failure to vote notices issued as a percentage of the district electoral roll: 8.00%

CANSDELL Steve	Shooters, Fishers and Farmers Party (NSW) Incorporated
CLANCY Gregory	The Greens NSW
GILBERT Trent	Country Labor Party
GULAPTIS Chris	National Party of Australia - NSW
KOTIS Thom	Sustainable Australia (NSW)
NOVAK Debrah	Independent

Candidates

Number registered: 6	Number nominated: 6
----------------------	---------------------

Election operations

Staffing

Election manager	1
Office assistants	56
Senior office assistants	9
Voting centre managers (including deputy VCMs)	47
Declaration vote issuing officers	33
Election officials	105
Total staff	251

Voting centres

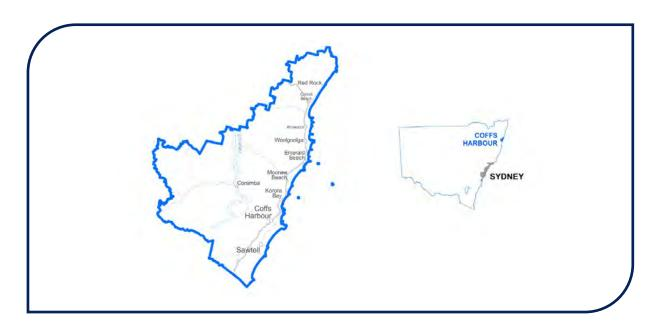
Early voting centres	5
Declared facilities	12
Election day voting centres	41

Election manager's office

• Suite 2, 4-10 King Street, Grafton NSW 2460

- Casino
- Clarence election manager's office
- Evans Head
- Maclean
- Sydney Town Hall

Coffs Harbour



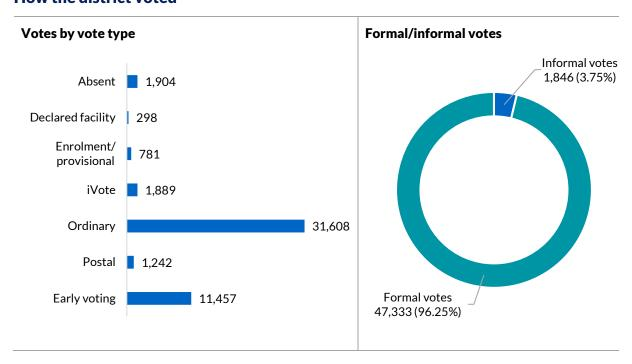
District summary

Successful candidate: SINGH Gurmesh, National Party of Australia - NSW

Enrolment: 55,338

Total votes: 49,179 **Formal:** 47,333 **Informal:** 1,846 **Formality:** 96.25%

How the district voted



Apparent failure to vote notices issued: 4,410

Apparent failure to vote notices issued as a percentage of the district electoral roll: 7.97%

CASSELL Jonathan	The Greens NSW
DAVIDSON Stuart	Shooters, Fishers and Farmers Party (NSW) Incorporated
JUDGE Tony	Country Labor Party
LEONARD Ann	Independent
MARCHANT Robyn	Animal Justice Party
RENET Gregory	Liberal Democratic Party
SINGH Gurmesh	National Party of Australia - NSW
TOWNLEY Sally	Independent

Candidates

Number registered: 8	Number nominated: 8
----------------------	---------------------

Election operations

Staffing

Election manager	1
Office assistants	67
Senior office assistants	5
Voting centre managers (including deputy VCMs)	36
Declaration vote issuing officers	42
Election officials	110
Total staff	261

Voting centres

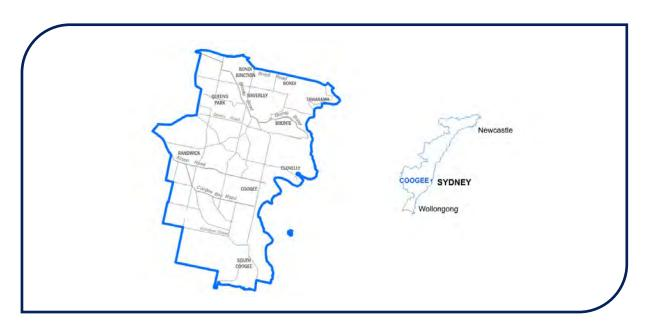
Early voting centres	2
Declared facilities	8
Election day voting centres	24

Election manager's office

• Norm Jordan Pavilion, Coffs Harbour Showground, 123 Pacific Highway Coffs Harbour NSW 2450

- Coffs Harbour election manager's office
- Sydney Town Hall

Coogee



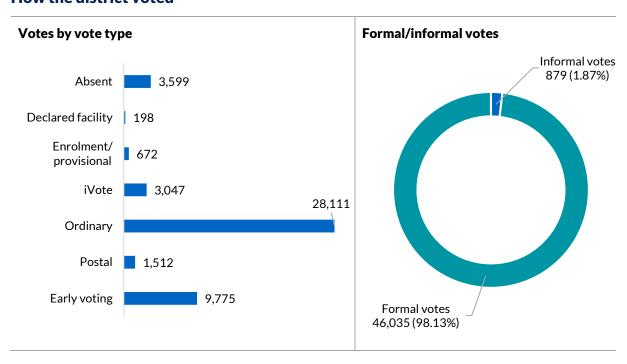
District summary

Successful candidate: O'NEILL Marjorie, Australian Labor Party (NSW Branch)

Enrolment: 55,037

Total votes: 46,914 **Formal:** 46,035 **Informal:** 879 **Formality:** 98.13%

How the district voted



Apparent failure to vote notices issued: 5,154

Apparent failure to vote notices issued as a percentage of the district electoral roll: 9.36%

GARROD Simon	Animal Justice Party
MURRAY Lluisa	Sustainable Australia (NSW)
NOTLEY-SMITH Bruce	The Liberal Party of Australia, New South Wales Division
O'BRIEN Ciaran	The Small Business Party
O'DONOGHUE Joseph	Keep Sydney Open Party
O'NEILL Marjorie	Australian Labor Party (NSW Branch)
SHUREY Lindsay	The Greens NSW
TURNBULL Josh	Shooters, Fishers and Farmers Party (NSW) Incorporated
	· · · · · · · · · · · · · · · · · · ·

Candidates

Number registered: 8	Number nominated: 8
----------------------	---------------------

Election operations

Staffing

Election manager	1
Office assistants	31
Senior office assistants	6
Voting centre managers (including deputy VCMs)	34
Declaration vote issuing officers	75
Election officials	103
Total staff	250

Voting centres

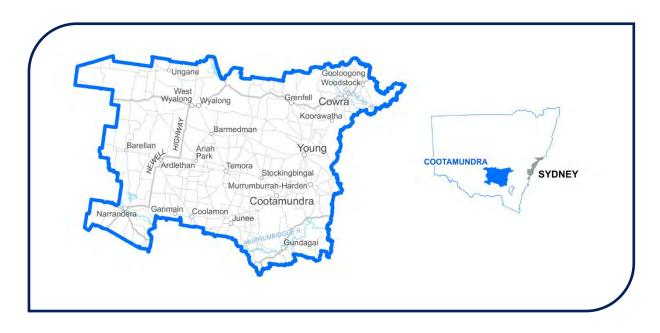
Early voting centres	3
Declared facilities	9
Election day voting centres	22

Election manager's office

• 22-24 Belmore Road, Randwick NSW 2031

- Bondi Junction
- Coogee election manager's office
- Sydney Town Hall

Cootamundra



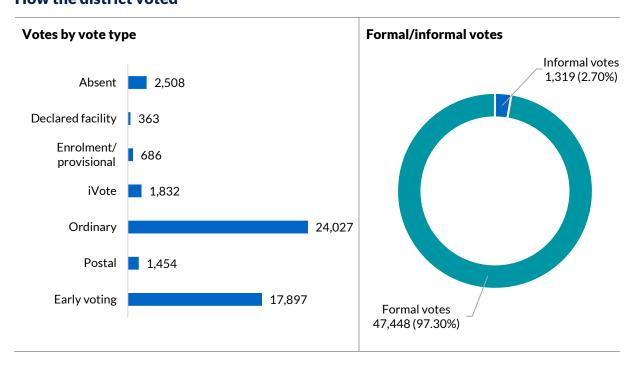
District summary

Successful candidate: COOKE Steph, National Party of Australia - NSW

Enrolment: 53,474

Total votes: 48,767 Formal: 47,448 Informal: 1,319 Formality: 97.30%

How the district voted



Apparent failure to vote notices issued: 3,338

Apparent failure to vote notices issued as a percentage of the district electoral roll: 6.24%

COOKE Steph	National Party of Australia - NSW
COSTELLO Joseph	Sustainable Australia (NSW)
DOUGLASS Mark	Country Labor Party
PASSLOW Jeffrey	The Greens NSW
SALEAM Jim	
STADTMILLER Matthew	Shooters, Fishers and Farmers Party (NSW) Incorporated

Candidates

Number registered: 7	Number nominated: 6
----------------------	---------------------

Election operations

Staffing

Election manager	1
Office assistants	93
Senior office assistants	11
Voting centre managers (including deputy VCMs)	51
Declaration vote issuing officers	31
Election officials	106
Total staff	293

Voting centres

Early voting centres	8
Declared facilities	20
Election day voting centres	47

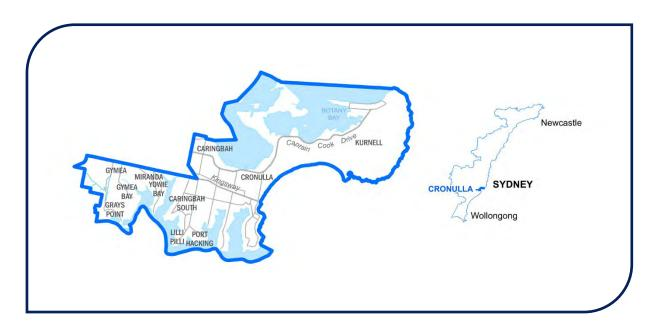
Election manager's office

• 5/244 Hoskins Street, Temora NSW 2666

- Cootamundra election manager's office
- Cowra
- Narrandera
- West Wyalong

- Cootamundra
- Junee
- Sydney Town Hall
- Young

Cronulla



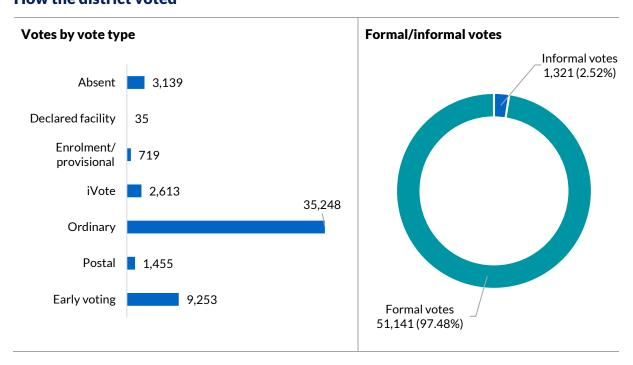
District summary

Successful candidate: SPEAKMAN Mark, The Liberal Party of Australia, New South Wales Division

Enrolment: 57,275

Total votes: 52,462 **Formal:** 51,141 **Informal:** 1,321 **Formality:** 97.48%

How the district voted



Apparent failure to vote notices issued: 2,829

Apparent failure to vote notices issued as a percentage of the district electoral roll: 4.94%

SPEAKMAN Mark	The Liberal Party of Australia, New South Wales Division
MORAN Richard	Sustainable Australia (NSW)
FARHART Teressa	Australian Labor Party (NSW Branch)
DOIG Jon	The Greens NSW
BURRIEL Phillip	Keep Sydney Open Party

Candidates

Number registered: 5	Number nominated: 5
----------------------	---------------------

Election operations

Staffing

Election manager	1
Office assistants	46
Senior office assistants	8
Voting centre managers (including deputy VCMs)	32
Declaration vote issuing officers	52
Election officials	114
Total staff	253

Voting centres

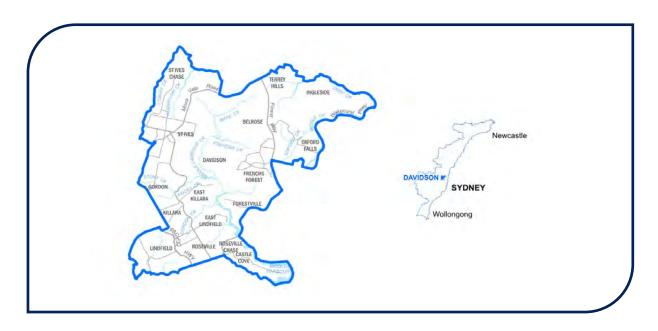
Early voting centres	5
Declared facilities	1
Election day voting centres	21

Election manager's office

• 49B Captain Cook Drive, Caringbah NSW 2229

- Cronulla election manager's office
- Cronulla
- Miranda
- Sutherland
- Sydney Town Hall

Davidson



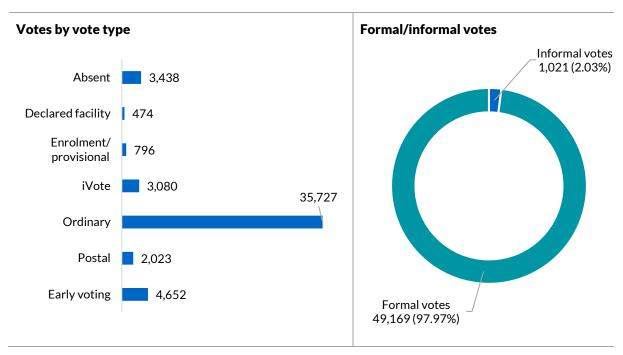
District summary

Successful candidate: O'DEA Jonathan, The Liberal Party of Australia, New South Wales Division

Enrolment: 54,940

Total votes: 50,190 **Formal:** 49,169 **Informal:** 1,021 **Formality:** 97.97%

How the district voted



Apparent failure to vote notices issued: 2,385

Apparent failure to vote notices issued as a percentage of the district electoral roll: 4.34%

DAVIS Felicity	The Greens NSW
MOLLOY Stephen	Sustainable Australia (NSW)
O'DEA Jonathan	The Liberal Party of Australia, New South Wales Division
SHTEYMAN Jacob	Keep Sydney Open Party
VON BORNEMANN Joe	Australian Labor Party (NSW Branch)

Candidates

Number registered: 5 Number nominated: 5
--

Election operations

Staffing

Election manager	1
Office assistants	48
Senior office assistants	8
Voting centre managers (including deputy VCMs)	37
Declaration vote issuing officers	54
Election officials	111
Total staff	259

Voting centres

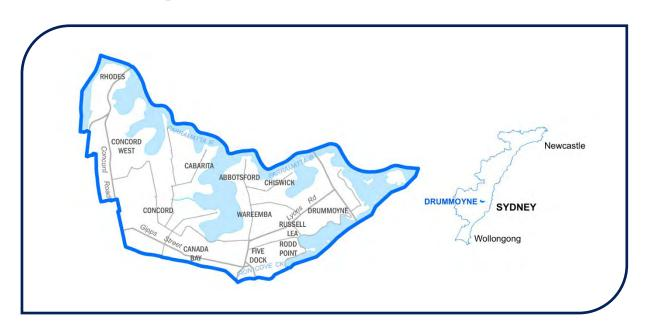
Early voting centres	4
Declared facilities	6
Election day voting centres	25

Election manager's office

• G05, 15,16, 17, 169-177 Mona Vale Road, St Ives NSW 2075

- Davidson election manager's office
- Frenchs Forest
- Gordon
- Sydney Town Hall

Drummoyne



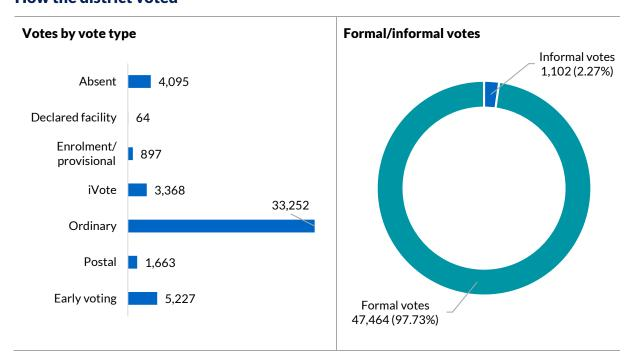
District summary

Successful candidate: SIDOTI John, The Liberal Party of Australia, New South Wales Division

Enrolment: 53,969

Total votes: 48,566 **Formal:** 47,464 **Informal:** 1,102 **Formality:** 97.73%

How the district voted



Apparent failure to vote notices issued: 3,334

Apparent failure to vote notices issued as a percentage of the district electoral roll: 6.18%

HORE Tom	Australian Labor Party (NSW Branch)
JAGO Charles	The Greens NSW
ROBERTS David	Keep Sydney Open Party
SAIDI Maurice	Animal Justice Party
SIDOTI John	The Liberal Party of Australia, New South Wales Division

Candidates

Number registered: 5	Number nominated: 5
----------------------	---------------------

Election operations

Staffing

Election manager	1
Office assistants	35
Senior office assistants	7
Voting centre managers (including deputy VCMs)	31
Declaration vote issuing officers	54
Election officials	118
Total staff	246

Voting centres

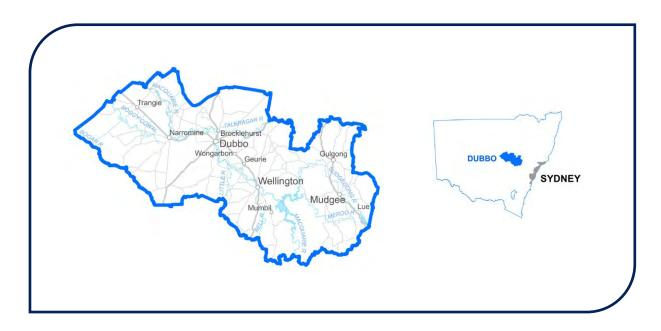
Early voting centres	3
Declared facilities	5
Election day voting centres	18

Election manager's office

• Shops 2,3 & 4, 150 - 158 Victoria Road, Drummoyne NSW 2047

- Drummoyne election manager's office
- Rhodes
- Sydney Town Hall

Dubbo



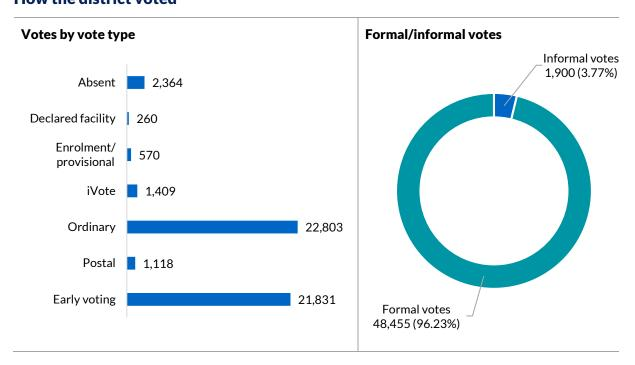
District summary

Successful candidate: SAUNDERS Dugald, National Party of Australia - NSW

Enrolment: 55,962

Total votes: 50,355 **Formal:** 48,455 **Informal:** 1,900 **Formality:** 96.23%

How the district voted



Apparent failure to vote notices issued: 4,180

Apparent failure to vote notices issued as a percentage of the district electoral roll: 7.47%

COTTERILL Joanne	Flux NSW
DICKERSON Mathew	Independent
LAWRENCE Stephen	Country Labor Party
PRYOR Rod	The Greens NSW
QUEALY Lara	Shooters, Fishers and Farmers Party (NSW) Incorporated
SALTER April	Australian Conservatives (NSW)
SAUNDERS Dugald	National Party of Australia - NSW

Candidates

Number registered: 7	Number nominated: 7
ramber registered.	Transcriber nerminatear,

Election operations

Staffing

Election manager	1
Office assistants	55
Senior office assistants	8
Voting centre managers (including deputy VCMs)	31
Declaration vote issuing officers	39
Election officials	85
Total staff	219

Voting centres

Early voting centres	5
Declared facilities	13
Election day voting centres	25

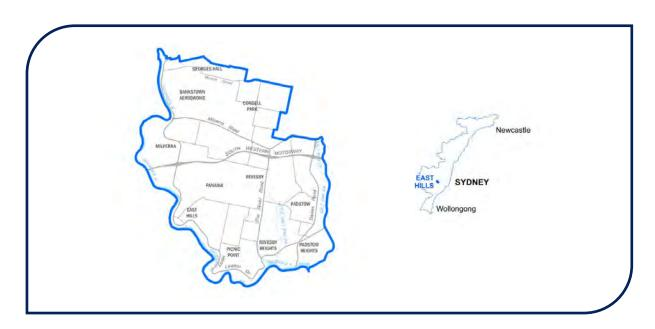
Election manager's office

• Shop 2, 70 Talbragar Street, Dubbo NSW 2830

- Dubbo election manager's office
- Narromine
- Wellington

- Mudgee
- Sydney Town Hall

East Hills



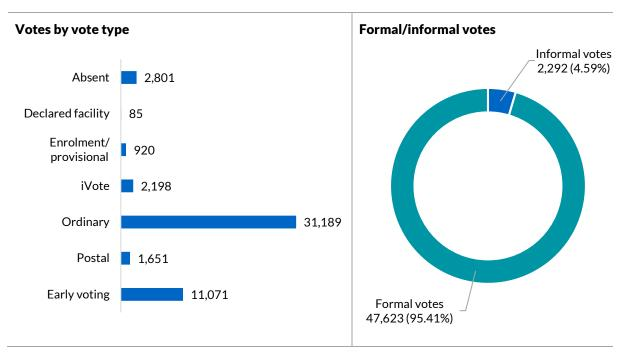
District summary

Successful candidate: LINDSAY Wendy, The Liberal Party of Australia, New South Wales Division

Enrolment: 55,144

Total votes: 49,915 **Formal:** 47,623 **Informal:** 2,292 **Formality:** 95.41%

How the district voted



Apparent failure to vote notices issued: 3,372

Apparent failure to vote notices issued as a percentage of the district electoral roll: 6.11%

BARNES Heather	Animal Justice Party
BROGAN Chris	Independent
BUTT Owen	Christian Democratic Party (Fred Nile Group)
LINDSAY Wendy	The Liberal Party of Australia, New South Wales Division
MADDOCK Lisa	Keep Sydney Open Party
MURPHY Cameron	Australian Labor Party (NSW Branch)
VIRAGO Suzan	The Greens NSW
	· ·

Candidates

Number registered: 8	Number nominated: 7
----------------------	---------------------

Election operations

Staffing

Election manager	1
Office assistants	30
Senior office assistants	7
Voting centre managers (including deputy VCMs)	33
Declaration vote issuing officers	46
Election officials	105
Total staff	222

Voting centres

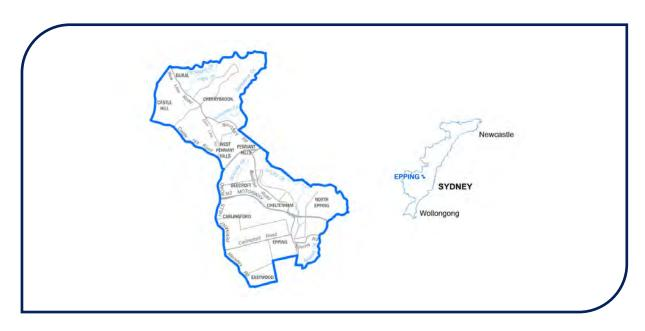
Early voting centres	4
Declared facilities	4
Election day voting centres	22

Election manager's office

• 4/42-50 Violet Street, Revesby NSW 2212

- Bankstown
- East Hills election manager's office
- Revesby
- Sydney Town Hall

Epping



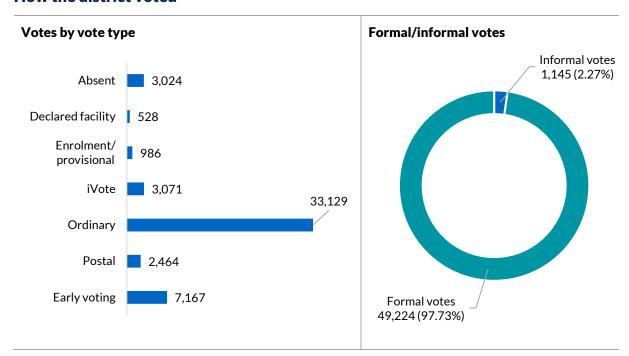
District summary

Successful candidate: PERROTTET Dominic, The Liberal Party of Australia, New South Wales Division

Enrolment: 54,489

Total votes: 50,369 **Formal:** 49,224 **Informal:** 1,145 **Formality:** 97.73%

How the district voted



Apparent failure to vote notices issued: 2,325

Apparent failure to vote notices issued as a percentage of the district electoral roll: 4.27%

LYNDON Samuel	Keep Sydney Open Party
MARGAN Simon	The Greens NSW
MASCARENHAS Alan	Australian Labor Party (NSW Branch)
PERROTTET Dominic	The Liberal Party of Australia, New South Wales Division
WATERSON Victor	Independent

Candidates

Number registered: 5	Number nominated: 5
----------------------	---------------------

Election operations

Staffing

Election manager	1
Office assistants	22
Senior office assistants	6
Voting centre managers (including deputy VCMs)	32
Declaration vote issuing officers	54
Election officials	112
Total staff	227

Voting centres

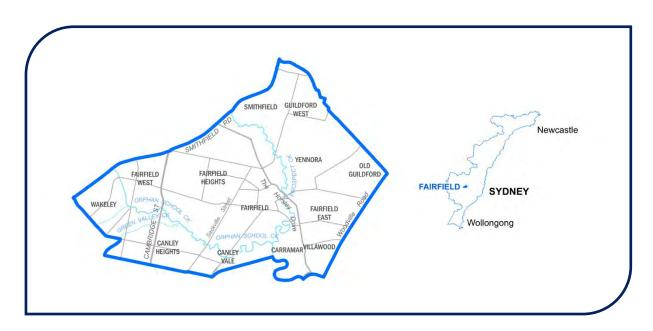
Early voting centres	3
Declared facilities	9
Election day voting centres	22

Election manager's office

• Suite 3.01, 16-18 Bridge Street, Epping NSW 2121

- Castle Hill
- Epping election manager's office
- Sydney Town Hall

Fairfield



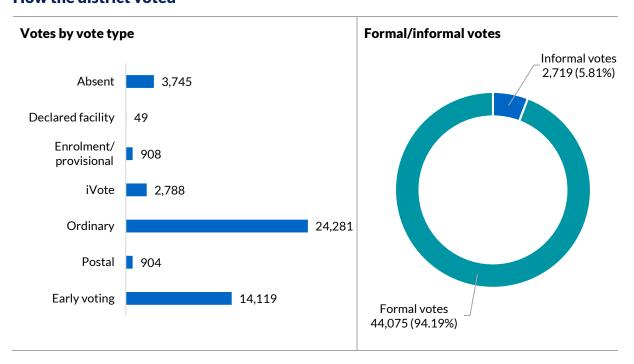
District summary

Successful candidate: ZANGARI Guy, Australian Labor Party (NSW Branch)

Enrolment: 53,676

Total votes: 46,794 **Formal:** 44,075 **Informal:** 2,719 **Formality:** 94.19%

How the district voted



Apparent failure to vote notices issued: 4,946

Apparent failure to vote notices issued as a percentage of the district electoral roll: 9.21%

ZANGARI Guy	Australian Labor Party (NSW Branch)
YOUKHANA Sabah (Sam)	The Liberal Party of Australia, New South Wales Division
O'NEILL Astrid	The Greens NSW
GEORGIS Sam	Christian Democratic Party (Fred Nile Group)

Candidates

Number registered: 5	Number nominated: 4
----------------------	---------------------

Election operations

Staffing

Election manager	1
Office assistants	44
Senior office assistants	6
Voting centre managers (including deputy VCMs)	33
Declaration vote issuing officers	48
Election officials	94
Total staff	226

Voting centres

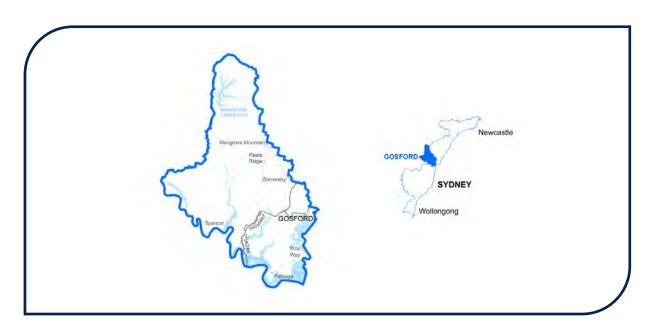
Early voting centres	3
Declared facilities	2
Election day voting centres	21

Election manager's office

• 33-35 Ware Street, Fairfield NSW 2165

- Cabramatta
- Fairfield election manager's office
- Sydney Town Hall

Gosford



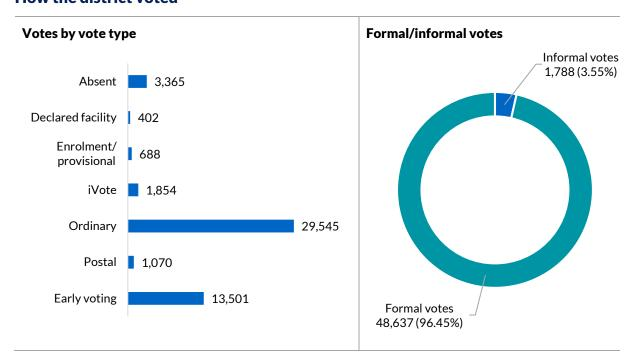
District summary

Successful candidate: TESCH Liesl, Australian Labor Party (NSW Branch)

Enrolment: 56,435

Total votes: 50,425 **Formal:** 48,637 **Informal:** 1,788 **Formality:** 96.45%

How the district voted



Apparent failure to vote notices issued: 3,913

Apparent failure to vote notices issued as a percentage of the district electoral roll: 6.93%

TESCH Liesl	Australian Labor Party (NSW Branch)
SINGER Judy	Sustainable Australia (NSW)
MURPHY Patrick	Animal Justice Party
MORRIS Hillary	The Greens NSW
FREEMAN Larry	Shooters, Fishers and Farmers Party (NSW) Incorporated
DENGATE Susan	The Liberal Party of Australia, New South Wales Division

Candidates

Number registered: 6	Number nominated: 6
----------------------	---------------------

Election operations

Staffing

Election manager	1
Office assistants	55
Senior office assistants	9
Voting centre managers (including deputy VCMs)	35
Declaration vote issuing officers	50
Election officials	96
Total staff	246

Voting centres

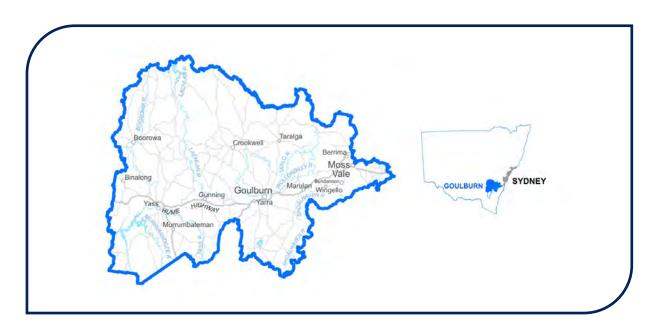
Early voting centres	4
Declared facilities	9
Election day voting centres	27

Election manager's office

• Suites 23 & 24, Ground Floor, 237 Mann Street, Gosford NSW 2250

- Erina
- Gosford election manager's office
- Sydney Town Hall
- Woy Woy

Goulburn



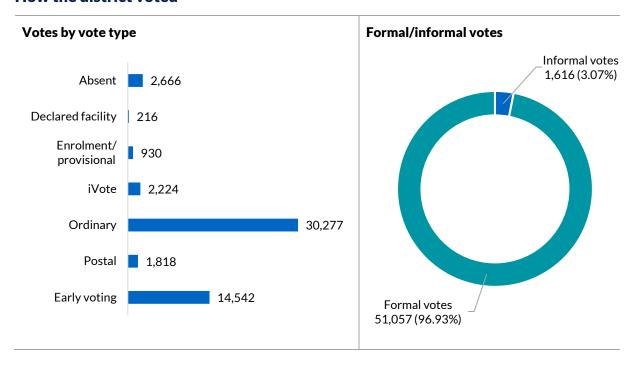
District summary

Successful candidate: TUCKERMAN Wendy, The Liberal Party of Australia, New South Wales Division

Enrolment: 57,564

Total votes: 52,673 **Formal:** 51,057 **Informal:** 1,616 **Formality:** 96.93%

How the district voted



Apparent failure to vote notices issued: 3,292

Apparent failure to vote notices issued as a percentage of the district electoral roll: 5.72%

ECKER Saan	The Greens NSW
KEENAN Tracey	Animal Justice Party
McCRAE Dean	Liberal Democratic Party
ORCHARD Richard	Pauline Hanson's One Nation
STEPHENS Ursula	Country Labor Party
TUCKERMAN Wendy	The Liberal Party of Australia, New South Wales Division
WOOD Andy	Shooters, Fishers and Farmers Party (NSW) Incorporated

Candidates

Number registered: 7	Number nominated: 7
ramber registered.	Transcriber nerminatear,

Election operations

Staffing

Election manager	1
Office assistants	40
Senior office assistants	7
Voting centre managers (including deputy VCMs)	45
Declaration vote issuing officers	49
Election officials	98
Total staff	240

Voting centres

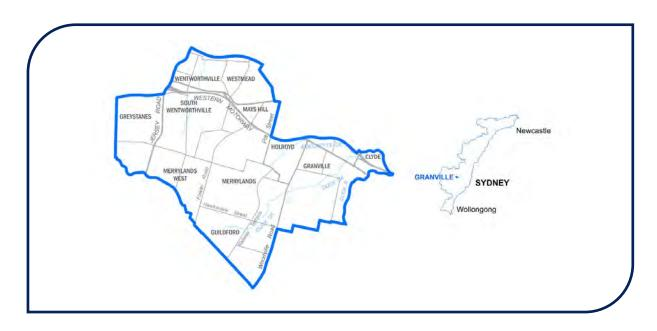
Early voting centres	4
Declared facilities	12
Election day voting centres	40

Election manager's office

• Shop 4, 238 Sloane Street, Goulburn NSW 2580

- Goulburn election manager's office
- Mittagong
- Sydney Town Hall
- Yass

Granville

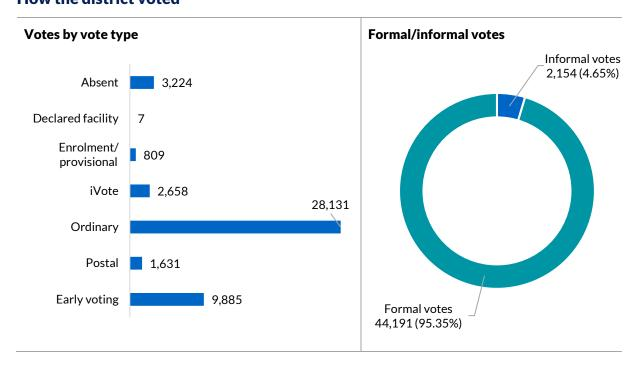


District summary

Successful candidate: FINN Julia, Australian Labor Party (NSW Branch)

Enrolment: 53,545

How the district voted



Apparent failure to vote notices issued: 4,638

Apparent failure to vote notices issued as a percentage of the district electoral roll: 8.66%

CHARAF Abdul	Independent
FINN Julia	Australian Labor Party (NSW Branch)
HARRIS Linda	
ISSA Tony	The Liberal Party of Australia, New South Wales Division
LAXMANALAL Rohan	Animal Justice Party
LOPEZ Steven	Independent
PIPER Keith	Christian Democratic Party (Fred Nile Group)
PROCIV Benjamin	The Greens NSW
	The state of the s

Candidates

Number registered: 8	Number nominated: 8
----------------------	---------------------

Election operations

Staffing

Election manager	1
Office assistants	57
Senior office assistants	7
Voting centre managers (including deputy VCMs)	37
Declaration vote issuing officers	72
Election officials	108
Total staff	282

Voting centres

Early voting centres	4
Declared facilities	1
Election day voting centres	28

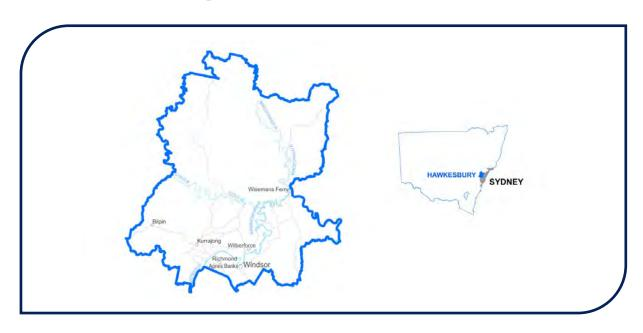
Election manager's office

• Shop 1, Merrylands Court, 249 Merrylands Road Merrylands NSW 2162

- Granville election manager's office
- Parramatta

- Greystanes
- Sydney Town Hall

Hawkesbury

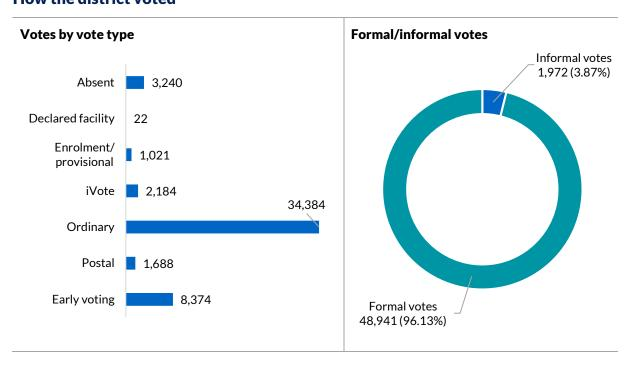


District summary

Successful candidate: PRESTON Robyn, The Liberal Party of Australia, New South Wales Division

Enrolment: 55,753

How the district voted



Apparent failure to vote notices issued: 3,384

Apparent failure to vote notices issued as a percentage of the district electoral roll: 6.07%

BOWYER Marie-Jeanne	Independent
CARREY Elissa	Sustainable Australia (NSW)
COOGANS Sarah	Animal Justice Party
COSTI Perran	Keep Sydney Open Party
DJURIC Shane	Shooters, Fishers and Farmers Party (NSW) Incorporated
DOGRAMACI Eddie	Independent
PRESTON Robyn	The Liberal Party of Australia, New South Wales Division
REYNOLDS Peter	Australian Labor Party (NSW Branch)
WHEELER Danielle	The Greens NSW

Candidates

Number registered: 9	Number nominated: 9
----------------------	---------------------

Election operations

Staffing

Election manager	1
Office assistants	34
Senior office assistants	6
Voting centre managers (including deputy VCMs)	43
Declaration vote issuing officers	47
Election officials	119
Total staff	250

Voting centres

Early voting centres	3
Declared facilities	1
Election day voting centres	36

Election manager's office

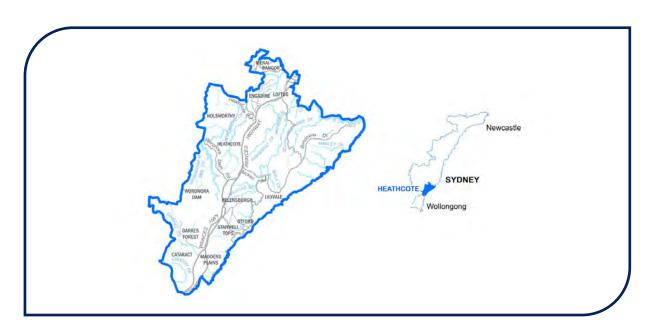
• Shop 1-3/485 George Street & Shop 1-2/483 George Street, South Windsor NSW 2756

Early voting centre locations

- Hawkesbury election manager's office
 Richmond

Sydney Town Hall

Heathcote



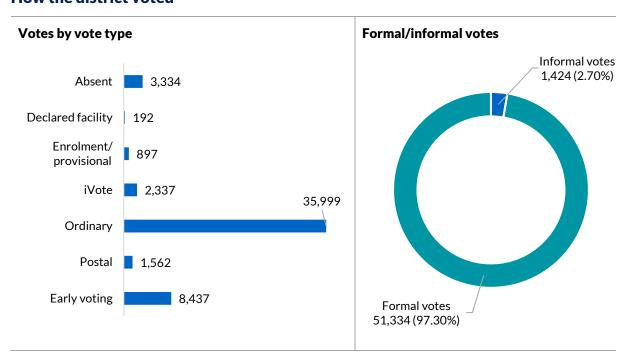
District summary

Successful candidate: EVANS Lee, The Liberal Party of Australia, New South Wales Division

Enrolment: 56,158

Total votes: 52,758 **Formal:** 51,334 **Informal:** 1,424 **Formality:** 97.30%

How the district voted



Apparent failure to vote notices issued: 2,248

Apparent failure to vote notices issued as a percentage of the district electoral roll: 4.00%

ASPEY James	Animal Justice Party
EVANS Lee	The Liberal Party of Australia, New South Wales Division
MCMANUS Joel	Shooters, Fishers and Farmers Party (NSW) Incorporated
SHAKESPEARE Mitchell	The Greens NSW
STUART Maryanne	Australian Labor Party (NSW Branch)

Candidates

Number registered: 5	Number nominated: 5
----------------------	---------------------

Election operations

Staffing

Election manager	1
Office assistants	38
Senior office assistants	8
Voting centre managers (including deputy VCMs)	37
Declaration vote issuing officers	52
Election officials	122
Total staff	258

Voting centres

Early voting centres	4
Declared facilities	6
Election day voting centres	28

Election manager's office

• Shop 2, 9-15 East Parade, Sutherland NSW 2232

- Heathcote election manager's office
- Menai
- Miranda
- Sydney Town Hall

Heffron



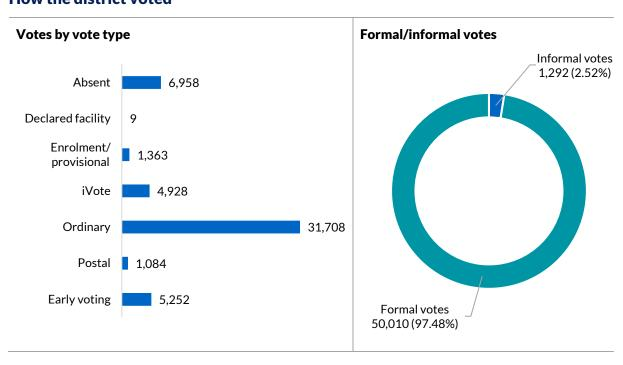
District summary

Successful candidate: HOENIG Ron, Australian Labor Party (NSW Branch)

Enrolment: 60,576

Total votes: 51,302 **Formal:** 50,010 **Informal:** 1,292 **Formality:** 97.48%

How the district voted



Apparent failure to vote notices issued: 6,293

Apparent failure to vote notices issued as a percentage of the district electoral roll: 10.39%

ANDRUSKA Alexander	The Liberal Party of Australia, New South Wales Division
CHAPPLE Kym	The Greens NSW
DELLO-IACOVO Michael	Animal Justice Party
HOENIG Ron	Australian Labor Party (NSW Branch)
RYAN Chris	Keep Sydney Open Party

Candidates

Number registered: 5 Number nominated: 5
--

Election operations

Staffing

Election manager	1
Office assistants	33
Senior office assistants	6
Voting centre managers (including deputy VCMs)	36
Declaration vote issuing officers	62
Election officials	101
Total staff	239

Voting centres

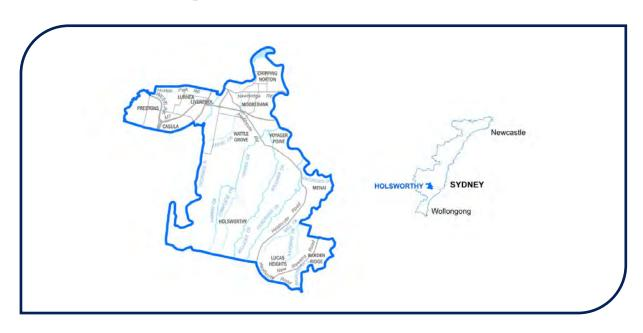
Early voting centres	3
Declared facilities	1
Election day voting centres	27

Election manager's office

• Building A Ground Floor, 12-20 Rosebery Avenue, Rosebery NSW 2018

- Heffron election manager's office
- Redfern
- Sydney Town Hall

Holsworthy



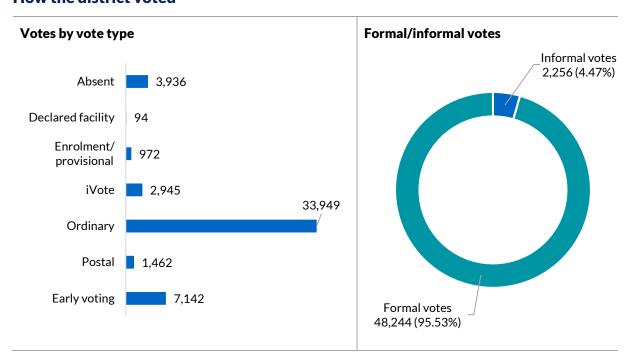
District summary

Successful candidate: GIBBONS Melanie, The Liberal Party of Australia, New South Wales Division

Enrolment: 56,367

Total votes: 50,500 **Formal:** 48,244 **Informal:** 2,256 **Formality:** 95.53%

How the district voted



Apparent failure to vote notices issued: 4,113

Apparent failure to vote notices issued as a percentage of the district electoral roll: 7.30%

BARBER Roland	Liberal Democratic Party
BYRNE Michael	Pauline Hanson's One Nation
CONSTABLE Gae	Animal Justice Party
GIBBONS Melanie	The Liberal Party of Australia, New South Wales Division
GIBBONS Melanie KALIYANDA Charishma	The Liberal Party of Australia, New South Wales Division Australian Labor Party (NSW Branch)

Candidates

Number registered: 6	Number nominated: 6
----------------------	---------------------

Election operations

Staffing

Election manager	1
Office assistants	32
Senior office assistants	7
Voting centre managers (including deputy VCMs)	35
Declaration vote issuing officers	46
Election officials	112
Total staff	233

Voting centres

Early voting centres	4
Declared facilities	3
Election day voting centres	22

Election manager's office

• Ground Floor, Unit 1, 1-13 Childs Road, Chipping Norton NSW 2170

- Carnes Hill
- Holsworthy election manager's office
- Liverpool
- Sydney Town Hall

Hornsby



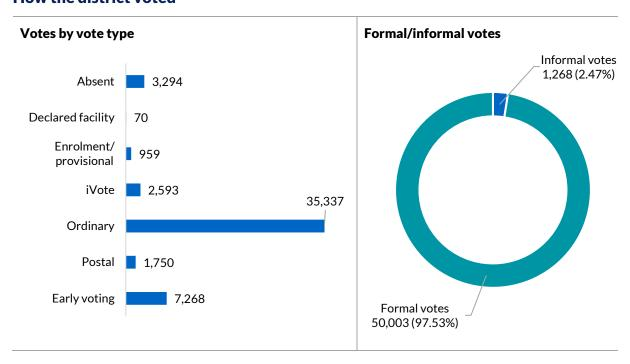
District summary

Successful candidate: KEAN Matthew, The Liberal Party of Australia, New South Wales Division

Enrolment: 55,175

Total votes: 51,271 **Formal:** 50,003 **Informal:** 1,268 **Formality:** 97.53%

How the district voted



Apparent failure to vote notices issued: 2,519

Apparent failure to vote notices issued as a percentage of the district electoral roll: 4.57%

EROS Emma	Pauline Hanson's One Nation
GALLAGHER Mick	Independent
GOMPERTZ Katie	Australian Labor Party (NSW Branch)
GRAY Hayden	Keep Sydney Open Party
ISAAC Andrew	Australian Conservatives (NSW)
KEAN Matthew	The Liberal Party of Australia, New South Wales Division
	·
MURRAY John	Independent
MURRAY John NICITA Joe	,
	Independent

Candidates

Number registered: 9 Number nominated: 9
--

Election operations

Staffing

Election manager	1
Office assistants	32
Senior office assistants	5
Voting centre managers (including deputy VCMs)	35
Declaration vote issuing officers	49
Election officials	111
Total staff	233

Voting centres

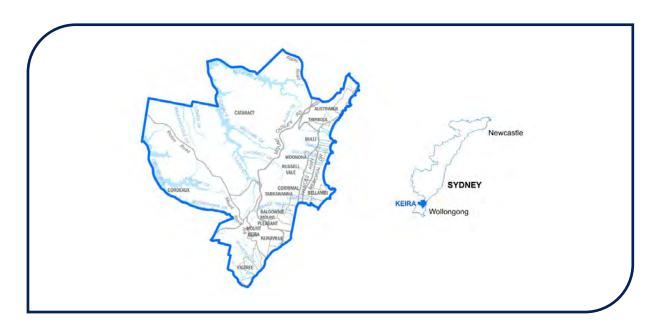
Early voting centres	2
Declared facilities	4
Election day voting centres	26

Election manager's office

• Suite 5.02, 20 George Street, Hornsby NSW 2077

- Hornsby election manager's office
- Sydney Town Hall

Keira



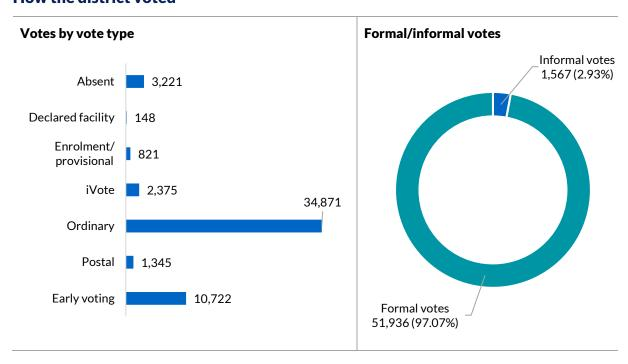
District summary

Successful candidate: PARK Ryan, Australian Labor Party (NSW Branch)

Enrolment: 58,824

Total votes: 53,503 **Formal:** 51,936 **Informal:** 1,567 **Formality:** 97.07%

How the district voted



Apparent failure to vote notices issued: 3,507

Apparent failure to vote notices issued as a percentage of the district electoral roll: 5.96%

ATLEE Chris	The Liberal Party of Australia, New South Wales Division
GILL John	Sustainable Australia (NSW)
OSBORN Kaye	The Greens NSW
PARK Ryan	Australian Labor Party (NSW Branch)

Candidates

Number registered: 4	Number nominated: 4
----------------------	---------------------

Election operations

Staffing

Election manager	1
Office assistants	34
Senior office assistants	7
Voting centre managers (including deputy VCMs)	39
Declaration vote issuing officers	58
Election officials	118
Total staff	257

Voting centres

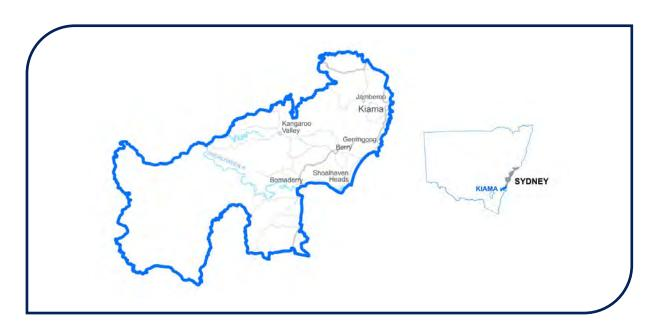
Early voting centres	4
Declared facilities	10
Election day voting centres	29

Election manager's office

• 2/94-98 Railway Street, Corrimal NSW 2518

- Keira election manager's office
- Sydney Town Hall
- Thirroul
- Wollongong

Kiama



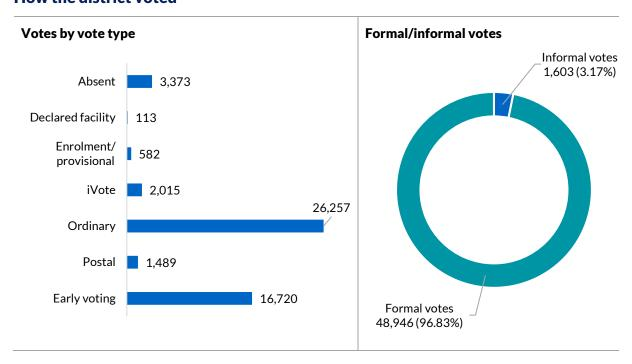
District summary

 ${\color{red}\textbf{Successful candidate:}}\ \textbf{WARD Gareth, The Liberal Party of Australia, New South Wales Division}$

Enrolment: 55,490

Total votes: 50,549 **Formal:** 48,946 **Informal:** 1,603 **Formality:** 96.83%

How the district voted



Apparent failure to vote notices issued: 3,245

Apparent failure to vote notices issued as a percentage of the district electoral roll: 5.85%

DIGIGLIO Nina	The Greens NSW
HIGGINS Anthony (Andy)	Country Labor Party
KADWELL John	Christian Democratic Party (Fred Nile Group)
WARD Gareth	The Liberal Party of Australia, New South Wales Division
WHATMAN Anne	Sustainable Australia (NSW)

Candidates

Number registered: 5	Number nominated: 5
----------------------	---------------------

Election operations

Staffing

Election manager	1
Office assistants	48
Senior office assistants	9
Voting centre managers (including deputy VCMs)	33
Declaration vote issuing officers	48
Election officials	91
Total staff	230

Voting centres

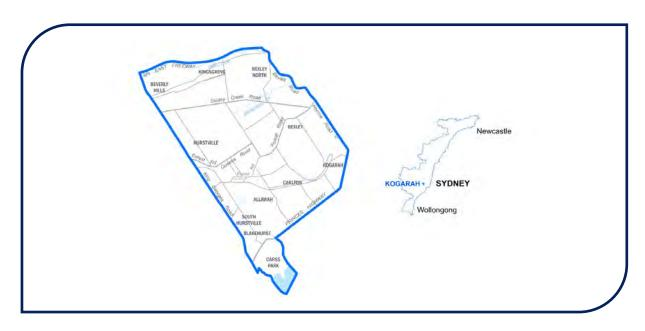
Early voting centres	5
Declared facilities	5
Election day voting centres	25

Election manager's office

• 3B, 3 Brown Street, Kiama NSW 2533

- Albion Park
- Kiama election manager's office
- Kiama
- Nowra
- Sydney Town Hall

Kogarah



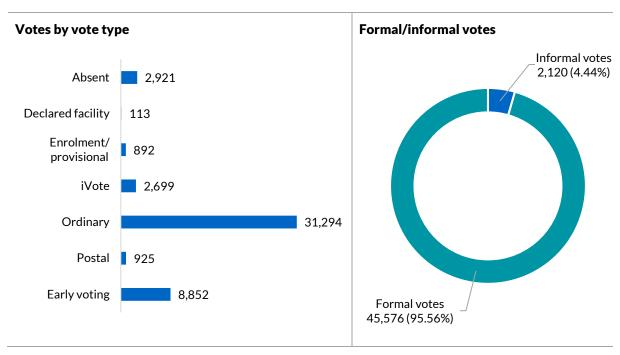
District summary

Successful candidate: MINNS Chris, Australian Labor Party (NSW Branch)

Enrolment: 53,226

Total votes: 47,696 **Formal:** 45,576 **Informal:** 2,120 **Formality:** 95.56%

How the district voted



Apparent failure to vote notices issued: 3,726

Apparent failure to vote notices issued as a percentage of the district electoral roll: 7.00%

MINNS Chris	Australian Labor Party (NSW Branch)
POLLARD Phillip	Pauline Hanson's One Nation
RESMAN Natalie	Keep Sydney Open Party
WERNER Greta	The Greens NSW
YUNG Scott	The Liberal Party of Australia, New South Wales Division

Candidates

Number registered: 5	Number nominated: 5
----------------------	---------------------

Election operations

Staffing

Election manager	1
Office assistants	44
Senior office assistants	6
Voting centre managers (including deputy VCMs)	38
Declaration vote issuing officers	66
Election officials	113
Total staff	268

Voting centres

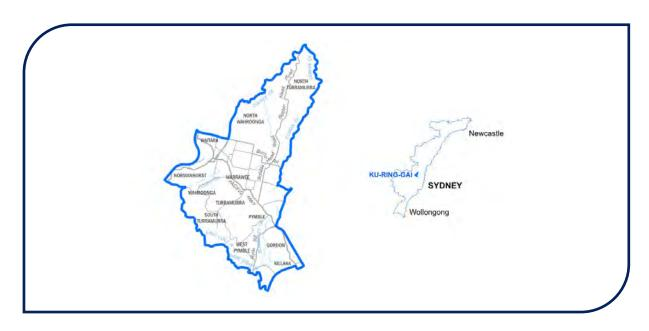
Early voting centres	3
Declared facilities	7
Election day voting centres	27

Election manager's office

• Level 1, Suite 101, 4-8 Woodville Street, Hurstville NSW 2220

- Kogarah election manager's office
- Rockdale
- Sydney Town Hall

Ku-ring-gai



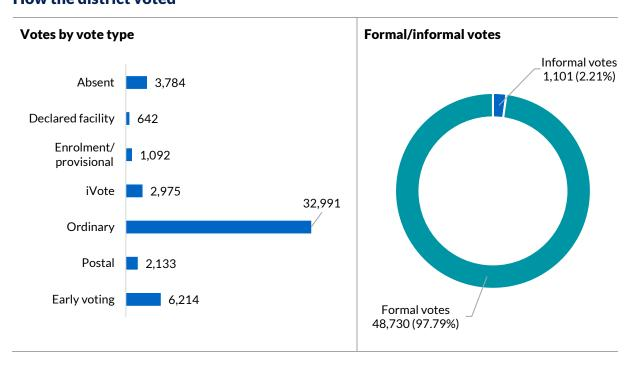
District summary

Successful candidate: HENSKENS Alister, The Liberal Party of Australia, New South Wales Division

Enrolment: 54,441

Total votes: 49,831 **Formal:** 48,730 **Informal:** 1,101 **Formality:** 97.79%

How the district voted



Apparent failure to vote notices issued: 2,628

Apparent failure to vote notices issued as a percentage of the district electoral roll: 4.83%

BLOOD Liam	Keep Sydney Open Party
FERRIS Mark	Sustainable Australia (NSW)
HENSKENS Alister	The Liberal Party of Australia, New South Wales Division
KEELING Amanda	Australian Labor Party (NSW Branch)
STRAHAN Mitchell	Liberal Democratic Party
ZHANG Qiu Yue (Viki)	The Greens NSW

Candidates

Number registered: 6	Number nominated: 6
----------------------	---------------------

Election operations

Staffing

Election manager	1
Office assistants	36
Senior office assistants	5
Voting centre managers (including deputy VCMs)	33
Declaration vote issuing officers	54
Election officials	107
Total staff	236

Voting centres

Early voting centres	3
Declared facilities	13
Election day voting centres	23

Election manager's office

• Suite 3.02, 828 Pacific Highway, Gordon NSW 2072

- Hornsby
- Ku-ring-gai election manager's office
- Sydney Town Hall

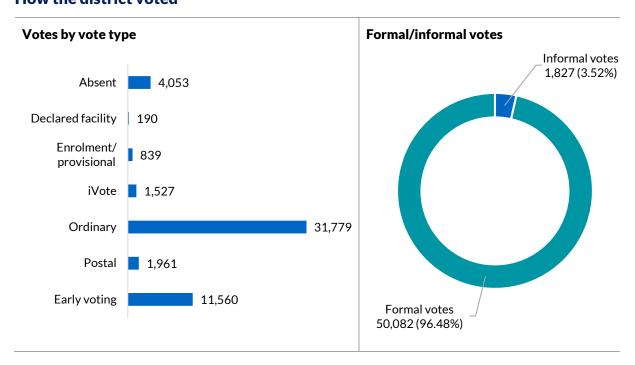
Lake Macquarie



District summary

Successful candidate: PIPER Greg, Independent			
Enrolment: 57,686			
Total votes: 51,909	Formal: 50,082	Informal: 1,827	Formality: 96.48%

How the district voted



Apparent failure to vote notices issued: 3,946

Apparent failure to vote notices issued as a percentage of the district electoral roll: 6.84%

GRIERSON Kim	The Greens NSW
PATERSON Lindsay	The Liberal Party of Australia, New South Wales Division
PIPER Greg	Independent
ROLFE Marie	Sustainable Australia (NSW)
SMITH Jo	Australian Labor Party (NSW Branch)
TARANTO Laurance	Animal Justice Party

Candidates

Number registered: 6	Number nominated: 6
----------------------	---------------------

Election operations

Staffing

Election manager	1
Office assistants	38
Senior office assistants	6
Voting centre managers (including deputy VCMs)	32
Declaration vote issuing officers	49
Election officials	107
Total staff	233

Voting centres

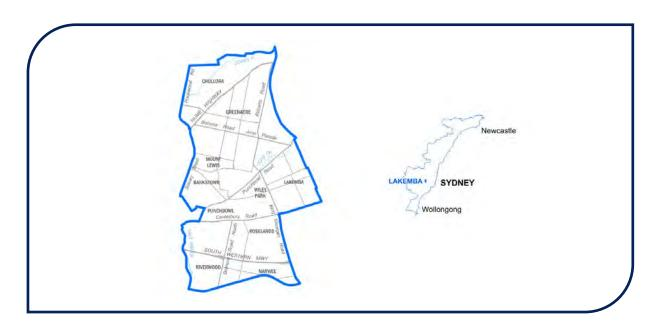
Early voting centres	3
Declared facilities	8
Election day voting centres	28

Election manager's office

• Suites 1 & 3, Cnr Brighton Ave & Pemell St, Toronto NSW 2283

- Cooranbong
- Lake Macquarie election manager's office
- Sydney Town Hall

Lakemba



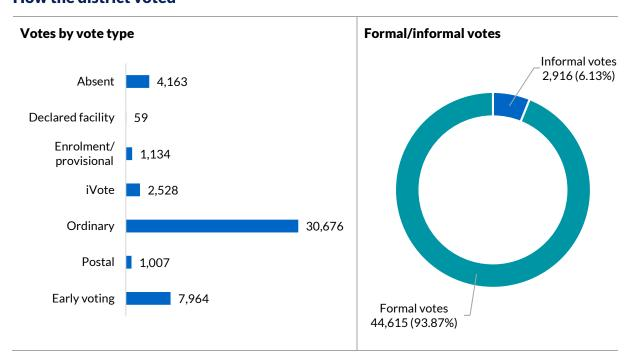
District summary

Successful candidate: DIB Jihad, Australian Labor Party (NSW Branch)

Enrolment: 55,253

Total votes: 47,531 **Formal:** 44,615 **Informal:** 2,916 **Formality:** 93.87%

How the district voted



Apparent failure to vote notices issued: 5,683

Apparent failure to vote notices issued as a percentage of the district electoral roll: 10.29%

nal Justice Party
Liberal Party of Australia, New South Wales Division
Greens NSW
tralian Labor Party (NSW Branch)
p Sydney Open Party

Candidates

Number registered: 7	Number nominated: 6
----------------------	---------------------

Election operations

Staffing

Election manager	1
Office assistants	38
Senior office assistants	7
Voting centre managers (including deputy VCMs)	36
Declaration vote issuing officers	67
Election officials	115
Total staff	264

Voting centres

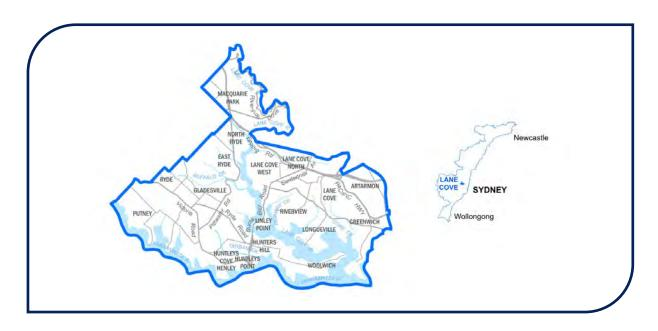
Early voting centres	3
Declared facilities	4
Election day voting centres	24

Election manager's office

• Suite 1.01, 1 Croydon Street, Lakemba NSW 2195

- Bankstown
- Lakemba election manager's office
- Sydney Town Hall

Lane Cove



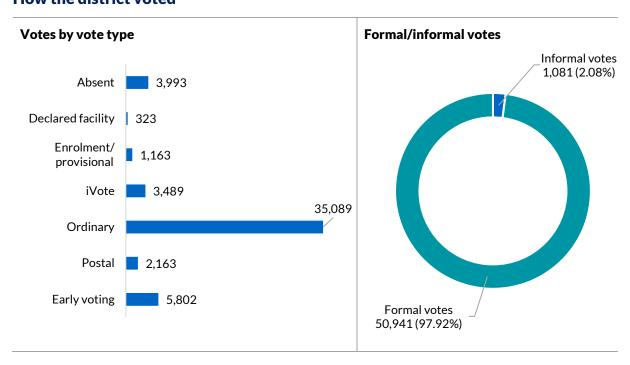
District summary

Successful candidate: ROBERTS Anthony, The Liberal Party of Australia, New South Wales Division

Enrolment: 57,185

Total votes: 52,022 **Formal:** 50,941 **Informal:** 1,081 **Formality:** 97.92%

How the district voted



Apparent failure to vote notices issued: 3,063

Apparent failure to vote notices issued as a percentage of the district electoral roll: 5.36%

FLEMING Murray	Sustainable Australia (NSW)
MASSE Pierre	The Greens NSW
QUINN Richard	Independent
DODEDTS A	
ROBERTS Anthony	The Liberal Party of Australia, New South Wales Division
SPITERI Joanne	The Liberal Party of Australia, New South Wales Division Keep Sydney Open Party

Candidates

Number registered: 6	Number nominated: 6
----------------------	---------------------

Election operations

Staffing

Election manager	1
Office assistants	26
Senior office assistants	6
Voting centre managers (including deputy VCMs)	39
Declaration vote issuing officers	72
Election officials	127
Total staff	271

Voting centres

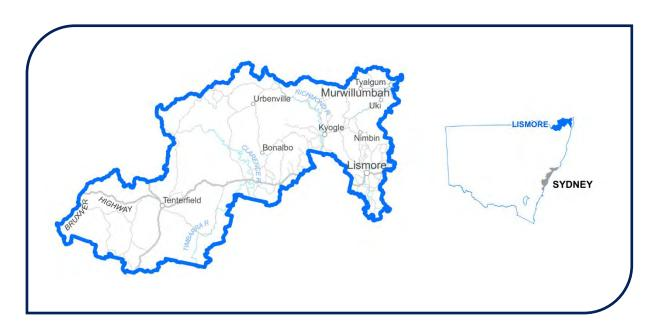
Early voting centres	3
Declared facilities	10
Election day voting centres	27

Election manager's office

• Shops 5 and 6, 9-13 Birdwood Avenue, Lane Cove NSW 2066

- Lane Cove election manager's office
- Ryde
- Sydney Town Hall

Lismore



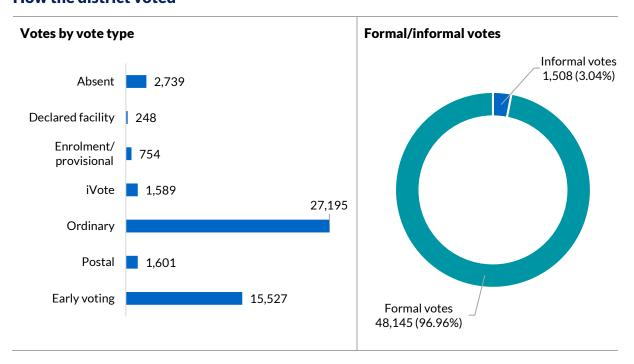
District summary

Successful candidate: SAFFIN Janelle, Country Labor Party

Enrolment: 56,105

Total votes: 49,653 **Formal:** 48,145 **Informal:** 1,508 **Formality:** 96.96%

How the district voted



Apparent failure to vote notices issued: 4,735

Apparent failure to vote notices issued as a percentage of the district electoral roll: 8.44%

BENNETT Greg	Independent
COLLITS Paul	Australian Conservatives (NSW)
CURTIN Austin	National Party of Australia - NSW
HIGGINSON Sue	The Greens NSW
SAFFIN Janelle	Country Labor Party
TAYLOR David	Sustainable Australia (NSW)
WATERS Alison	Animal Justice Party

Candidates

Number registered: 8	Number nominated: 7
----------------------	---------------------

Election operations

Staffing

Election manager	1
Office assistants	49
Senior office assistants	8
Voting centre managers (including deputy VCMs)	50
Declaration vote issuing officers	29
Election officials	96
Total staff	232

Voting centres

Early voting centres	6
Declared facilities	11
Election day voting centres	45

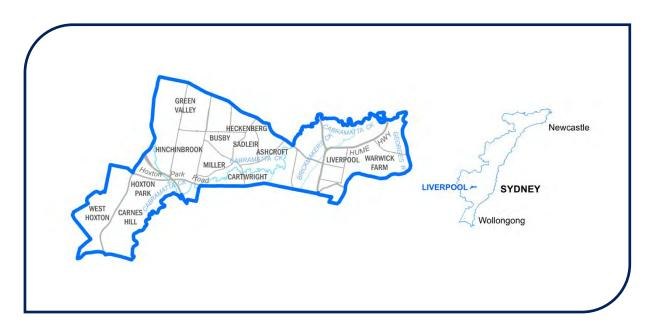
Election manager's office

• 146-148 Molesworth Street, Lismore NSW 2480

- Kyogle
- Lismore
- Sydney Town Hall

- Lismore election manager's office
- Murwillumbah
- Tenterfield

Liverpool



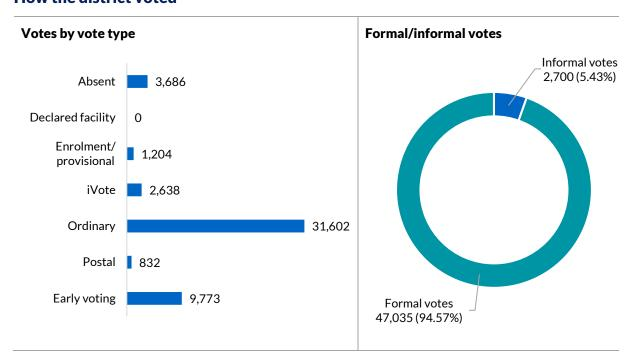
District summary

Successful candidate: LYNCH Paul, Australian Labor Party (NSW Branch)

Enrolment: 57,573

Total votes: 49,735 **Formal:** 47,035 **Informal:** 2,700 **Formality:** 94.57%

How the district voted



Apparent failure to vote notices issued: 6,119

Apparent failure to vote notices issued as a percentage of the district electoral roll: 10.63%

ANDJELKOVIC Michael	Independent
CHAND Ravneel	Keep Sydney Open Party
LYNCH Paul	Australian Labor Party (NSW Branch)
NOVEK Adam	Australian Conservatives (NSW)
WESTERBERG Signe	The Greens NSW
ZADRO Paul	The Liberal Party of Australia, New South Wales Division

Candidates

Number registered: 6	Number nominated: 6
----------------------	---------------------

Election operations

Staffing

Election manager	1
Office assistants	31
Senior office assistants	6
Voting centre managers (including deputy VCMs)	35
Declaration vote issuing officers	97
Election officials	136
Total staff	306

Voting centres

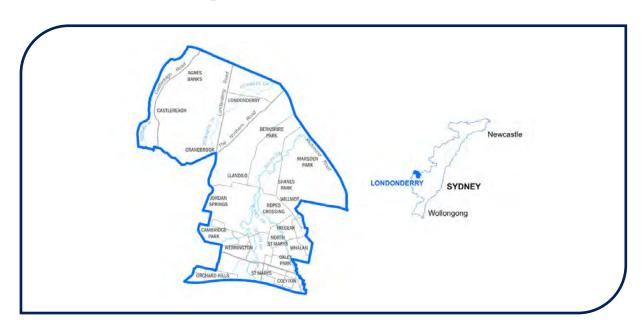
Early voting centres	3
Declared facilities	0
Election day voting centres	23

Election manager's office

• 112 Moore Street, Liverpool NSW 2170

- Carnes Hill
- Liverpool election manager's office
- Sydney Town Hall

Londonderry



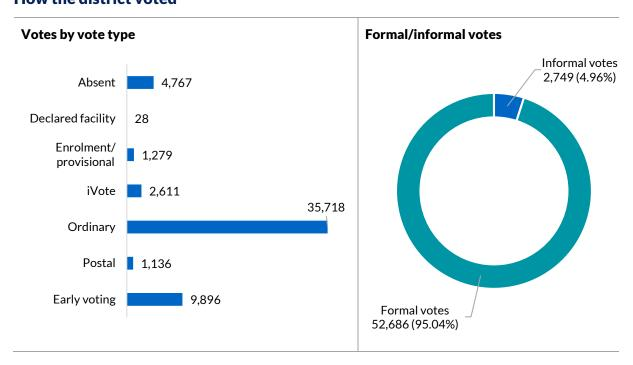
District summary

Successful candidate: CAR Prue, Australian Labor Party (NSW Branch)

Enrolment: 63,842

Total votes: 55,435 **Formal:** 52,686 **Informal:** 2,749 **Formality:** 95.04%

How the district voted



Apparent failure to vote notices issued: 6,585

Apparent failure to vote notices issued as a percentage of the district electoral roll: 10.31%

BOWEN David	Sustainable Australia (NSW)	
CAR Prue	Australian Labor Party (NSW Branch)	
HILL Belinda	The Liberal Party of Australia, New South Wales Division	
MODARELLI Don	Christian Democratic Party (Fred Nile Group)	
PIERCE Charlie	The Greens NSW	

Candidates

Number registered: 5	Number nominated: 5
----------------------	---------------------

Election operations

Staffing

Election manager	1
Office assistants	61
Senior office assistants	8
Voting centre managers (including deputy VCMs)	41
Declaration vote issuing officers	67
Election officials	124
Total staff	302

Voting centres

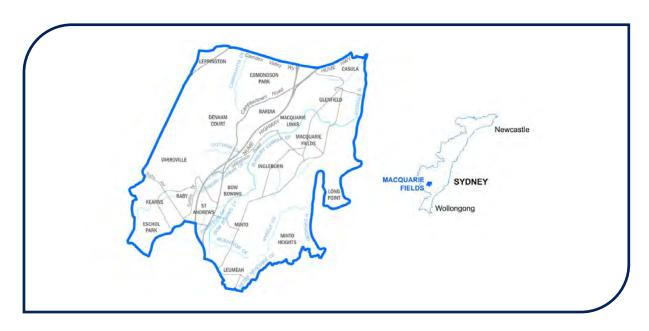
Early voting centres	4
Declared facilities	1
Election day voting centres	30

Election manager's office

• Station Plaza Shopping Centre, Shop M04, 33-43 Phillip Street St Marys NSW 2760

- Londonderry election manager's office
- Mount Druitt
- Penrith
- Sydney Town Hall

Macquarie Fields



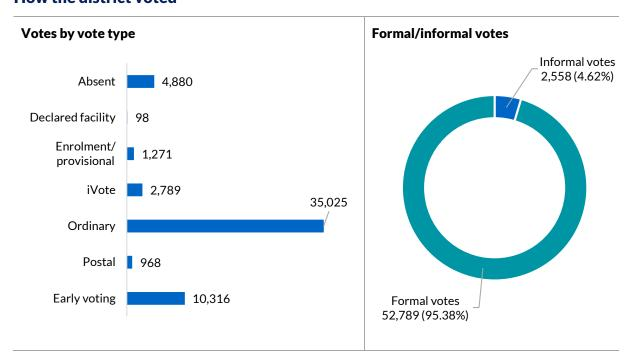
District summary

Successful candidate: CHANTHIVONG Anoulack, Australian Labor Party (NSW Branch)

Enrolment: 61,782

Total votes: 55,347 **Formal:** 52,789 **Informal:** 2,558 **Formality:** 95.38%

How the district voted



Apparent failure to vote notices issued: 5,135

Apparent failure to vote notices issued as a percentage of the district electoral roll: 8.31%

AHMED Syed	Independent
ALLEN Mick	Independent
CHANTHIVONG Anoulack	Australian Labor Party (NSW Branch)
EAGAR-DEITZ Stephen	The Greens NSW
QUAZI Zahurul	The Liberal Party of Australia, New South Wales Division
SINGH Scott	Keep Sydney Open Party

Candidates

Number registered: 6	Number nominated: 6
----------------------	---------------------

Election operations

Staffing

Election manager	1
Office assistants	34
Senior office assistants	6
Voting centre managers (including deputy VCMs)	38
Declaration vote issuing officers	50
Election officials	119
Total staff	248

Voting centres

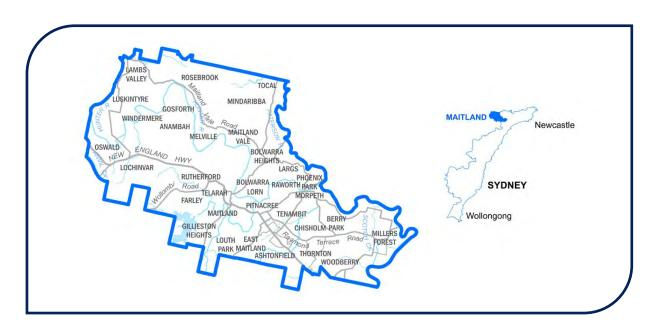
Early voting centres	3
Declared facilities	1
Election day voting centres	28

Election manager's office

• Unit 5, Level 1, 2 Oxford Road, Ingleburn NSW 2565

- Campbelltown
- Macquarie Fields election manager's office
- Sydney Town Hall

Maitland

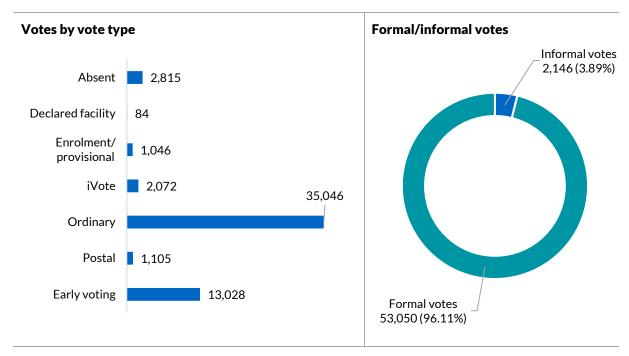


District summary

Successful candidate: AITCHISON Jenny, Country Labor Party

Enrolment: 60,292

How the district voted



Apparent failure to vote notices issued: 3,839

Apparent failure to vote notices issued as a percentage of the district electoral roll: 6.37%

AITCHISON Jenny	Country Labor Party
BROWN John	The Greens NSW
FERGUSON Sam	Sustainable Australia (NSW)
HALLIDAY Sally	The Liberal Party of Australia, New South Wales Division
JOHNSON Amy	Animal Justice Party
LAWSON James	Keep Sydney Open Party
SARKIS Nadrra	Shooters, Fishers and Farmers Party (NSW) Incorporated
TURNER Neil	Pauline Hanson's One Nation

Candidates

Number registered: 8	Number nominated: 8
----------------------	---------------------

Election operations

Staffing

Election manager	1
Office assistants	33
Senior office assistants	5
Voting centre managers (including deputy VCMs)	30
Declaration vote issuing officers	45
Election officials	108
Total staff	222

Voting centres

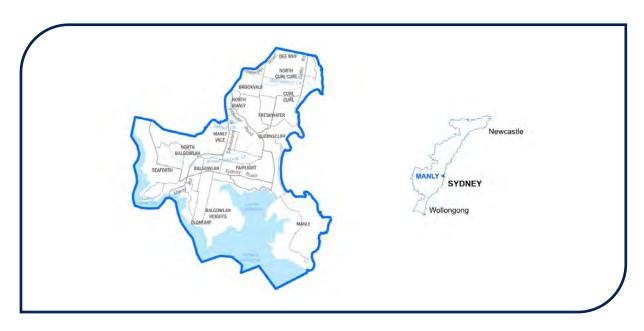
Early voting centres	2
Declared facilities	3
Election day voting centres	22

Election manager's office

• 301 High Street, Maitland NSW 2320

- Maitland election manager's office
- Sydney Town Hall

Manly

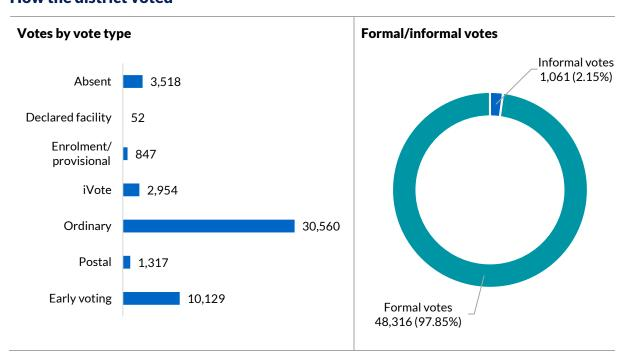


District summary

Successful candidate: GRIFFIN James, The Liberal Party of Australia, New South Wales Division

Enrolment: 55,672

How the district voted



Apparent failure to vote notices issued: 4,080

Apparent failure to vote notices issued as a percentage of the district electoral roll: 7.33%

GLANVILLE Kristyn	The Greens NSW	
GRIFFIN James	The Liberal Party of Australia, New South Wales Division	
MURRAY Dane	Keep Sydney Open Party	
PALETTO Emanuele	Sustainable Australia (NSW)	
PATERSON Kate	Animal Justice Party	
PHILLIPS-MASON Natasha	Australian Labor Party (NSW Branch)	

Candidates

Number registered: 6	Number nominated: 6
----------------------	---------------------

Election operations

Staffing

Election manager	1
Office assistants	35
Senior office assistants	6
Voting centre managers (including deputy VCMs)	31
Declaration vote issuing officers	51
Election officials	101
Total staff	225

Voting centres

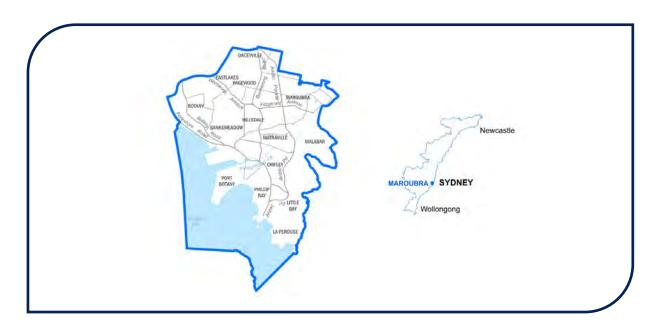
Early voting centres	3
Declared facilities	4
Election day voting centres	20

Election manager's office

• Lot 1, 1-3 Moore Road, Freshwater NSW 2096

- Manly election manager's office
- Manly
- Sydney Town Hall

Maroubra



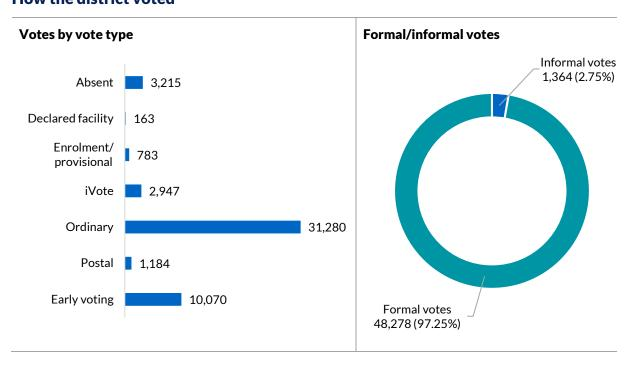
District summary

Successful candidate: DALEY Michael, Australian Labor Party (NSW Branch)

Enrolment: 56,169

Total votes: 49,642 **Formal:** 48,278 **Informal:** 1,364 **Formality:** 97.25%

How the district voted



Apparent failure to vote notices issued: 4,390

Apparent failure to vote notices issued as a percentage of the district electoral roll: 7.82%

CAMPBELL Petra	Sustainable Australia (NSW)
CRUZ James	The Greens NSW
DALEY Michael	Australian Labor Party (NSW Branch)
D'SOUZA Noel	Independent
FARMER Patrick	The Liberal Party of Australia, New South Wales Division
KOS Rowan	Keep Sydney Open Party
SIMONS Caroline	Australian Conservatives (NSW)
	I .

Candidates

Number registered: 7	Number nominated: 7
ramber registered.	Transcriber nerminatear,

Election operations

Staffing

Election manager	1
Office assistants	43
Senior office assistants	6
Voting centre managers (including deputy VCMs)	31
Declaration vote issuing officers	51
Election officials	101
Total staff	233

Voting centres

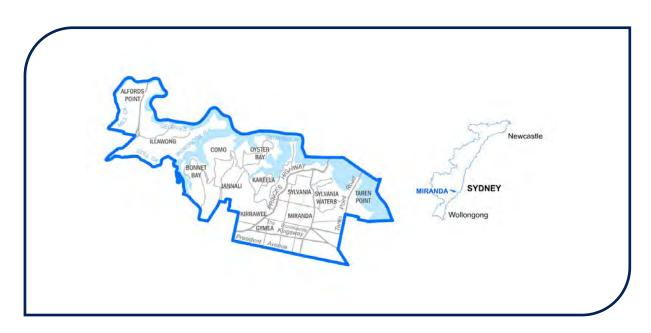
Early voting centres	3
Declared facilities	6
Election day voting centres	20

Election manager's office

• Lakes Business Park, Level 2, Suite 03, 2 Lord Street Botany NSW 2019

- Maroubra election manager's office
- Maroubra
- Sydney Town Hall

Miranda



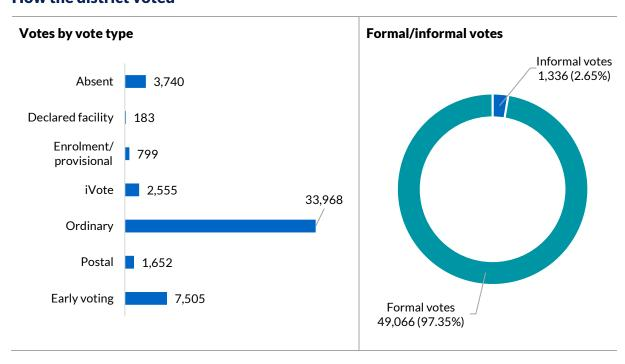
District summary

Successful candidate: PETINOS Eleni, The Liberal Party of Australia, New South Wales Division

Enrolment: 54,949

Total votes: 50,402 **Formal:** 49,066 **Informal:** 1,336 **Formality:** 97.35%

How the district voted



Apparent failure to vote notices issued: 2,663

Apparent failure to vote notices issued as a percentage of the district electoral roll: 4.85%

ARMSTRONG Jen	Australian Labor Party (NSW Branch)
CAMERON Gaye	Pauline Hanson's One Nation
CAPSIS George	Christian Democratic Party (Fred Nile Group)
HUGHES Nick	Sustainable Australia (NSW)
HUNT Nathan	The Greens NSW
PETINOS Eleni	The Liberal Party of Australia, New South Wales Division

Candidates

Number registered: 6	Number nominated: 6
----------------------	---------------------

Election operations

Staffing

Election manager	1
Office assistants	22
Senior office assistants	7
Voting centre managers (including deputy VCMs)	37
Declaration vote issuing officers	56
Election officials	112
Total staff	235

Voting centres

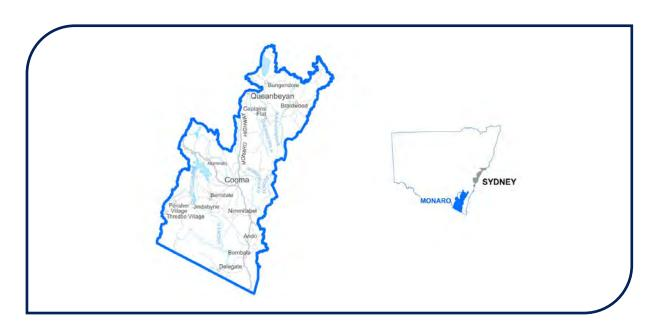
Early voting centres	3
Declared facilities	7
Election day voting centres	27

Election manager's office

• The Kiora Centre, Shop 7/29 Kiora Road Miranda NSW 2228

- Miranda election manager's office
- Sutherland
- Sydney Town Hall

Monaro



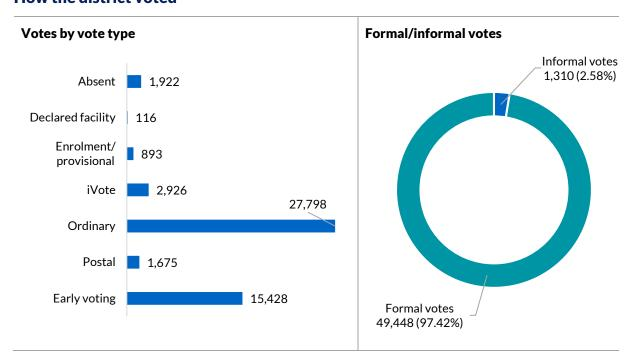
District summary

Successful candidate: BARILARO John, National Party of Australia - NSW

Enrolment: 56,951

Total votes: 50,758 **Formal:** 49,448 **Informal:** 1,310 **Formality:** 97.42%

How the district voted



Apparent failure to vote notices issued: 4,713

Apparent failure to vote notices issued as a percentage of the district electoral roll: 8.28%

BARILARO John	National Party of Australia - NSW
HOLTON Mick	Shooters, Fishers and Farmers Party (NSW) Incorporated
MARSHALL Peter	The Greens NSW
SEYMOUR Frankie	Animal Justice Party
THALER Andrew	Independent
WILSON Bryce	Country Labor Party

Candidates

Number registered: 6	Number nominated: 6
----------------------	---------------------

Election operations

Staffing

Election manager	1
Office assistants	59
Senior office assistants	9
Voting centre managers (including deputy VCMs)	35
Declaration vote issuing officers	46
Election officials	94
Total staff	244

Voting centres

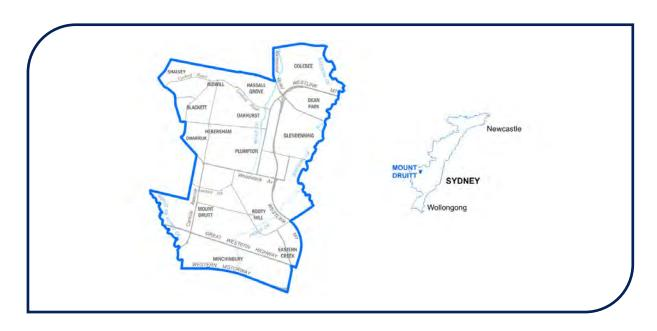
Early voting centres	5
Declared facilities	8
Election day voting centres	28

Election manager's office

• 226-228 Crawford Street, Queanbeyan NSW 2620

- Braidwood
- Cooma
- Jindabyne
- Monaro election manager's office
- Sydney Town Hall

Mount Druitt

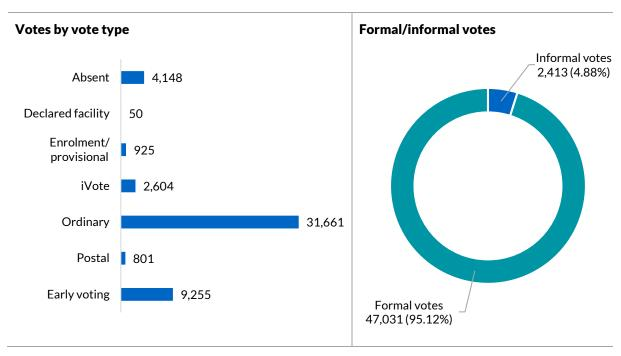


District summary

Successful candidate: ATALLA Edmond, Australian Labor Party (NSW Branch)

Enrolment: 56,357

How the district voted



Apparent failure to vote notices issued: 5,607

Apparent failure to vote notices issued as a percentage of the district electoral roll: 9.95%

ATALLA Edmond	Australian Labor Party (NSW Branch)
GREWAL Samraat	Christian Democratic Party (Fred Nile Group)
LANG George	Australian Conservatives (NSW)
ROBERTSON Brent	The Greens NSW
RUSEV Mark	The Liberal Party of Australia, New South Wales Division

Candidates

Number registered: 5	Number nominated: 5
----------------------	---------------------

Election operations

Staffing

Election manager	1
Office assistants	52
Senior office assistants	7
Voting centre managers (including deputy VCMs)	30
Declaration vote issuing officers	46
Election officials	100
Total staff	236

Voting centres

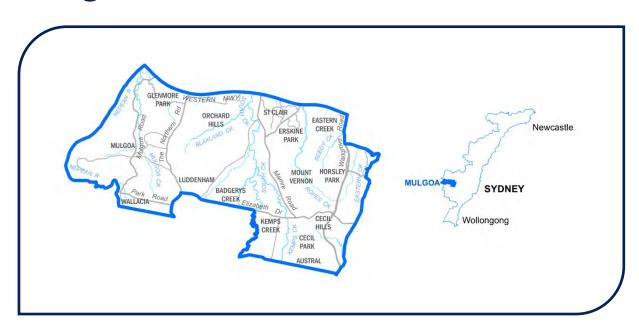
Early voting centres	2
Declared facilities	3
Election day voting centres	20

Election manager's office

• 11 Cleeve Close, Mount Druitt NSW 2770

- Mount Druitt election manager's office
- Sydney Town Hall

Mulgoa



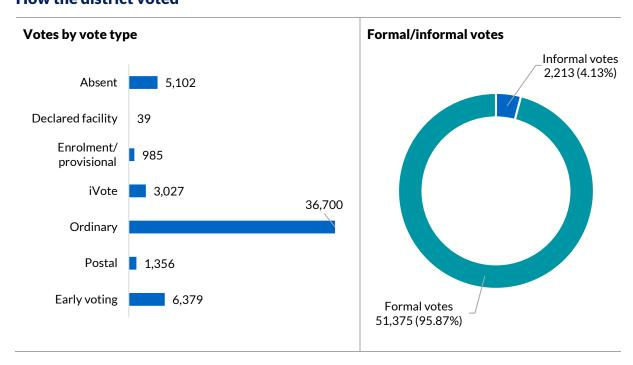
District summary

Successful candidate: DAVIES Tanya, The Liberal Party of Australia, New South Wales Division

Enrolment: 58,259

Total votes: 53,588 **Formal:** 51,375 **Informal:** 2,213 **Formality:** 95.87%

How the district voted



Apparent failure to vote notices issued: 3,263

Apparent failure to vote notices issued as a percentage of the district electoral roll: 5.60%

BIJOK Jessie	Sustainable Australia (NSW)
CARNEY Todd	Australian Labor Party (NSW Branch)
DAVIES Tanya	The Liberal Party of Australia, New South Wales Division
	= 1.501 4.1. 4.1. 4.1. 4.1. 4.1. 4.1. 4.1. 4.

Candidates

Number registered: 5	Number nominated: 4
Number registered: 5	Number nominated: 4

Election operations

Staffing

Election manager	1
Office assistants	20
Senior office assistants	8
Voting centre managers (including deputy VCMs)	35
Declaration vote issuing officers	54
Election officials	118
Total staff	236

Voting centres

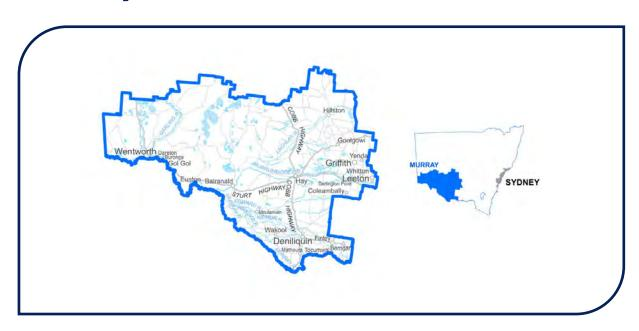
Early voting centres	5
Declared facilities	1
Election day voting centres	22

Election manager's office

Sydney International Shooting Centre, Range Road Cecil Park NSW 2178

- Carnes Hill
- Mulgoa election manager's office
- Penrith
- St Clair
- Sydney Town Hall

Murray

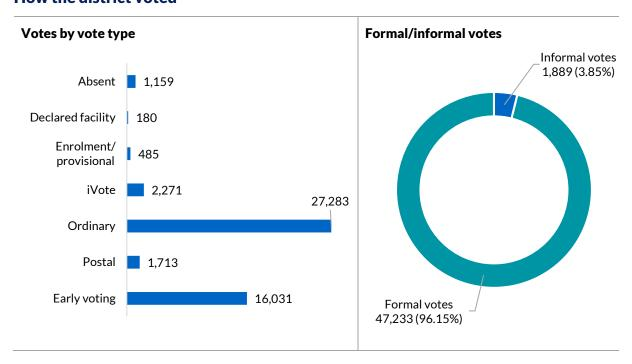


District summary

Successful candidate: DALTON Helen, Shooters, Fishers and Farmers Party (NSW) Incorporated

Enrolment: 55,784

How the district voted



Apparent failure to vote notices issued: 4,679

Apparent failure to vote notices issued as a percentage of the district electoral roll: 8.39%

DALTON Helen	Shooters, Fishers and Farmers Party (NSW) Incorporated
DAVIES Liam	Keep Sydney Open Party
DE SILVA Nivanka	The Greens NSW
EVANS Austin	National Party of Australia - NSW
KENDALL Carl	Sustainable Australia (NSW)
LANDINI David	Independent
LANGFIELD Philip	Christian Democratic Party (Fred Nile Group)
MILLS Brian	Independent
PURTILL Alan	Country Labor Party
WEYRICH Tom	Pauline Hanson's One Nation

Candidates

Number registered: 10	Number nominated: 10
-----------------------	----------------------

Election operations

Staffing

Election manager	1
Office assistants	52
Senior office assistants	10
Voting centre managers (including deputy VCMs)	49
Declaration vote issuing officers	35
Election officials	116
Total staff	263

Voting centres

Early voting centres	7
Declared facilities	14
Election day voting centres	47

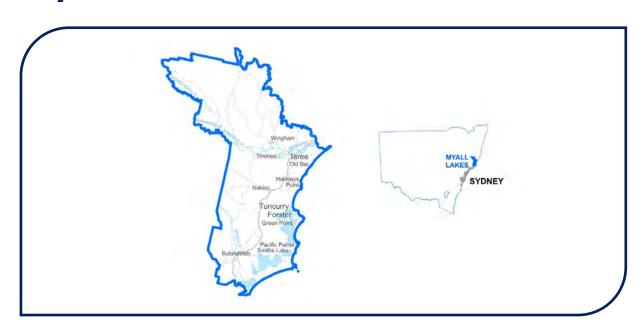
Election manager's office

• 123 Banna Avenue, Griffith NSW 2680

- Deniliquin
 Sydney Town Hall
- Leeton
- Wentworth

- Moama
- Wiradjuri
- Murray election manager's office

Myall Lakes



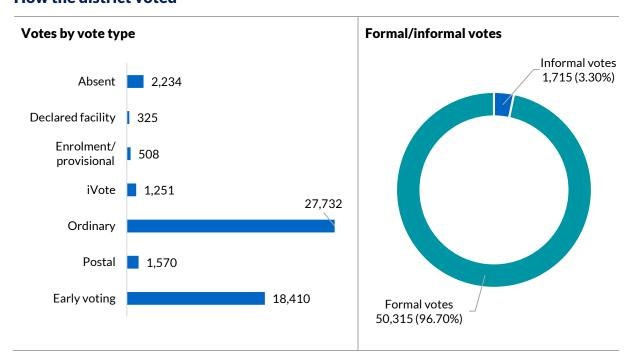
District summary

Successful candidate: BROMHEAD Stephen, National Party of Australia - NSW

Enrolment: 57,689

Total votes: 52,030 **Formal:** 50,315 **Informal:** 1,715 **Formality:** 96.70%

How the district voted



Apparent failure to vote notices issued: 3,537

Apparent failure to vote notices issued as a percentage of the district electoral roll: 6.13%

BROMHEAD Stephen	National Party of Australia - NSW
BYE Quentin	Sustainable Australia (NSW)
ELLIOTT Heather	Shooters, Fishers and Farmers Party (NSW) Incorporated
KEEGAN David	Country Labor Party
SANDILANDS Paul	Independent
SPENCE Eleanor (Ellie)	The Greens NSW

Candidates

Number registered: 6	Number nominated: 6
----------------------	---------------------

Election operations

Staffing

Election manager	1
Office assistants	37
Senior office assistants	6
Voting centre managers (including deputy VCMs)	39
Declaration vote issuing officers	48
Election officials	99
Total staff	230

Voting centres

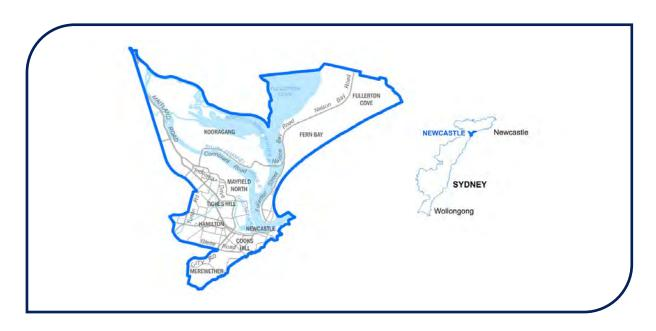
Early voting centres	3
Declared facilities	13
Election day voting centres	34

Election manager's office

• 50 Wharf Street, Forster NSW 2428

- Myall Lakes election manager's office
- Sydney Town Hall
- Taree

Newcastle



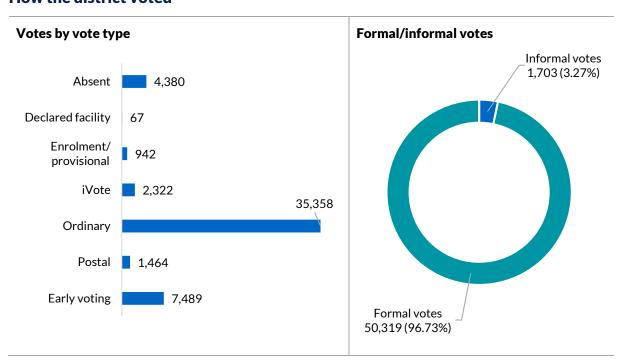
District summary

Successful candidate: CRAKANTHORP Tim, Australian Labor Party (NSW Branch)

Enrolment: 59,126

Total votes: 52,022 **Formal:** 50,319 **Informal:** 1,703 **Formality:** 96.73%

How the district voted



Apparent failure to vote notices issued: 4,638

Apparent failure to vote notices issued as a percentage of the district electoral roll: 7.84%

BREMNER YOUNG Sean	Animal Justice Party
CRAKANTHORP Tim	Australian Labor Party (NSW Branch)
FREDERICKS Glen	The Small Business Party
JELFS Beverley	Sustainable Australia (NSW)
KEATING Blake	The Liberal Party of Australia, New South Wales Division
LOOKER Claudia	Keep Sydney Open Party
McCABE Charlotte	The Greens NSW
O'BRIEN Steve	SocialistAlliance

Candidates

Number registered: 8	Number nominated: 8
----------------------	---------------------

Election operations

Staffing

Election manager	1
Office assistants	35
Senior office assistants	5
Voting centre managers (including deputy VCMs)	40
Declaration vote issuing officers	76
Election officials	111
Total staff	268

Voting centres

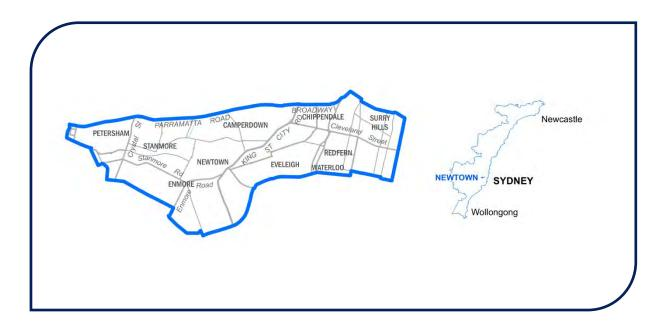
Early voting centres	2
Declared facilities	5
Election day voting centres	28

Election manager's office

• Ground Floor 259 King Street, Newcastle NSW 2300

- Newcastle election manager's office
- Sydney Town Hall

Newtown

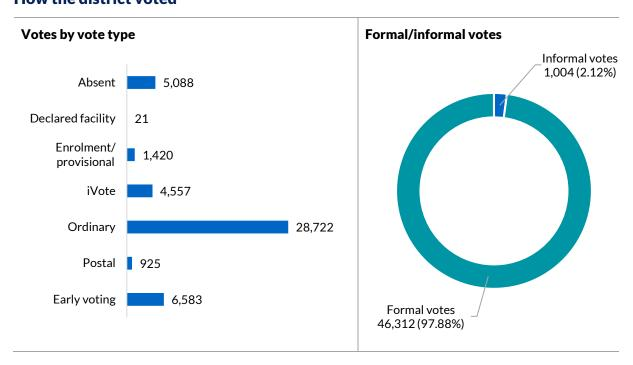


District summary

Successful candidate: LEONG Jenny, The Greens NSW

Enrolment: 56,412

How the district voted



Apparent failure to vote notices issued: 6,460

Apparent failure to vote notices issued as a percentage of the district electoral roll: 11.45%

BUCKMASTER Michelle	Animal Justice Party
INDRAGHANTI Rohan	The Liberal Party of Australia, New South Wales Division
INGRAM Norma	Australian Labor Party (NSW Branch)
LE SAUX Aaron	The Small Business Party
LEONG Jenny	The Greens NSW
WATSON Hugh	Sustainable Australia (NSW)
WHITE Laura	Keep Sydney Open Party
	•

Candidates

Number registered: 7	Number nominated: 7
----------------------	---------------------

Election operations

Staffing

Election manager	1
Office assistants	30
Senior office assistants	8
Voting centre managers (including deputy VCMs)	33
Declaration vote issuing officers	102
Election officials	100
Total staff	274

Voting centres

Early voting centres	5
Declared facilities	1
Election day voting centres	27

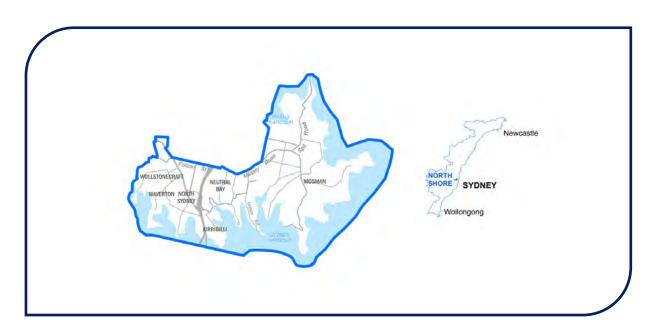
Election manager's office

• Level 6, Cnr Gibbons & Redfern Sts, Redfern NSW 2016

- Leichhardt
- Newtown election manager's office
- Ultimo

- Marrickville
- Sydney Town Hall

North Shore

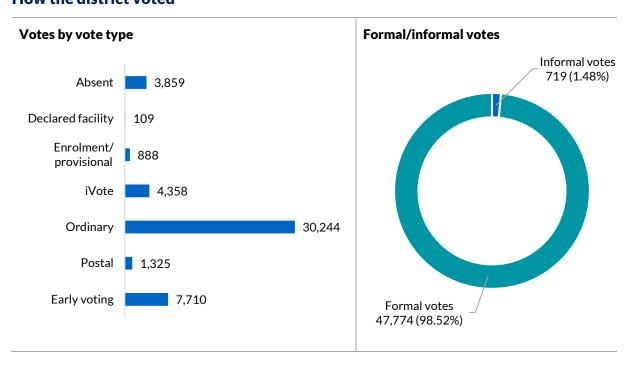


District summary

Successful candidate: WILSON Felicity, The Liberal Party of Australia, New South Wales Division

Enrolment: 55,332

How the district voted



Apparent failure to vote notices issued: 4,279

Apparent failure to vote notices issued as a percentage of the district electoral roll: 7.73%

BOAST Victoria	Sustainable Australia (NSW)
BOUCHIER Olivia	Animal Justice Party
CORRIGAN Carolyn	Independent
FURPHY Colin	Keep Sydney Open Party
GRIMSHAW Jeffrey	Australian Conservatives (NSW)
GUNNING Sam	Liberal Democratic Party
LESTER Michael	Australian Labor Party (NSW Branch)
PETTIGREW Toby	The Greens NSW
WILSON Felicity	The Liberal Party of Australia, New South Wales Division

Candidates

Number registered: 9	Number nominated: 9
----------------------	---------------------

Election operations

Staffing

Election manager	1
Office assistants	34
Senior office assistants	7
Voting centre managers (including deputy VCMs)	31
Declaration vote issuing officers	61
Election officials	100
Total staff	234

Voting centres

Early voting centres	3
Declared facilities	3
Election day voting centres	21

Election manager's office

• Suite 3.01, 1 James Place, North Sydney NSW 2060

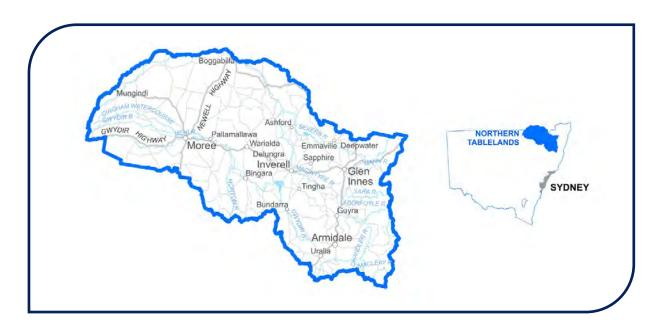
Early voting centre locations

Mosman

• North Shore election manager's office

Sydney Town Hall

Northern Tablelands



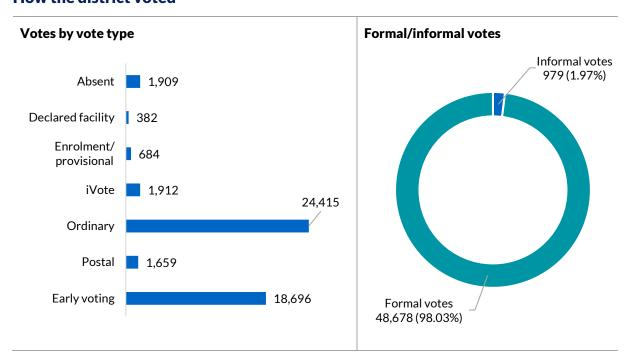
District summary

Successful candidate: MARSHALL Adam, National Party of Australia - NSW

Enrolment: 55,371

Total votes: 49,657 **Formal:** 48,678 **Informal:** 979 **Formality:** 98.03%

How the district voted



Apparent failure to vote notices issued: 4,273

Apparent failure to vote notices issued as a percentage of the district electoral roll: 7.72%

MARSHALL Adam	National Party of Australia - NSW	
O'BRIEN Debra	Country Labor Party	
ROBINSON Dorothy	The Greens NSW	
SINGLE Rayne	Shooters, Fishers and Farmers Party (NSW) Incorporated	

Candidates

Number registered: 4	Number nominated: 4
----------------------	---------------------

Election operations

Staffing

Election manager	1
Office assistants	52
Senior office assistants	9
Voting centre managers (including deputy VCMs)	48
Declaration vote issuing officers	44
Election officials	99
Total staff	253

Voting centres

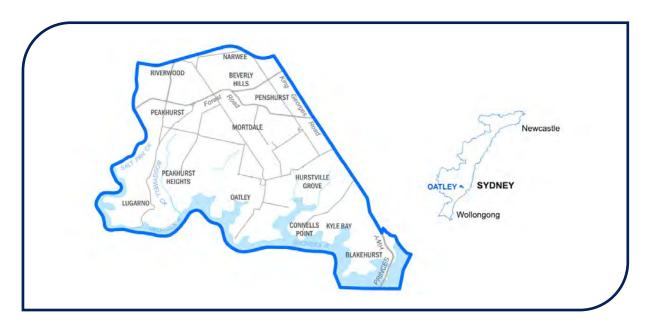
Early voting centres	5
Declared facilities	19
Election day voting centres	46

Election manager's office

• 178 Beardy Street, Armidale NSW 2350

- Glen Innes
- Inverell
- Moree
- Northern Tablelands election manager's
- office
- Sydney Town Hall

Oatley



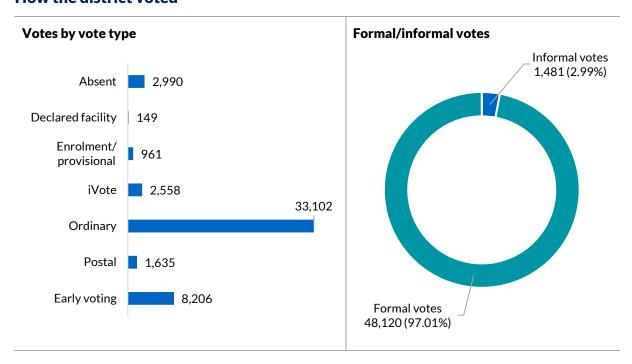
District summary

Successful candidate: COURE Mark, The Liberal Party of Australia, New South Wales Division

Enrolment: 53,780

Total votes: 49,601 **Formal:** 48,120 **Informal:** 1,481 **Formality:** 97.01%

How the district voted



Apparent failure to vote notices issued: 2,777

Apparent failure to vote notices issued as a percentage of the district electoral roll: 5.16%

BONGOMIN Raphael	Shooters, Fishers and Farmers Party (NSW) Incorporated	
COURE Mark	The Liberal Party of Australia, New South Wales Division	
DRAGONE Gianluca	The Greens NSW	
MANNERING Lucy	Australian Labor Party (NSW Branch)	
PRESTON Mark	Pauline Hanson's One Nation	

Candidates

Number registered: 5	Number nominated: 5
----------------------	---------------------

Election operations

Staffing

Election manager	1
Office assistants	35
Senior office assistants	6
Voting centre managers (including deputy VCMs)	33
Declaration vote issuing officers	42
Election officials	106
Total staff	223

Voting centres

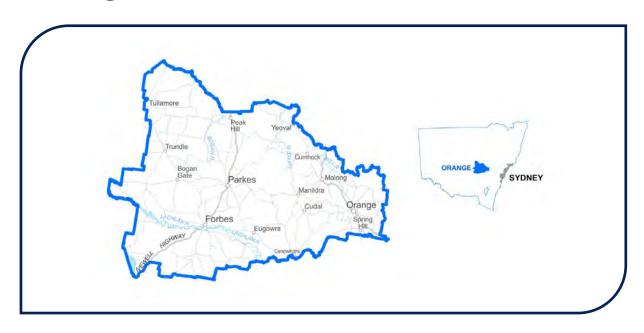
Early voting centres	3
Declared facilities	4
Election day voting centres	20

Election manager's office

• Unit 1 & Unit 2, 77 Boundary Road, Mortdale NSW 2223

- Hurstville
- Oatley election manager's office
- Sydney Town Hall

Orange



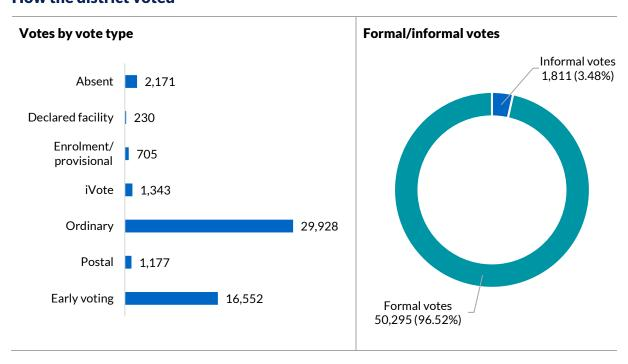
District summary

Successful candidate: DONATO Philip, Shooters, Fishers and Farmers Party (NSW) Incorporated

Enrolment: 56,939

Total votes: 52,106 **Formal:** 50,295 **Informal:** 1,811 **Formality:** 96.52%

How the district voted



Apparent failure to vote notices issued: 3,539

Apparent failure to vote notices issued as a percentage of the district electoral roll: 6.22%

BAXTER Terri	Independent
BISGROVE Stephen	Liberal Democratic Party
DAVEY Maurice	Christian Democratic Party (Fred Nile Group)
DONATO Philip	Shooters, Fishers and Farmers Party (NSW) Incorporated
HAZELTON Kate	National Party of Australia - NSW
McMAHON Garry	Australian Conservatives (NSW)
NUGENT Stephen	The Greens NSW
O'BRIEN David	Keep Sydney Open Party
SANGER Luke	Country Labor Party

Candidates

Number registered: 9	Number nominated: 9
----------------------	---------------------

Election operations

Staffing

Election manager	1
Office assistants	50
Senior office assistants	6
Voting centre managers (including deputy VCMs)	46
Declaration vote issuing officers	43
Election officials	109
Total staff	255

Voting centres

Early voting centres	4
Declared facilities	13
Election day voting centres	39

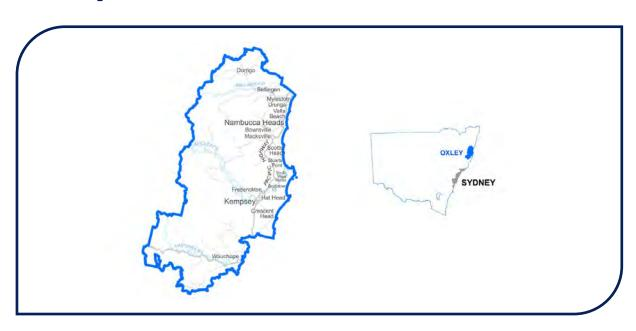
Election manager's office

• 2/211 Peisley Street, Orange NSW 2800

- Forbes
- Parkes

- Orange election manager's office
- Sydney Town Hall

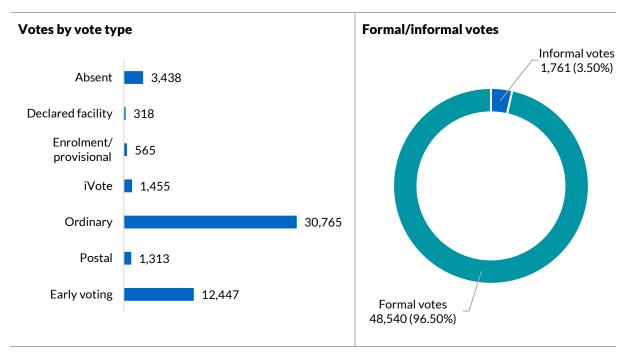
Oxley



District summary

Successful candidate: PAVEY Melinda, National Party of Australia - NSW			
Enrolment: 57,131			
Total votes: 50,301	Formal: 48,540	Informal: 1,761	Formality: 96.50%

How the district voted



Apparent failure to vote notices issued: 4,767

Apparent failure to vote notices issued as a percentage of the district electoral roll: 8.34%

BAIN Arthur	The Greens NSW	
JENVEY Susan	Country Labor Party	
PAVEY Melinda	National Party of Australia - NSW	
SAUL Dean	Shooters, Fishers and Farmers Party (NSW) Incorporated	
SMYTHE Debbie	Sustainable Australia (NSW)	

Candidates

Number registered: 5	Number nominated: 5
----------------------	---------------------

Election operations

Staffing

Election manager	1
Office assistants	65
Senior office assistants	7
Voting centre managers (including deputy VCMs)	45
Declaration vote issuing officers	46
Election officials	111
Total staff	275

Voting centres

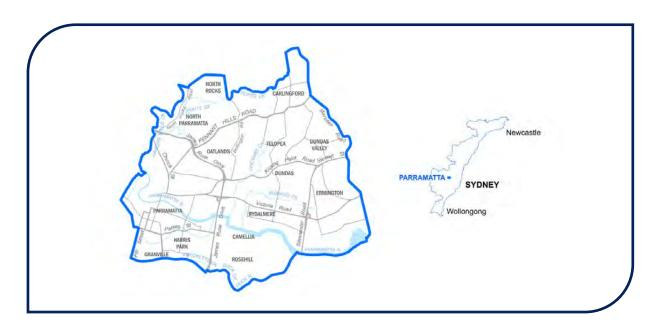
Early voting centres	4
Declared facilities	12
Election day voting centres	41

Election manager's office

• 60 Smith Street, Kempsey NSW 2440

- Nambucca Heads
- Oxley election manager's office
- Sydney Town Hall
- Wauchope

Parramatta



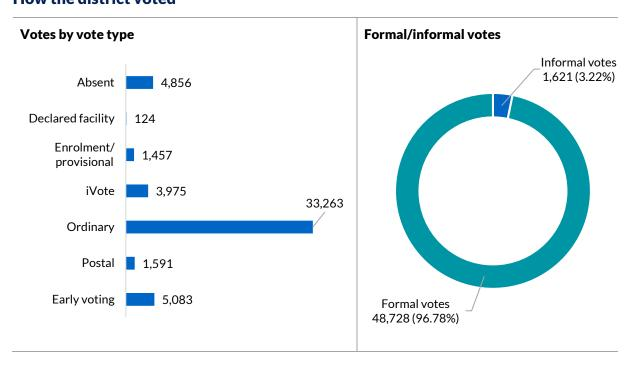
District summary

Successful candidate: LEE Geoffrey, The Liberal Party of Australia, New South Wales Division

Enrolment: 57,023

Total votes: 50,349 **Formal:** 48,728 **Informal:** 1,621 **Formality:** 96.78%

How the district voted



Apparent failure to vote notices issued: 4,835

Apparent failure to vote notices issued as a percentage of the district electoral roll: 8.48%

BELLWOOD Samuel	Keep Sydney Open Party
BRADLEY Phil	The Greens NSW
GARRARD Michelle	Independent
LEE Geoffrey	The Liberal Party of Australia, New South Wales Division
MOLTTER Jasmina	Sustainable Australia (NSW)
PRICE Susan	SocialistAlliance
SCULLY Liz	Australian Labor Party (NSW Branch)

Candidates

Number registered: 7	Number nominated: 7
----------------------	---------------------

Election operations

Staffing

Election manager	1
Office assistants	45
Senior office assistants	5
Voting centre managers (including deputy VCMs)	32
Declaration vote issuing officers	53
Election officials	104
Total staff	240

Voting centres

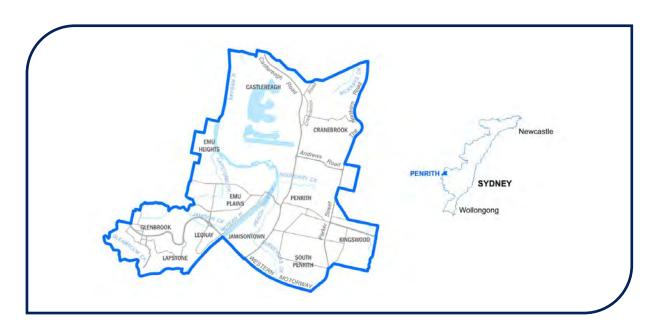
Early voting centres	2
Declared facilities	3
Election day voting centres	22

Election manager's office

• 23-27 Macquarie Street, Parramatta NSW 2150

- Parramatta election manager's office
- Sydney Town Hall

Penrith



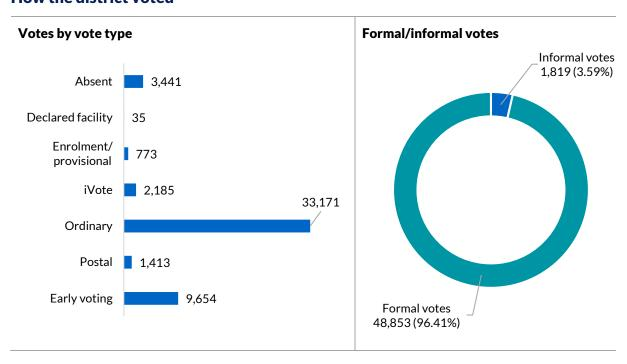
District summary

Successful candidate: AYRES Stuart, The Liberal Party of Australia, New South Wales Division

Enrolment: 56,565

Total votes: 50,672 **Formal:** 48,853 **Informal:** 1,819 **Formality:** 96.41%

How the district voted



Apparent failure to vote notices issued: 3,983

Apparent failure to vote notices issued as a percentage of the district electoral roll: 7.04%

AYRES Stuart	The Liberal Party of Australia, New South Wales Division
BEST Nick	The Greens NSW
BROWN Geoff	Sustainable Australia (NSW)
BURTON David	Christian Democratic Party (Fred Nile Group)
CORNISH Marcus	Independent
FRANICH Rod	Shooters, Fishers and Farmers Party (NSW) Incorporated
HALLEY Carl	Pauline Hanson's One Nation
МСВЕТН Кај	Animal Justice Party
McKEOWN Karen	Australian Labor Party (NSW Branch)
TYNDALL Mark	Independent

Candidates

Number registered: 11	Number nominated: 10
-----------------------	----------------------

Election operations

Staffing

Election manager	1
Office assistants	33
Senior office assistants	5
Voting centre managers (including deputy VCMs)	33
Declaration vote issuing officers	71
Election officials	109
Total staff	252

Voting centres

Early voting centres	2
Declared facilities	4
Election day voting centres	24

Election manager's office

• Shop 3, 535 High Street, Penrith NSW 2750

Early voting centre locations

• Penrith election manager's office

• Sydney Town Hall

Pittwater



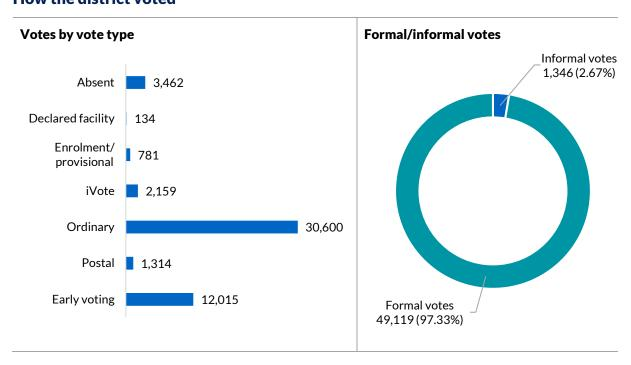
District summary

Successful candidate: STOKES Robert, The Liberal Party of Australia, New South Wales Division

Enrolment: 56,138

Total votes: 50,465 **Formal:** 49,119 **Informal:** 1,346 **Formality:** 97.33%

How the district voted



Apparent failure to vote notices issued: 3,461

Apparent failure to vote notices issued as a percentage of the district electoral roll: 6.17%

DALY Suzanne	Sustainable Australia (NSW)
KORZY Miranda	The Greens NSW
MATKOVIC Natalie	Animal Justice Party
MATTHEWS Stewart	Independent
MITCHELL Stacey	Australian Conservatives (NSW)
NEWMAN Michael	Keep Sydney Open Party
STOKES Robert	The Liberal Party of Australia, New South Wales Division
TURKINGTON Jared	Australian Labor Party (NSW Branch)

Candidates

Number registered: 8	Number nominated: 8
----------------------	---------------------

Election operations

Staffing

Election manager	1
Office assistants	66
Senior office assistants	7
Voting centre managers (including deputy VCMs)	32
Declaration vote issuing officers	64
Election officials	120
Total staff	290

Voting centres

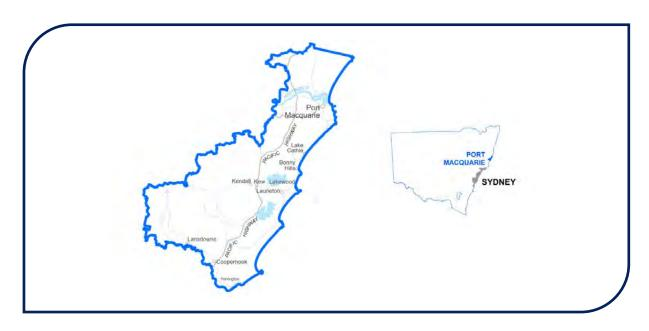
Early voting centres	3
Declared facilities	1
Election day voting centres	19

Election manager's office

• Shop 2, 337-341 Barrenjoey Road, Newport NSW 2106

- Mona Vale
- Pittwater election manager's office
- Sydney Town Hall

Port Macquarie



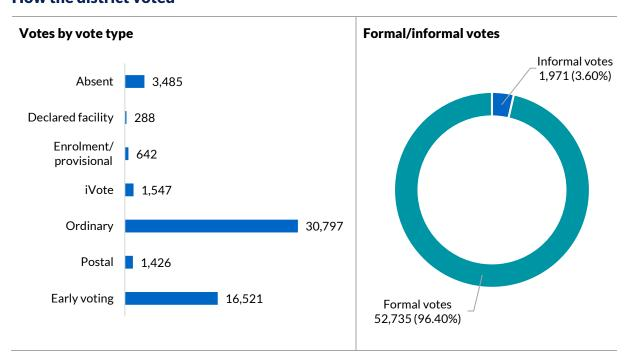
District summary

Successful candidate: WILLIAMS Leslie, National Party of Australia - NSW

Enrolment: 59,974

Total votes: 54,706 **Formal:** 52,735 **Informal:** 1,971 **Formality:** 96.40%

How the district voted



Apparent failure to vote notices issued: 3,457

Apparent failure to vote notices issued as a percentage of the district electoral roll: 5.76%

WILLIAMS Leslie	National Party of Australia - NSW
MEGGET Drusi	The Greens NSW
BURGESS Jan	Sustainable Australia (NSW)
ALLEY Peter	Country Labor Party

Candidates

Number registered: 4	Number nominated: 4
----------------------	---------------------

Election operations

Staffing

Election manager	1
Office assistants	47
Senior office assistants	6
Voting centre managers (including deputy VCMs)	41
Declaration vote issuing officers	42
Election officials	102
Total staff	239

Voting centres

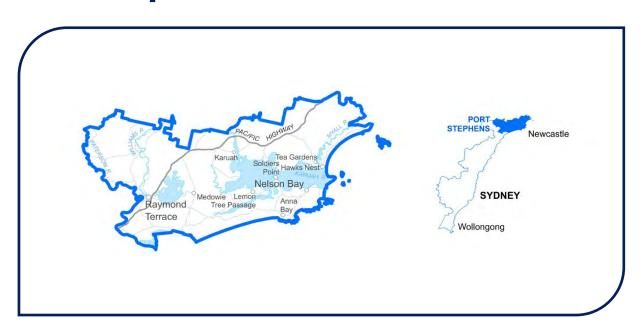
Early voting centres	3
Declared facilities	11
Election day voting centres	32

Election manager's office

• 3/125 Gordon Street, Port Macquarie NSW 2444

- Laurieton
- Port Macquarie election manager's office
- Sydney Town Hall

Port Stephens



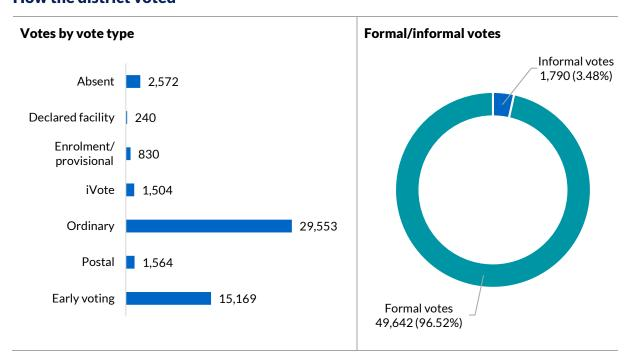
District summary

Successful candidate: WASHINGTON Kate, Country Labor Party

Enrolment: 56,476

Total votes: 51,432 **Formal:** 49,642 **Informal:** 1,790 **Formality:** 96.52%

How the district voted



Apparent failure to vote notices issued: 3,500

Apparent failure to vote notices issued as a percentage of the district electoral roll: 6.20%

ABBOTT Jaimie	The Liberal Party of Australia, New South Wales Division
DORAN Bill	Independent
JELFS Bradley	Sustainable Australia (NSW)
MAGEE Maureen	The Greens NSW
TAYLOR Theresa	Animal Justice Party
WASHINGTON Kate	Country Labor Party

Candidates

Number registered: 6	Number nominated: 6
----------------------	---------------------

Election operations

Staffing

Election manager	1
Office assistants	44
Senior office assistants	6
Voting centre managers (including deputy VCMs)	33
Declaration vote issuing officers	63
Election officials	96
Total staff	243

Voting centres

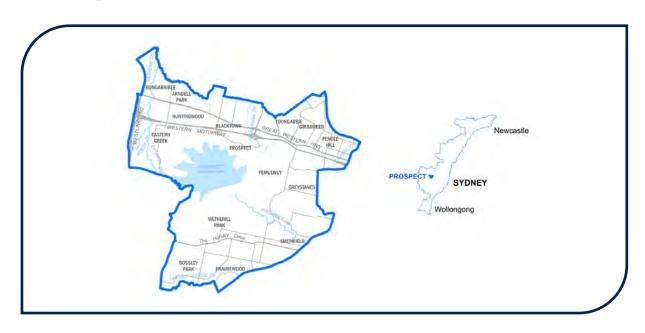
Early voting centres	3
Declared facilities	7
Election day voting centres	27

Election manager's office

• 46 William Street, Raymond Terrace NSW 2324

- Nelson Bay
- Port Stephens election manager's office
- Sydney Town Hall

Prospect

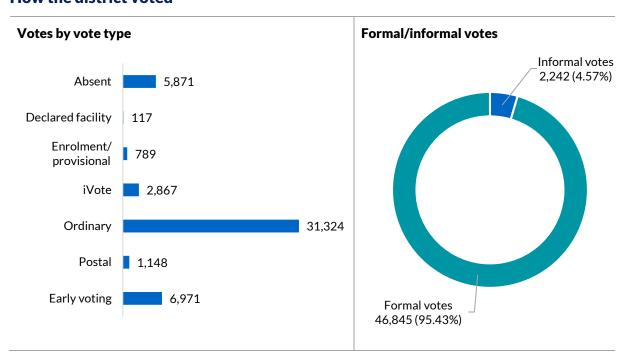


District summary

Successful candidate: McDERMOTT Hugh, Australian Labor Party (NSW Branch)

Enrolment: 54,422

How the district voted



Apparent failure to vote notices issued: 3,525

Apparent failure to vote notices issued as a percentage of the district electoral roll: 6.48%

HANA Matthew	The Liberal Party of Australia, New South Wales Division	
MAKSIMOVIC Milan	Independent	
McDERMOTT Hugh	Australian Labor Party (NSW Branch)	
NEWLAND Dorothea	The Greens NSW	
WARD Catherine	Animal Justice Party	

Candidates

Number registered: 5	Number nominated: 5
----------------------	---------------------

Election operations

Staffing

Election manager	1
Office assistants	34
Senior office assistants	10
Voting centre managers (including deputy VCMs)	38
Declaration vote issuing officers	65
Election officials	120
Total staff	268

Voting centres

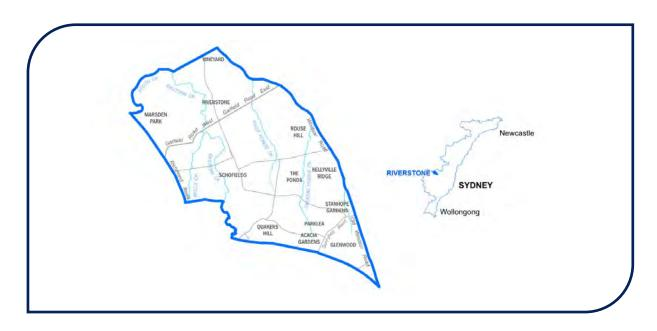
Early voting centres	4
Declared facilities	6
Election day voting centres	25

Election manager's office

• 2-4 Picrite Close, Pemulwuy NSW 2145

- Blacktown
- Greystanes
- Prospect election manager's office
- Sydney Town Hall

Riverstone



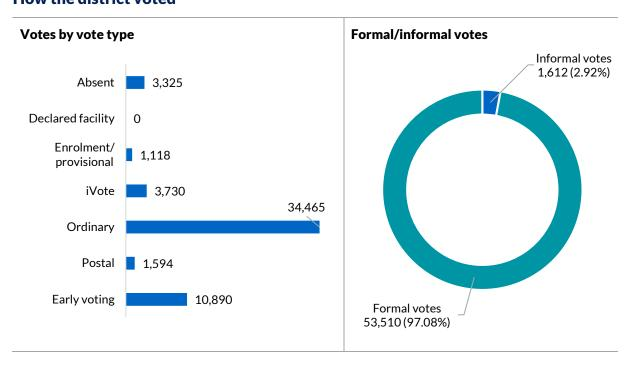
District summary

Successful candidate: CONOLLY Kevin, The Liberal Party of Australia, New South Wales Division

Enrolment: 59,899

Total votes: 55,122 **Formal:** 53,510 **Informal:** 1,612 **Formality:** 97.08%

How the district voted



Apparent failure to vote notices issued: 3,496

Apparent failure to vote notices issued as a percentage of the district electoral roll: 5.84%

CHRISTIE Annemarie	Australian Labor Party (NSW Branch)
CONOLLY Kevin	The Liberal Party of Australia, New South Wales Division
VAN VUCHT Alex	The Greens NSW

Candidates

Number registered: 3	Number nominated: 3
----------------------	---------------------

Election operations

Staffing

Election manager	1
Office assistants	50
Senior office assistants	7
Voting centre managers (including deputy VCMs)	30
Declaration vote issuing officers	55
Election officials	117
Total staff	260

Voting centres

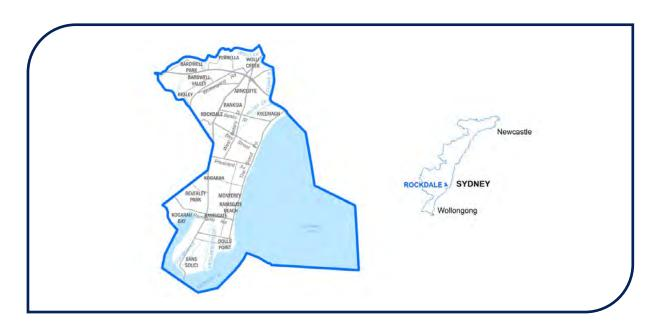
Early voting centres	4
Declared facilities	0
Election day voting centres	18

Election manager's office

• 235-257 Meurants Lane, Valentine Sports Park Glenwood NSW 2768

- Blacktown
- Riverstone election manager's office
- Stanhope Gardens
- Sydney Town Hall

Rockdale



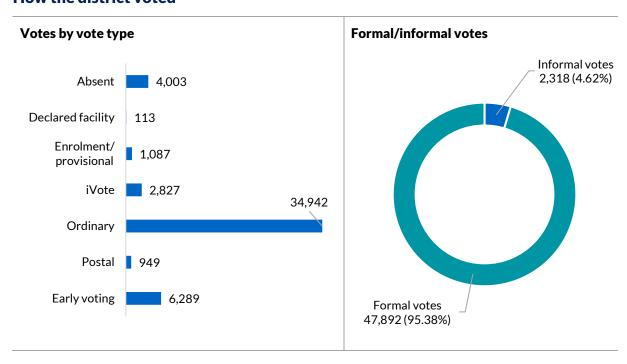
District summary

Successful candidate: KAMPER Steve, Australian Labor Party (NSW Branch)

Enrolment: 56,421

Total votes: 50,210 **Formal:** 47,892 **Informal:** 2,318 **Formality:** 95.38%

How the district voted



Apparent failure to vote notices issued: 4,315

Apparent failure to vote notices issued as a percentage of the district electoral roll: 7.65%

COLLAROS Paul	Animal Justice Party
FARAJ Hussein	Independent
HASSAN Sam	The Liberal Party of Australia, New South Wales Division
KAMPER Steve	Australian Labor Party (NSW Branch)
STRONG Peter	Australian Labor Party (NSW Branch) The Greens NSW

Candidates

Number registered: 6	Number nominated: 6
----------------------	---------------------

Election operations

Staffing

Election manager	1
Office assistants	50
Senior office assistants	5
Voting centre managers (including deputy VCMs)	33
Declaration vote issuing officers	70
Election officials	118
Total staff	277

Voting centres

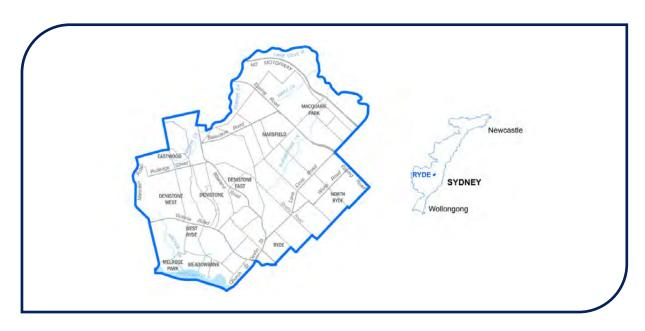
Early voting centres	2
Declared facilities	6
Election day voting centres	24

Election manager's office

• G01/81 Railway Street, Rockdale NSW 2216

- Rockdale election manager's office
- Sydney Town Hall

Ryde

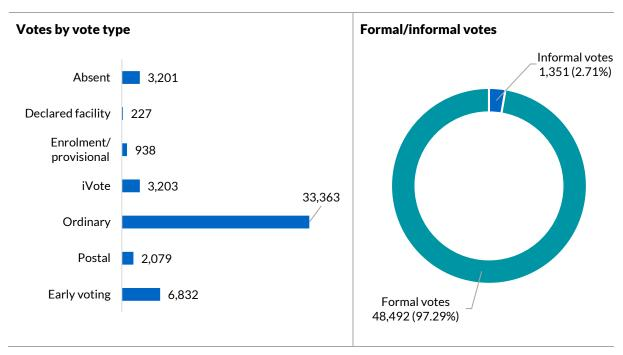


District summary

Successful candidate: DOMINELLO Victor, The Liberal Party of Australia, New South Wales Division

Enrolment: 54,881

How the district voted



Apparent failure to vote notices issued: 3,043

Apparent failure to vote notices issued as a percentage of the district electoral roll: 5.54%

BUSCH Steve	Australian Conservatives (NSW)
DE BRUYNE Christopher	Liberal Democratic Party
DOMINELLO Victor	The Liberal Party of Australia, New South Wales Division
KHATCHIGIAN Sophie	Keep Sydney Open Party
LARSEN Mark	Sustainable Australia (NSW)
LAXALE Jerome	Australian Labor Party (NSW Branch)
PETERS Lindsay	The Greens NSW
WORSLEY Julie	Christian Democratic Party (Fred Nile Group)
	<u> </u>

Candidates

Number registered: 8	Number nominated: 8
----------------------	---------------------

Election operations

Staffing

Election manager	1
Office assistants	34
Senior office assistants	8
Voting centre managers (including deputy VCMs)	34
Declaration vote issuing officers	68
Election officials	120
Total staff	265

Voting centres

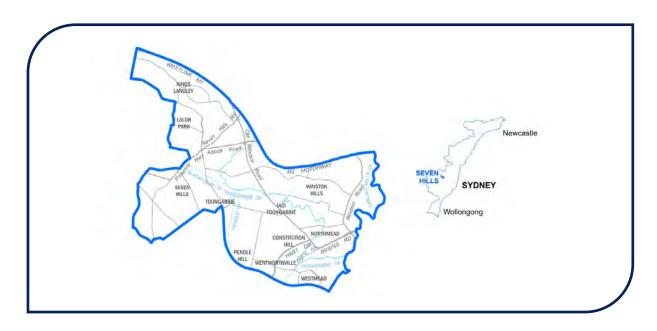
Early voting centres	3
Declared facilities	9
Election day voting centres	25

Election manager's office

• Suite 1.01 and 1.02, Cnr Trelawney & Rutledge Streets, Eastwood NSW 2122

- Ryde election manager's office
- Ryde
- Sydney Town Hall

Seven Hills



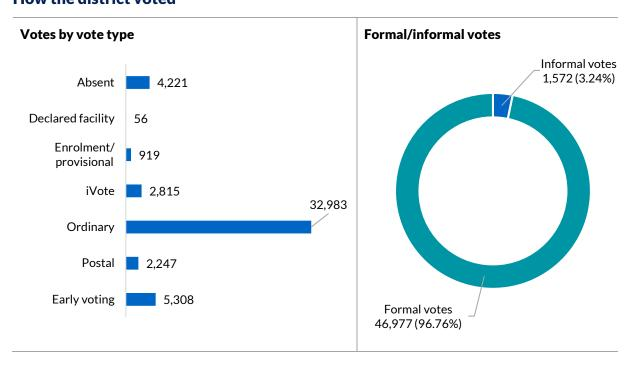
District summary

Successful candidate: TAYLOR Mark, The Liberal Party of Australia, New South Wales Division

Enrolment: 53,676

Total votes: 48,549 **Formal:** 46,977 **Informal:** 1,572 **Formality:** 96.76%

How the district voted



Apparent failure to vote notices issued: 3,221

Apparent failure to vote notices issued as a percentage of the district electoral roll: 6.00%

ATKINS Damien	The Greens NSW
CLAUS Eric	Sustainable Australia (NSW)
D'CRUZ Jude	Australian Conservatives (NSW)
OWEN Durga	Australian Labor Party (NSW Branch)
SEXTON Alan	Independent
TAYLOR Mark	The Liberal Party of Australia, New South Wales Division

Candidates

Number registered: 6	Number nominated: 6
----------------------	---------------------

Election operations

Staffing

Election manager	1
Office assistants	38
Senior office assistants	7
Voting centre managers (including deputy VCMs)	34
Declaration vote issuing officers	78
Election officials	127
Total staff	285

Voting centres

Early voting centres	4
Declared facilities	5
Election day voting centres	25

Election manager's office

• Unit 1/4A Foundry Road, Seven Hills NSW 2147

- Baulkham Hills
- Parramatta
- Seven Hills election manager's office
- Sydney Town Hall

Shellharbour



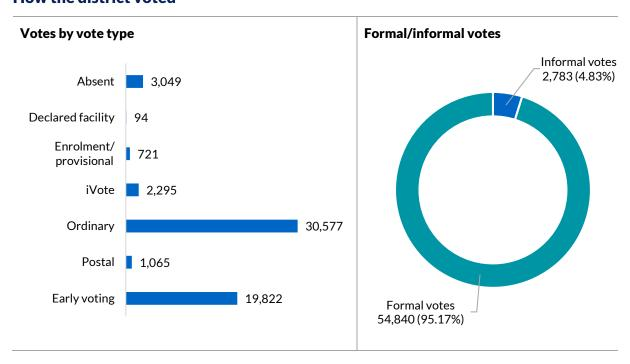
District summary

Successful candidate: WATSON Anna, Australian Labor Party (NSW Branch)

Enrolment: 62,909

Total votes: 57,623 **Formal:** 54,840 **Informal:** 2,783 **Formality:** 95.17%

How the district voted



Apparent failure to vote notices issued: 3,790

Apparent failure to vote notices issued as a percentage of the district electoral roll: 6.02%

WATSON Anna	Australian Labor Party (NSW Branch)
DIXON Jamie	The Greens NSW
DAVIS Ken	Sustainable Australia (NSW)
BITSCHKAT Shane	The Liberal Party of Australia, New South Wales Division

Candidates

Number registered: 4	Number nominated: 4
----------------------	---------------------

Election operations

Staffing

Election manager	1
Office assistants	56
Senior office assistants	6
Voting centre managers (including deputy VCMs)	32
Declaration vote issuing officers	48
Election officials	104
Total staff	247

Voting centres

Early voting centres	4
Declared facilities	3
Election day voting centres	22

Election manager's office

• 4 Woolworths Avenue, Lake Illawarra NSW 2528

- Dapto
- Shellharbour election manager's office
- Sydney Town Hall
- Wollongong

South Coast



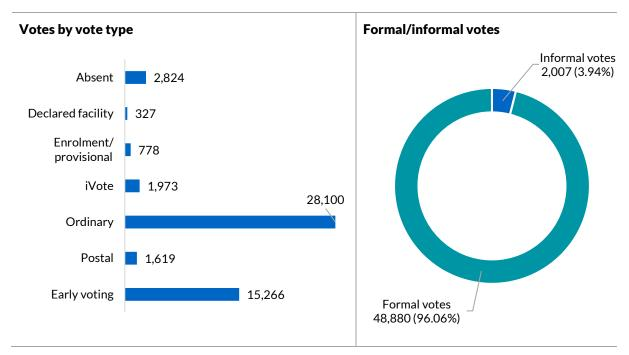
District summary

Successful candidate: HANCOCK Shelley, The Liberal Party of Australia, New South Wales Division

Enrolment: 56,922

Total votes: 50,887 **Formal:** 48,880 **Informal:** 2,007 **Formality:** 96.06%

How the district voted



Apparent failure to vote notices issued: 4,155

Apparent failure to vote notices issued as a percentage of the district electoral roll: 7.30%

ALLDRICK Annette	Country Labor Party
HANCOCK Shelley	The Liberal Party of Australia, New South Wales Division
STEPHENSON Kim	The Greens NSW

Candidates

Number registered: 3	Number nominated: 3
----------------------	---------------------

Election operations

Staffing

Election manager	1
Office assistants	49
Senior office assistants	5
Voting centre managers (including deputy VCMs)	32
Declaration vote issuing officers	65
Election officials	85
Total staff	237

Voting centres

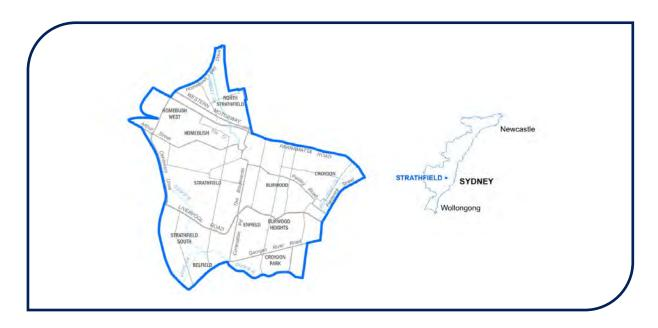
Early voting centres	3
Declared facilities	11
Election day voting centres	28

Election manager's office

• Unit 1, 10 Pleasant Way, Nowra NSW 2541

- South Coast election manager's office
- Sydney Town Hall
- Ulladulla

Strathfield



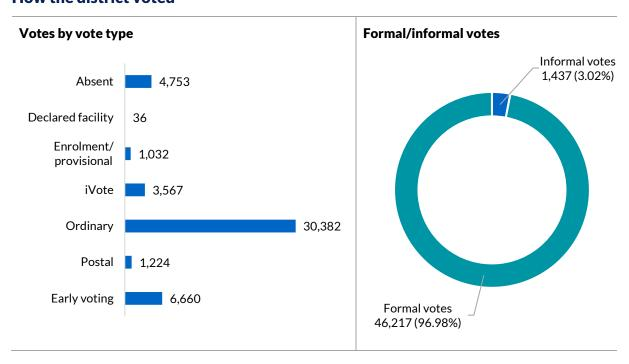
District summary

Successful candidate: MCKAY Jodi, Australian Labor Party (NSW Branch)

Enrolment: 53,451

Total votes: 47,654 **Formal:** 46,217 **Informal:** 1,437 **Formality:** 96.98%

How the district voted



Apparent failure to vote notices issued: 4,075

Apparent failure to vote notices issued as a percentage of the district electoral roll: 7.62%

FLETCHER Simon	Animal Justice Party
LIANG Jack	Australian Conservatives (NSW)
MacLEOD Crisetta	The Greens NSW
MADIRAZZA Philip	The Liberal Party of Australia, New South Wales Division
MCKAY Jodi	Australian Labor Party (NSW Branch)
OREKONDY Vinay	Keep Sydney Open Party

Candidates

Number registered: 6	Number nominated: 6
----------------------	---------------------

Election operations

Staffing

Election manager	1
Office assistants	55
Senior office assistants	5
Voting centre managers (including deputy VCMs)	31
Declaration vote issuing officers	61
Election officials	108
Total staff	261

Voting centres

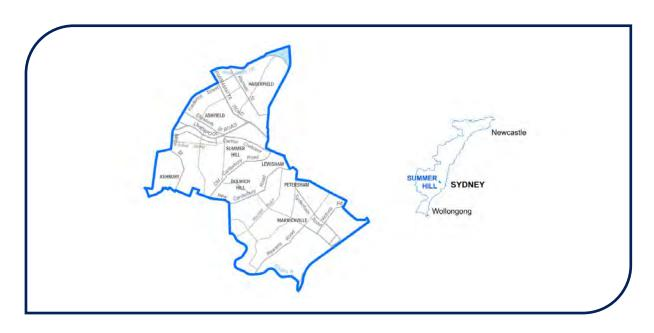
Early voting centres	2
Declared facilities	5
Election day voting centres	21

Election manager's office

• 46 Burwood Road, Burwood NSW 2134

- Strathfield election manager's office
- Sydney Town Hall

Summer Hill

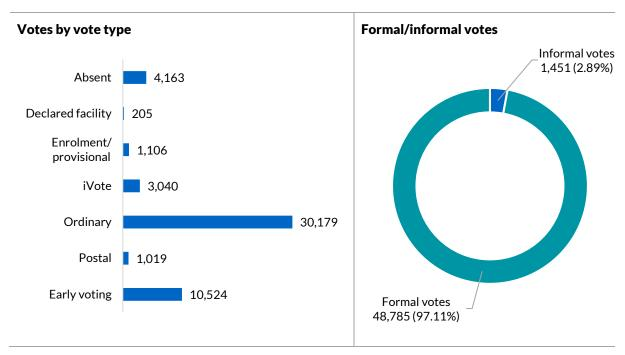


District summary

Successful candidate: HAYLEN Jo, Australian Labor Party (NSW Branch)

Enrolment: 56,545

How the district voted



Apparent failure to vote notices issued: 4,466

Apparent failure to vote notices issued as a percentage of the district electoral roll: 7.90%

HAYLEN Jo	Australian Labor Party (NSW Branch)
MAKRIS Andrea	Keep Sydney Open Party
RAUE Tom	The Greens NSW
ROMANOVSKY Teresa	Animal Justice Party
SINDEN Dale	Sustainable Australia (NSW)
WEI Leo	The Liberal Party of Australia, New South Wales Division

Candidates

Number registered: 8	Number nominated: 6
----------------------	---------------------

Election operations

Staffing

Election manager	1
Office assistants	49
Senior office assistants	9
Voting centre managers (including deputy VCMs)	33
Declaration vote issuing officers	68
Election officials	100
Total staff	260

Voting centres

Early voting centres	3
Declared facilities	6
Election day voting centres	24

Election manager's office

• 310 Marrickville Road, Marrickville NSW 2204

- Ashfield
- Summer Hill election manager's office
- Sydney Town Hall

Swansea

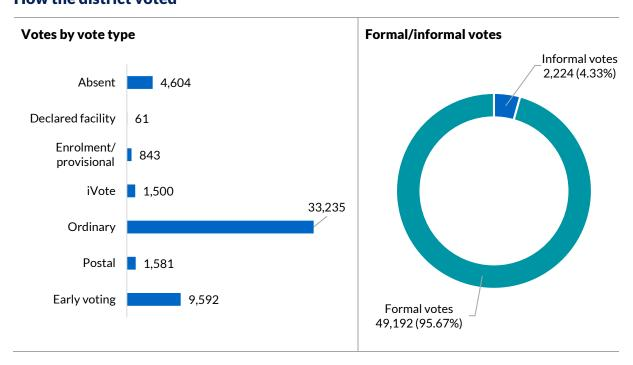


District summary

Successful candidate: CATLEY Yasmin, Australian Labor Party (NSW Branch)

Enrolment: 56,681

How the district voted



Apparent failure to vote notices issued: 3,589

Apparent failure to vote notices issued as a percentage of the district electoral roll: 6.33%

BOWMAN Dean	The Liberal Party of Australia, New South Wales Division	
CATLEY Yasmin	Australian Labor Party (NSW Branch)	
RISELEY Julia	Animal Justice Party	
SEDDON Glenn	Australian Conservatives (NSW)	
WILLIAMSON Doug	The Greens NSW	

Candidates

Number registered: 5	Number nominated: 5
----------------------	---------------------

Election operations

Staffing

Total staff	238
Other	0
Election officials	111
Declaration vote issuing officers	49
Voting centre managers (including deputy VCMs)	36
Senior office assistants	8
Office assistants	33
Election manager	1

Voting centres

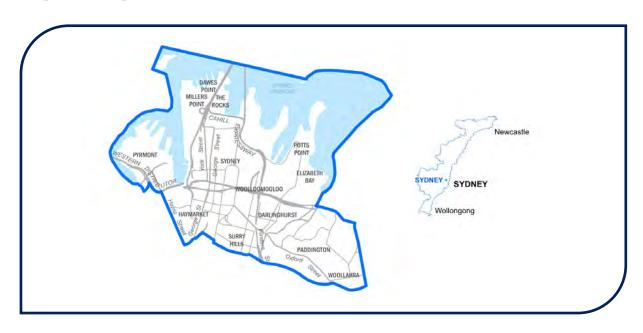
Early voting centres	5
Declared facilities	3
Election day voting centres	23

Election manager's office

• 554-556 Pacific Highway, Belmont NSW 2280

- Blue Haven
- Swansea election manager's office
- Swansea
- Sydney Town Hall
- Toukley

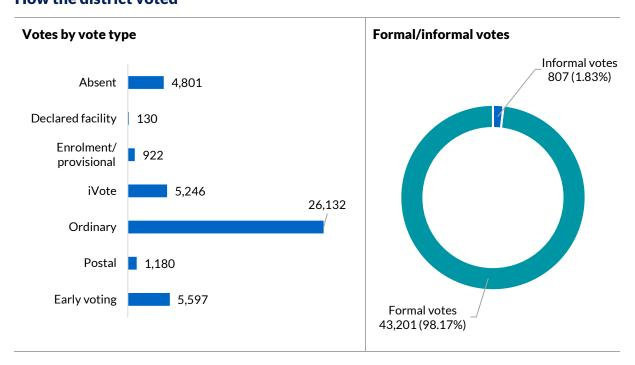
Sydney



District summary

Successful candidate: GREENWICH Alex, Independent			
Enrolment: 55,131			
Total votes: 44,008	Formal: 43,201	Informal: 807	Formality: 98.17%

How the district voted



Apparent failure to vote notices issued: 7,638

Apparent failure to vote notices issued as a percentage of the district electoral roll: 13.85%

The Small Business Party
The Liberal Party of Australia, New South Wales Division
Independent
The Greens NSW
Australian Labor Party (NSW Branch)
Sustainable Australia (NSW)

Candidates

Number registered: 6	Number nominated: 6
----------------------	---------------------

Election operations

Staffing

Election manager	1
Office assistants	55
Senior office assistants	6
Voting centre managers (including deputy VCMs)	26
Declaration vote issuing officers	65
Election officials	72
Sydney Town Hall staff	52
Total staff	277

Voting centres

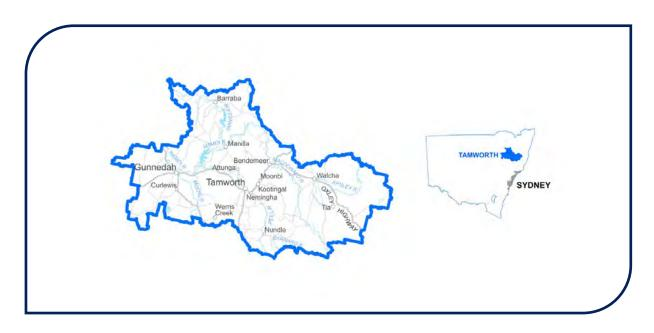
Early voting centres	2
Declared facilities	8
Election day voting centres	18

Election manager's office

• Level 9, Suite 02, 56 Pitt Street, Sydney NSW 2000

- Sydney election manager's office
- Sydney Town Hall

Tamworth



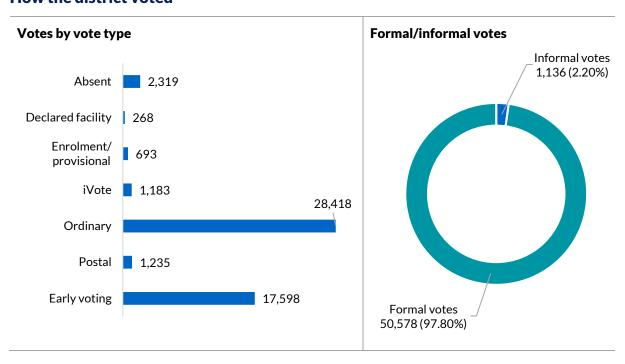
District summary

Successful candidate: ANDERSON Kevin, National Party of Australia - NSW

Enrolment: 56,751

Total votes: 51,714 **Formal:** 50,578 **Informal:** 1,136 **Formality:** 97.80%

How the district voted



Apparent failure to vote notices issued: 3,907

Apparent failure to vote notices issued as a percentage of the district electoral roll: 6.88%

ANDERSON Kevin	National Party of Australia - NSW	
BACON Jeff	Shooters, Fishers and Farmers Party (NSW) Incorporated	
GUNNING Robin	The Greens NSW	
HALL Emma	Animal Justice Party	
MEARS Steve	Country Labor Party	
RODDA Mark	Independent	

Candidates

Number registered: 6	Number nominated: 6
----------------------	---------------------

Election operations

Staffing

Election manager	1
Office assistants	65
Senior office assistants	7
Voting centre managers (including deputy VCMs)	41
Declaration vote issuing officers	42
Election officials	101
Total staff	257

Voting centres

Early voting centres	3
Declared facilities	9
Election day voting centres	36

Election manager's office

• 247 Peel Street, Tamworth NSW 2340

- Gunnedah
- Sydney Town Hall
- Tamworth election manager's office

Terrigal



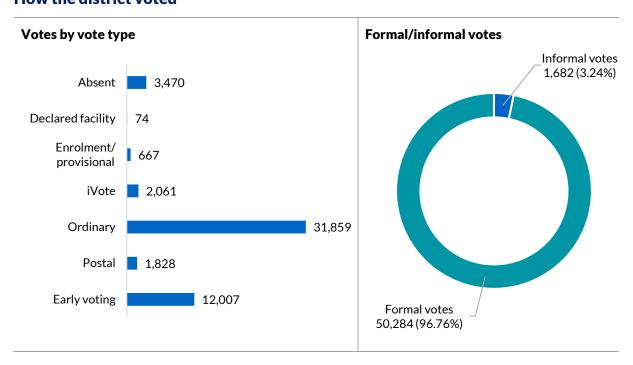
District summary

Successful candidate: CROUCH Adam, The Liberal Party of Australia, New South Wales Division

Enrolment: 57,504

Total votes: 51,966 **Formal:** 50,284 **Informal:** 1,682 **Formality:** 96.76%

How the district voted



Apparent failure to vote notices issued: 3,501

Apparent failure to vote notices issued as a percentage of the district electoral roll: 6.09%

BLAIKIE Ross	Australian Conservatives (NSW)
CHESTNUT Gary	Independent
COLEMAN Flavia	Animal Justice Party
CROUCH Adam	The Liberal Party of Australia, New South Wales Division
DOYLE Bob	The Greens NSW
RIGG Wayne	Sustainable Australia (NSW)
SUNDSTROM Jeff	Australian Labor Party (NSW Branch)

Candidates

Number registered: 8	Number nominated: 7
----------------------	---------------------

Election operations

Staffing

Election manager	1
Office assistants	53
Senior office assistants	8
Voting centre managers (including deputy VCMs)	34
Declaration vote issuing officers	52
Election officials	101
Total staff	249

Voting centres

Early voting centres	5
Declared facilities	2
Election day voting centres	24

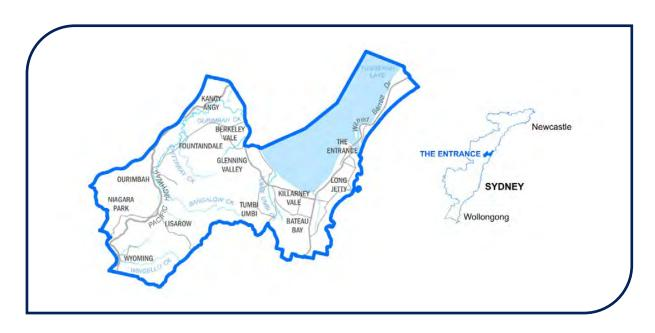
Election manager's office

• 199 The Entrance Road, Erina NSW 2250

- Gosford
- Terrigal election manager's office
- Woy Woy

- Sydney Town Hall
- Terrigal

The Entrance

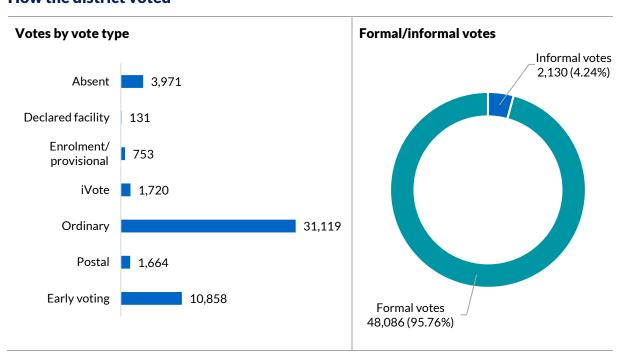


District summary

Successful candidate: MEHAN David, Australian Labor Party (NSW Branch)

Enrolment: 56,363

How the district voted



Apparent failure to vote notices issued: 3,971

Apparent failure to vote notices issued as a percentage of the district electoral roll: 7.05%

ERVIN Hadden	Australian Conservatives (NSW)
FITZPATRICK Jake	Keep Sydney Open Party
JONES Margaret	Sustainable Australia (NSW)
MEHAN David	Australian Labor Party (NSW Branch)
PEARSON Stephen	The Greens NSW
PERREM Brian	The Liberal Party of Australia, New South Wales Division
RICHARDS Maddy	Animal Justice Party
	-

Candidates

Number registered: 7	Number nominated: 7
----------------------	---------------------

Election operations

Staffing

Election manager	1
Office assistants	39
Senior office assistants	8
Voting centre managers (including deputy VCMs)	34
Declaration vote issuing officers	56
Election officials	112
Total staff	250

Voting centres

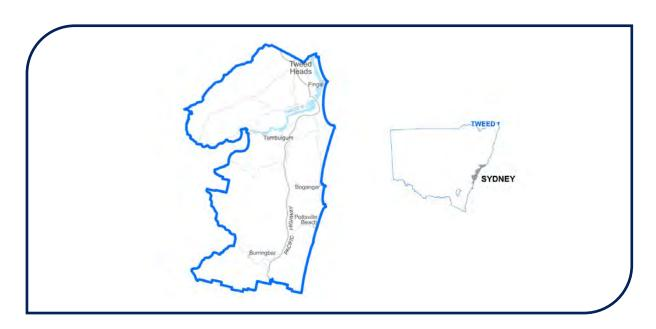
Early voting centres	4
Declared facilities	7
Election day voting centres	23

Election manager's office

• 4/165-171 The Entrance Road, The Entrance NSW 2261

- Gosford
- Sydney Town Hall
- The Entrance election manager's office
- Wyong

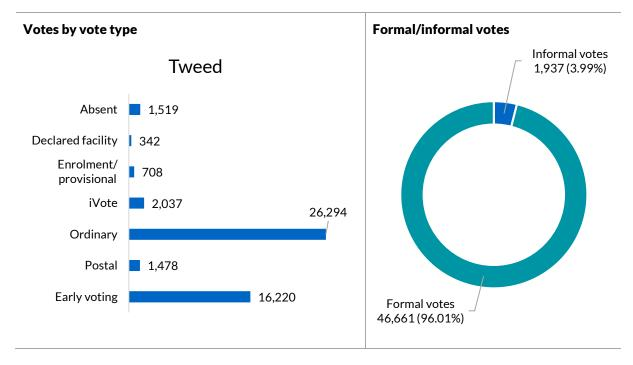
Tweed



District summary

Successful candidate:	PROVEST Geoff, Nation	al Party of Australia - NSW	1
Enrolment: 56,940			
Total votes: 48,598	Formal: 46,661	Informal: 1,937	Formality: 96.01%

How the district voted



Apparent failure to vote notices issued: 5,856

Apparent failure to vote notices issued as a percentage of the district electoral roll: 10.28%

PROVEST Geoff	National Party of Australia - NSW
McDONALD Ronald	Sustainable Australia (NSW)
HEARDER Susie	Animal Justice Party
FENELON Bill	The Greens NSW
ELLIOT Craig	Country Labor Party

Candidates

Number registered: 5	Number nominated: 5
----------------------	---------------------

Election operations

Staffing

Election manager	1
Office assistants	41
Senior office assistants	7
Voting centre managers (including deputy VCMs)	29
Declaration vote issuing officers	37
Election officials	91
Total staff	206

Voting centres

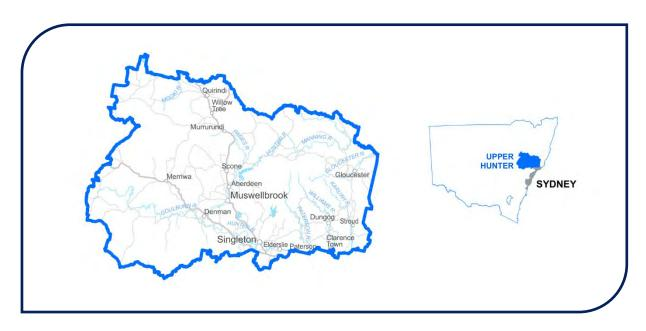
Early voting centres	4
Declared facilities	13
Election day voting centres	21

Election manager's office

• 77 Minjungbal Drive, Tweed Heads South NSW 2486

- Murwillumbah
- Sydney Town Hall
- Tweed election manager's office
- Tweed Heads

Upper Hunter

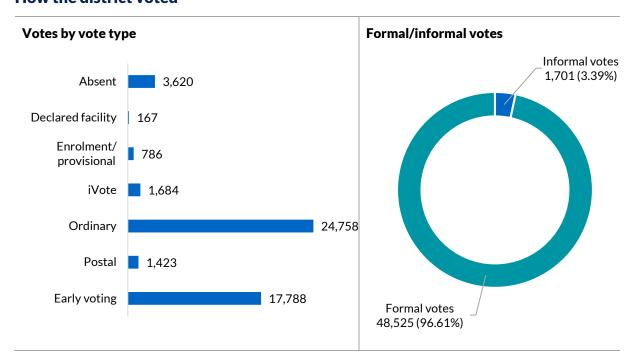


District summary

Successful candidate: JOHNSEN Michael, National Party of Australia - NSW

Enrolment: 55,471

How the district voted



Apparent failure to vote notices issued: 3,985

Apparent failure to vote notices issued as a percentage of the district electoral roll: 7.18%

BLAIR Calum	Sustainable Australia (NSW)
DAGG Melanie	Country Labor Party
ELLIS Mark	Liberal Democratic Party
JOHNSEN Michael	National Party of Australia - NSW
LONERGAN Tony	The Greens NSW
ROBERTSON Claire	Animal Justice Party
STRETTON Richard	Christian Democratic Party (Fred Nile Group)
WATTS Lee	Shooters, Fishers and Farmers Party (NSW) Incorporated
	·

Candidates

Number registered: 9	Number nominated: 8
----------------------	---------------------

Election operations

Staffing

Election manager	1
Office assistants	54
Senior office assistants	10
Voting centre managers (including deputy VCMs)	45
Declaration vote issuing officers	35
Election officials	97
Total staff	242

Voting centres

Early voting centres	7
Declared facilities	14
Election day voting centres	41

Election manager's office

Shops 5, 6 & 9, 157-159 John Street, Singleton NSW 2330

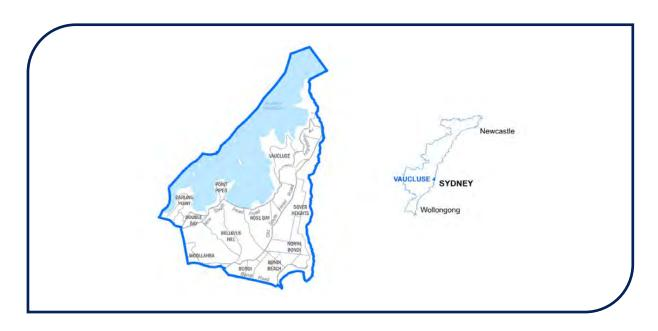
Early voting centre locations

- Dungog
- Scone
- Gloucester

- Sydney Town Hall
- Muswellbrook
- Upper Hunter election manager's office

Quirindi

Vaucluse



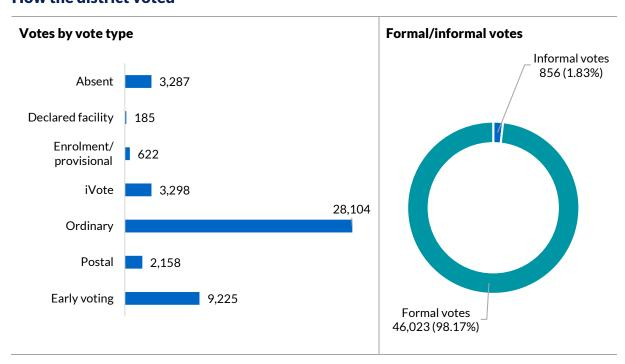
District summary

Successful candidate: UPTON Gabrielle, The Liberal Party of Australia, New South Wales Division

Enrolment: 56,448

Total votes: 46,879 **Formal:** 46,023 **Informal:** 856 **Formality:** 98.17%

How the district voted



Apparent failure to vote notices issued: 5,838

Apparent failure to vote notices issued as a percentage of the district electoral roll: 10.34%

DOYLE Deb	Animal Justice Party
DUNNE Kay	Sustainable Australia (NSW)
GUTTMAN-JONES Miriam	Independent
KULAKAUSKAS Lenore	Australian Labor Party (NSW Branch)
MACSMITH Mark	Keep Sydney Open Party
McEWIN Megan	The Greens NSW
UPTON Gabrielle	The Liberal Party of Australia, New South Wales Division

Candidates

Number registered: 7	Number nominated: 7
ramber registered.	Transcriber nerminatear,

Election operations

Staffing

Election manager	1
Office assistants	45
Senior office assistants	6
Voting centre managers (including deputy VCMs)	27
Declaration vote issuing officers	56
Election officials	88
Total staff	223

Voting centres

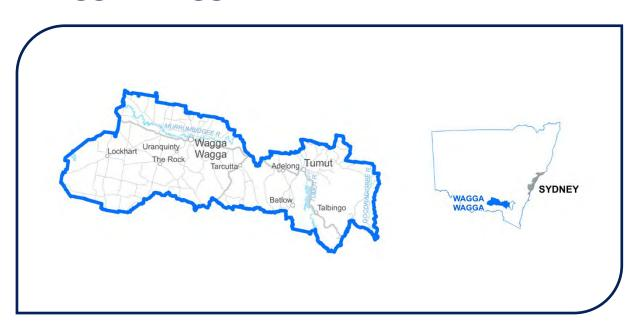
Early voting centres	3
Declared facilities	5
Election day voting centres	20

Election manager's office

• 657 Old South Head Road, Rose Bay NSW 2029

- Bondi Junction
- Sydney Town Hall
- Vaucluse election manager's office

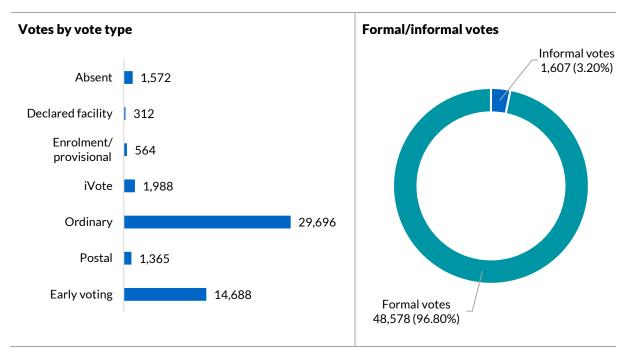
Wagga Wagga



District summary

Successful candidate: McGIRR Joe, Independent			
Enrolment: 55,688			
Total votes: 50,185	Formal: 48,578	Informal: 1,607	Formality: 96.80%

How the district voted



Apparent failure to vote notices issued: 3,715

Apparent failure to vote notices issued as a percentage of the district electoral roll: 6.67%

GOODLASS Ray	The Greens NSW
HAYES Dan	Country Labor Party
MCDONAGH Seb	Shooters, Fishers and Farmers Party (NSW) Incorporated
McGIRR Joe	Independent
POWELL Mackenna	National Party of Australia - NSW
QUADE Matt	Independent
TAGGART Colin	Australian Conservatives (NSW)

Candidates

Number registered: 7	Number nominated: 7
----------------------	---------------------

Election operations

Staffing

Election manager	1
Office assistants	49
Senior office assistants	6
Voting centre managers (including deputy VCMs)	39
Declaration vote issuing officers	45
Election officials	101
Total staff	241

Voting centres

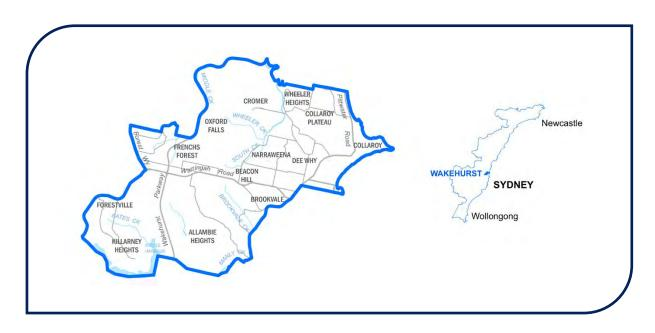
Early voting centres	3
Declared facilities	14
Election day voting centres	30

Election manager's office

• 72 Fitzmaurice Street, Wagga Wagga NSW 2650

- Sydney Town Hall
- Tumut
- Wagga Wagga election manager's office

Wakehurst



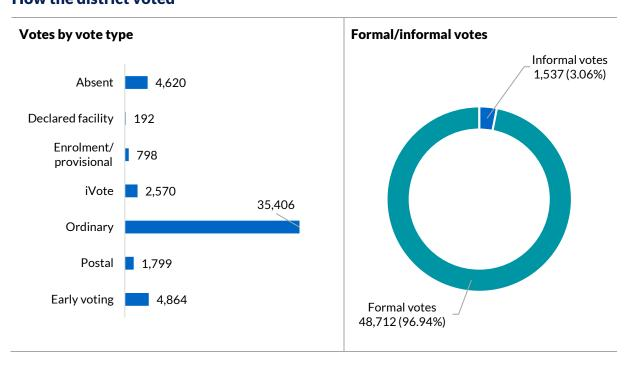
District summary

Successful candidate: HAZZARD Brad, The Liberal Party of Australia, New South Wales Division

Enrolment: 55,814

Total votes: 50,249 **Formal:** 48,712 **Informal:** 1,537 **Formality:** 96.94%

How the district voted



Apparent failure to vote notices issued: 3,360

Apparent failure to vote notices issued as a percentage of the district electoral roll: 6.02%

HAZZARD Brad	The Liberal Party of Australia, New South Wales Division
HOUGH Darren	Independent
MAWSON Greg	Sustainable Australia (NSW)
SCHULTZ Katika	Keep Sydney Open Party
SHARPE Chris	Australian Labor Party (NSW Branch)
SORENSEN Susan	Animal Justice Party
ZAHARIAS Lilith	The Greens NSW

Candidates

Number registered: 7	Number nominated: 7
----------------------	---------------------

Election operations

Staffing

Election manager	1
Office assistants	30
Senior office assistants	6
Voting centre managers (including deputy VCMs)	34
Declaration vote issuing officers	55
Election officials	115
Total staff	241

Voting centres

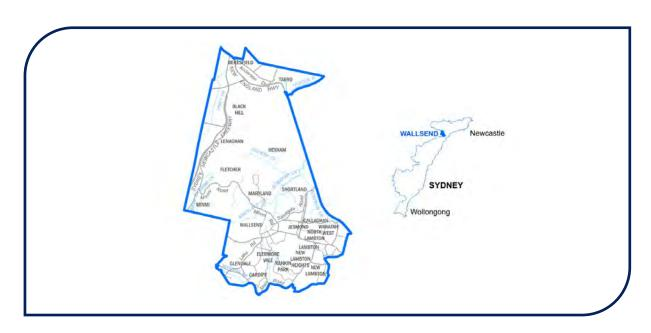
Early voting centres	3
Declared facilities	7
Election day voting centres	23

Election manager's office

14 Aquatic Drive, Suite G.01 Forestridge Business Park Frenchs Forest NSW 2086

- Dee Why
- Sydney Town Hall
- Wakehurst election manager's office

Wallsend



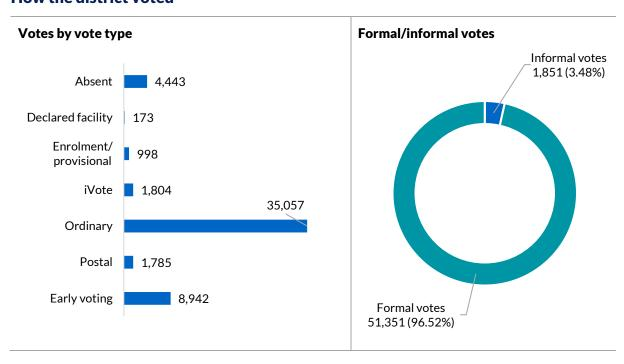
District summary

Successful candidate: HORNERY Sonia, Australian Labor Party (NSW Branch)

Enrolment: 59,050

Total votes: 53,202 **Formal:** 51,351 **Informal:** 1,851 **Formality:** 96.52%

How the district voted



Apparent failure to vote notices issued: 3,974

Apparent failure to vote notices issued as a percentage of the district electoral roll: 6.73%

DE VRIES Fiona	Australian Conservatives (NSW)
FRANCIS-COAN Sinead	The Greens NSW
GUNDRY Toni	Animal Justice Party
HORNERY Sonia	Australian Labor Party (NSW Branch)
TRAPPETT Nicholas	The Liberal Party of Australia, New South Wales Division

Candidates

Number registered: 5	Number nominated: 5
----------------------	---------------------

Election operations

Staffing

Election manager	1
Office assistants	35
Senior office assistants	6
Voting centre managers (including deputy VCMs)	36
Declaration vote issuing officers	58
Election officials	113
Total staff	249

Voting centres

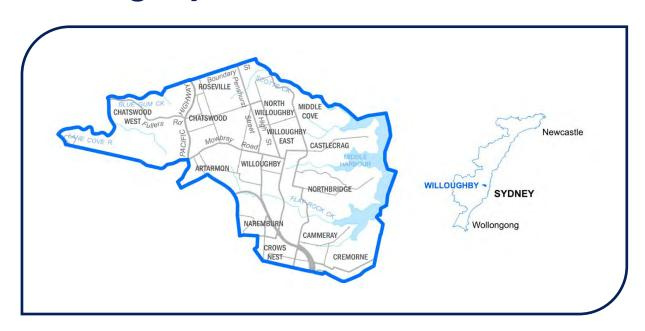
Early voting centres	3
Declared facilities	12
Election day voting centres	26

Election manager's office

• 100 Nelson Street, Wallsend NSW 2287

- Newcastle
- Sydney Town Hall
- Wallsend election manager's office

Willoughby



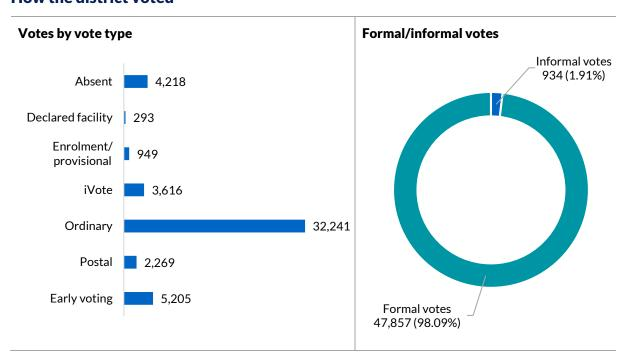
District summary

Successful candidate: BEREJIKLIAN Gladys, The Liberal Party of Australia, New South Wales Division

Enrolment: 54,508

Total votes: 48,791 **Formal:** 47,857 **Informal:** 934 **Formality:** 98.09%

How the district voted



Apparent failure to vote notices issued: 3,331

Apparent failure to vote notices issued as a percentage of the district electoral roll: 6.11%

BENNETT Emma	Animal Justice Party
BEREJIKLIAN Gladys	The Liberal Party of Australia, New South Wales Division
CROWLEY Tom	Keep Sydney Open Party
GRAHAM Greg	Sustainable Australia (NSW)
KEOGH Daniel	The Greens NSW
MEOW-MEOW Meow-Ludo	Flux NSW
PENN Larissa	Independent
REISS Justin	Australian Labor Party (NSW Branch)
	- I

Candidates

Number registered: 8	Number nominated: 8
----------------------	---------------------

Election operations

Staffing

Election manager	1
Office assistants	34
Senior office assistants	5
Voting centre managers (including deputy VCMs)	32
Declaration vote issuing officers	66
Election officials	107
Total staff	245

Voting centres

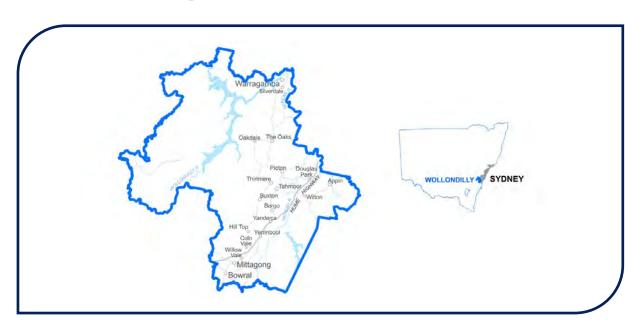
Early voting centres	2
Declared facilities	7
Election day voting centres	25

Election manager's office

Part ground floor, Central Plaza, 501 Victoria Avenue, Chatswood NSW 2067

- Sydney Town Hall
- Willoughby election manager's office

Wollondilly



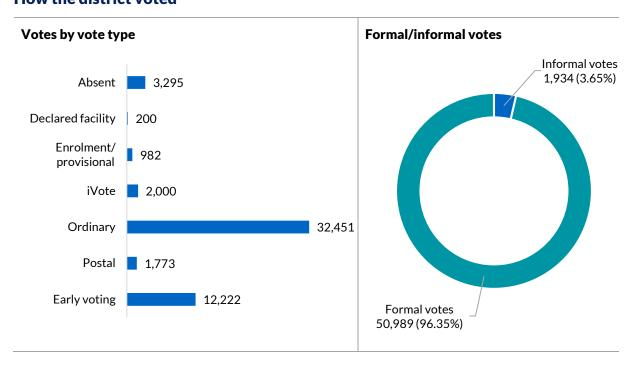
District summary

Successful candidate: SMITH Nathaniel, The Liberal Party of Australia, New South Wales Division

Enrolment: 57,397

Total votes: 52,923 **Formal:** 50,989 **Informal:** 1,934 **Formality:** 96.35%

How the district voted



Apparent failure to vote notices issued: 3,474

Apparent failure to vote notices issued as a percentage of the district electoral roll: 6.05%

BLACK Mitchell	Liberal Democratic Party
BOLWELL Jason	Shooters, Fishers and Farmers Party (NSW) Incorporated
DAVIDSON Jo-Ann	Country Labor Party
EDWARDS Heather	Animal Justice Party
FENTON Charlie	Pauline Hanson's One Nation
HANNAN Judy	Independent
POWELL David	The Greens NSW
SMITH Nathaniel	The Liberal Party of Australia, New South Wales Division

Candidates

Number registered: 8	Number nominated: 8
----------------------	---------------------

Election operations

Staffing

Election manager	1
Office assistants	56
Senior office assistants	7
Voting centre managers (including deputy VCMs)	37
Declaration vote issuing officers	57
Election officials	115
Total staff	273

Voting centres

Early voting centres	4
Declared facilities	5
Election day voting centres	27

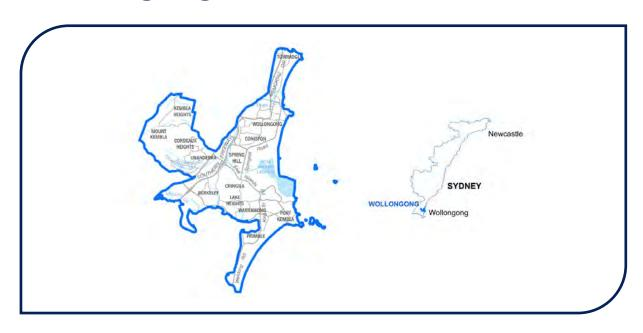
Election manager's office

• 67 Main Street, Mittagong NSW 2575

- Camden
- Tahmoor

- Sydney Town Hall
- Wollondilly election manager's office

Wollongong



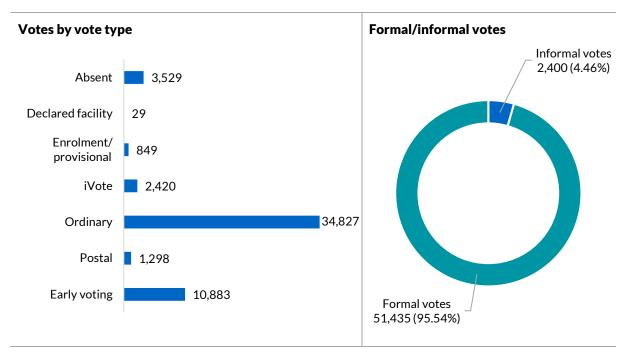
District summary

Successful candidate: SCULLY Paul, Australian Labor Party (NSW Branch)

Enrolment: 60,829

Total votes: 53,835 **Formal:** 51,435 **Informal:** 2,400 **Formality:** 95.54%

How the district voted



Apparent failure to vote notices issued: 4,467

Apparent failure to vote notices issued as a percentage of the district electoral roll: 7.34%

ANTHONY Andrew	Sustainable Australia (NSW)
ARCIONI Benjamin	The Greens NSW
BANK Benjamin	Animal Justice Party
FITZPATRICK Zachary	The Liberal Party of Australia, New South Wales Division
HEHIR James	Keep Sydney Open Party
NASTOSKI Nikola	Independent
SCULLY Paul	Australian Labor Party (NSW Branch)

Candidates

Number registered: 7	Number nominated: 7
ramber registered.	Transcriber nerminatear,

Election operations

Staffing

Election manager	1
Office assistants	45
Senior office assistants	11
Voting centre managers (including deputy VCMs)	40
Declaration vote issuing officers	74
Election officials	124
Total staff	295

Voting centres

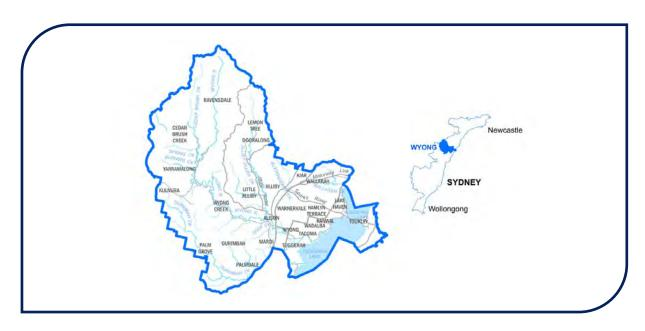
Early voting centres	4
Declared facilities	2
Election day voting centres	30

Election manager's office

• 273 Crown Street, Wollongong NSW 2500

- Dapto
- Lake Illawarra
- Sydney Town Hall
- Wollongong election manager's office

Wyong



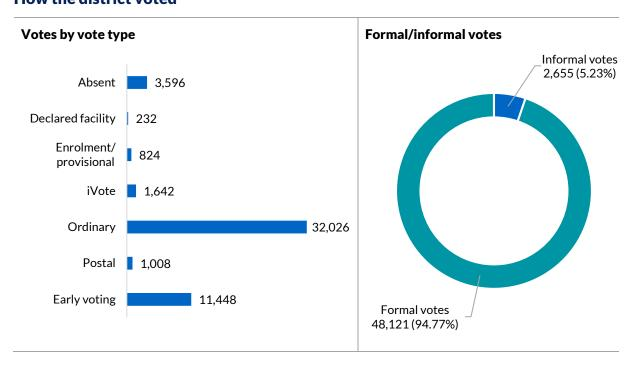
District summary

Successful candidate: HARRIS David, Australian Labor Party (NSW Branch)

Enrolment: 57,477

Total votes: 50,776 **Formal:** 48,121 **Informal:** 2,655 **Formality:** 94.77%

How the district voted



Apparent failure to vote notices issued: 4,858

Apparent failure to vote notices issued as a percentage of the district electoral roll: 8.45%

HARRIS David	Australian Labor Party (NSW Branch)
LI-CANTWELL Ying Shu	The Liberal Party of Australia, New South Wales Division
STEVENSON Martin	Australian Conservatives (NSW)
WYNN Sue	The Greens NSW

Candidates

Number registered: 4	Number nominated: 4
----------------------	---------------------

Election operations

Staffing

Election manager	1
Office assistants	44
Senior office assistants	8
Voting centre managers (including deputy VCMs)	36
Declaration vote issuing officers	53
Election officials	101
Total staff	243

Voting centres

Early voting centres	5
Declared facilities	11
Election day voting centres	28

Election manager's office

• Unit B4, 4 Dulmison Ave, North Wyong Industrial Estate Wyong NSW 2259

- Blue Haven
- Sydney Town Hall
- Toukley
- Wyong election manager's office
- Wyong