

Albury City Council • Ballina Shire Council • Balranald Shire Council • Bega Valley Shire Council • Bellingen Shire Council • Bogan Shire Council • Blacktown City Council • Bland Shire Council • Blue Mountains City Council • Bogan Shire Council • The Council • The Council • Council • Bogan Shire Council • Cambelltown City Council • Carrathool Shire Council • Cessnock City Council Clarence Valley Council • Cobar Shire Council • Coffs Harbour City Council • Coolamon Shire Council • Coonamble Shire Council • Cobar Shire Council • Coffs Harbour City Council • Coolamon Shire Council • Coonamble Shire Council • Council • Coolamon Shire Council • Coonamble Shire Council • Council • Coolamon Shire Council • Coonamble Shire Council • Council • Coonamble Shire Council • Coolamon Shire Council • Coolamon Shire Council • Coonamble Shire Council • Coolamon Shire Council • Colamon Shire Council • Coolamon Shire Council • Colamon Shire Council • Coolamon Shire Council • C

SUPPLEMENTARY REPORT - INDIVIDUAL COUNCILS

Contents

Albury City Council Report	7
Ballina Shire Council Report	12
Balranald Shire Council Report	15
Bega Valley Shire Council Report	18
Bellingen Shire Council Report	21
Berrigan Shire Council Report	24
Blacktown City Council Report	27
Bland Shire Council Report	32
Blue Mountains City Council Report	35
Bogan Shire Council Report	39
The Council of the Shire of Bourke Report	42
Brewarrina Shire Council Report	45
The Council of the City of Broken Hill Report	48
Byron Shire Council Report	52
Camden Council Report	56
Campbelltown City Council Report	60
Carrathool Shire Council Report	65
Cessnock City Council Report	67
Clarence Valley Council Report	71
Cobar Shire Council Report	74
Coffs Harbour City Council Report	77
Coolamon Shire Council Report	81
Coonamble Shire Council Report	83
Cowra Shire Council Report	86
Eurobodalla Shire Council Report	89
Forbes Shire Council Report	93
Gilgandra Shire Council Report	96
Glen Innes Severn Council Report	99
Goulburn Mulwaree Council Report	102
Greater Hume Shire Council Report	105
Griffith City Council Report	108
Gwydir Shire Council Report	112

Hawkesbury City Council Report	115
Hay Shire Council Report	119
Inverell Shire Council Report	122
Junee Shire Council Report	125
The Council of the Municipality of Kiama Report	128
Kyogle Council Report	131
Lachlan Shire Council Report	134
Leeton Shire Council Report	137
Lismore City Council Report	140
City of Lithgow Council Report	144
Liverpool City Council Report	148
Liverpool Plains Shire Council Report	152
Lockhart Shire Council Report	155
Mid-Western Regional Council Report	158
Moree Plains Shire Council Report	162
Muswellbrook Shire Council Report	165
Nambucca Shire Council Report	168
Narrabri Shire Council Report	171
Narrandera Shire Council Report	174
Narromine Shire Council Report	177
Parkes Shire Council Report	180
Port Macquarie-Hastings Council Report	183
Richmond Valley Council Report	187
Shoalhaven City Council Report	190
Singleton Council Report	194
Sutherland Shire Council Report	197
Council of the City of Sydney Report	201
Tamworth Regional Council Report	205
Temora Shire Council Report	208
Tenterfield Shire Council Report	211
Tweed Shire Council Report	214
Upper Hunter Shire Council Report	218
Upper Lachlan Shire Council Report	221
Uralla Shire Council Report	224

The Council of the City of Wagga Wagga Report	227
Walcha Council Report	231
Walgett Shire Council Report	234
Warren Shire Council Report	237
Warrumbungle Shire Council Report	240
Weddin Shire Council Report	243
Wentworth Shire Council Report	246
Wingecarribee Shire Council Report	249
Wollondilly Shire Council Report	253
Yass Valley Council Report	257

Introduction

On 10 September 2016, the NSW Electoral Commission (NSWEC) conducted elections on behalf of 75 NSW councils. We also conducted a separate election on 29 October 2016 for Tweed Shire Council, after the death of a candidate during the election period forced the postponement of that election.

Five councils (Fairfield, Gunnedah, Kempsey, Lake Macquarie and Penrith) chose to conduct their own elections.

In total, we were responsible for 144 individual elections in 63 wards and 58 undivided council areas. There were 679 councillor positions available in the114 contested councillor elections and seven uncontested councillor elections. There were also 17 contested mayoral elections and referenda for six councils.

As required by clause 393AA of the *Local Government (General) Regulation 2005*, on 10 March 2017 the NSWEC published a report on the conduct of those elections. That report provided an overview of the preparation for, and conduct of, the elections, together with the overall ballot results and an analysis of surveys undertaken after the elections.

This supplementary report provides detailed information on the elections conducted for individual councils including results, votes received by each candidate and a breakdown of the electoral services provided by the NSWEC.

Similar reports will be produced for the 2017 Local Government Elections.

Albury City Council Report



Election Summary

Poll declared by Monday, 19 September 2016

Councillor elections, successful candidates

Councillor Name	Party
CAMERON Darren	Country Labor
COHN Amanda	The Greens
DOCKSEY Graham	Independent
GLACHAN Alice	Independent
KING Murray	Independent
MACK Kevin	Independent
STUCHBERY John	Independent
THURLEY David	Independent
VAN DE VEN Henk	Independent

Enrolment

Total Electors	36,004
Residential Roll	36,000
Non-residential Roll	4

Participation and Informality

Formal Votes	25,188
Participation Rate	75.4%
Informal Votes	1,742
Total Votes	26,930
Informality Rate	6.5%

Apparent Failure to Vote Notices

Notices Issued 7,017

Election Costs

Total cost of the Albury City Council 2016 Election

\$244,194.00

Cost per elector

\$6.78

NSWEC Website

There were 3,672 unique visitors to the Albury City Council election web page.

Braille Ballot Papers

No Braille Ballot Papers were requested or printed.

Returning Officer

Karen Mills

Returning Officer's Office

Albury Region Returning Officer's Office Suite 2, 530-540 Swift Street Albury NSW 2640

Councils in Region

Albury City Council, Greater Hume Shire Council

Staffing

Office Assistants	33
Senior Office Assistants	4
Polling Place Managers	14
Deputy Polling Place Managers	4
Declaration Vote Issuing Officers	3
Election Officials	44
Total Staff	102

Polling Places

Pre-poll centres	2
Declared Institutions	13
Election Day Polling Places	15

Pre-poll centre locations

Albury Region Returning Officer's Office Sydney Town Hall

Advertising

Statutory Campaign

The Council requested that the statutory advertisements be placed in the following press: Border Morning Mail

Candidates

Nominations Withdrawn

No councillor nominations were withdrawn.

Names of all candidates

Councillor Candidates Party

CALE Josh Independent **CAMERON** Darren Country Labor **CAMERON** Leanne Country Labor **CLEMENTS Phil** Independent **COHN** Amanda The Greens **DAVYS Ruth** Independent **DOCKSEY Graham** Independent **EASTOE** Bert Independent Independent **EMERY Teresa FRANKS Brad** Independent **FRANKS Hayley** Independent **GLACHAN Alice** Independent **GOFF Ken** Independent **GRAY Vicki** Independent **HARBUTT Helen** The Greens HASSARATI Carolyn Country Labor **HOGAN Jeff** Independent **HUDSON Geoffrey** The Greens **JACKSON Ross** Independent Independent KING Murray **KUNDE Christian** Country Labor

LIGHTFOOT Emily Albury Citizens and Ratepayers Movement LINDNER John Albury Citizens and Ratepayers Movement

MACK Kevin Independent **MAMOUNEY Jennifer** Independent **MANNERING Ordette** Independent MARION Rob Country Labor **MARTIN Chris** Independent MITCHELL Ann Independent MOORE John Independent **PATTINSON Jillian** The Greens SIMPSON Peter Independent **SOBEY Christina** The Greens SPITTAL Helen Independent STUCHBERY John Independent **THURLEY David** Independent VAN DE VEN Henk Independent **VAN DE VEN Sue** Independent **VAN EMMERIK Gerard** Independent

Ballina Shire Council Report



Election Summary

Poll declared by Saturday, 17 September 2016

Mayoral election, successful candidate

Mayor Name Party

WRIGHT David Independent

Councillor elections, successful candidates

Councillor Name Party

Ballina A Ward

McCARTHY StephenIndependentMEEHAN PhilIndependentWILLIS NathanIndependent

Ballina B Ward

CADWALLADER Sharon Independent
JOHNSON Jeff Independent
WILLIAMS Keith Independent

Ballina C Ward

JOHNSTON Eoin Independent PARRY Sharon Independent SMITH Ben Independent

Enrolment

Total Electors	32,417
Residential Roll	32,414
Non-residential Roll	3

Participation and Informality

Formal Votes 23,025
Participation Rate 79.7%
Informal Votes 2,614
Total Votes 25,639
Informality Rate 10.2%

Apparent Failure to Vote Notices

Notices Issued 5,025

Election Costs

Total cost of the Ballina Shire Council 2016 Election

\$227,195.00

Cost per elector

\$7.01

NSWEC Website

There were 5,170 unique visitors to the Ballina Shire Council election web page.

Braille Ballot Papers

Two Braille Ballot Papers were requested and printed.

Returning Officer

Ian Smith

Returning Officer's Office

Ballina Region Returning Officer's Office 1/3-5 Clark Street Ballina NSW 2478

Councils in Region

Ballina Shire Council, Byron Shire Council

Staffing

Office Assistants 42
Senior Office Assistants 6
Polling Place Managers 15
Deputy Polling Place Managers 5
Declaration Vote Issuing Officers 9
Election Officials 50
Total Staff 127

Polling Places

Pre-poll centres 2
Declared Institutions 6
Election Day Polling Places 16

Pre-poll centre locations

Ballina Region Returning Officer's Office Sydney Town Hall

Advertising

Statutory Campaign

The Council requested that the statutory advertisements be placed in the following press: *Ballina Shire Advocate*

Candidates

Nominations Withdrawn

Two councillor nominations were withdrawn.

Names of all candidates

Mayoral Candidates	Party
CADWALLADER Sharon	Indep

CADWALLADER Sharon Independent
JOHNSON Jeff Independent
KARAM Ray Independent
MEEHAN Phil Independent
SMITH Ben Independent
WILLIAMS Keith Independent
WRIGHT David Independent

Councillor Candidates Party

BARRETT Vanessa Independent **BIRCH Ron** Independent **CADWALLADER Sharon** Independent **COOPER Nathan** The Greens **CROLLICK Therese** Independent **FITZELL Elva** Independent **HUSH Ian** Independent **JOHNSON Jeff** Independent JOHNSTON Eoin Independent **KARAM Ray** Independent LAKE Michelle Independent McCARTHY Stephen Independent **MEEHAN Phil** Independent **MENSINGA Gail** The Greens **PARRY Sharon** Independent **POSSELT Steve** The Greens SMITH Ben Independent WILLIAMS Keith Independent WILLIS Nathan Independent **WRIGHT** David Independent

Balranald Shire Council Report



Election Summary

Poll declared by Saturday, 17 September 2016

Councillor elections, successful candidates

Councillor Name	Party
ALLEN Doug	Independent
BYRON Leigh	-
JOLLIFFE Trevor	Independent
MANNIX Jeff	Independent
O'HALLORAN Steve	-
PURTILL Alan	-

ROBERTS Jo Independent UGARTE German Independent

Enrolment

Total Electors	1,448
Residential Roll	1,447
Non-residential Roll	1

Participation and Informality

Formal Votes	1,131
Participation Rate	80.9%
Informal Votes	46
Total Votes	1,177
Informality Rate	3.9%

Apparent Failure to Vote Notices

Notices Issued 232

Election Costs

Total cost of the Balranald Shire Council 2016 Election

\$19,448.00

Cost per elector

\$13.43

NSWEC Website

There were 213 unique visitors to the Balranald Shire Council election web page.

Braille Ballot Papers

No Braille Ballot Papers were requested or printed.

Returning Officer

Peter Birnie

Returning Officer's Office

Balranald Region Returning Officer's Office

CWA Hall

120 Market Street

Balranald NSW 2715

Councils in Region

Balranald Shire Council, Hay Shire Council, Wentworth Shire Council

Staffing

Total Staff	11
Election Officials	2
Declaration Vote Issuing Officers	0
Deputy Polling Place Managers	0
Polling Place Managers	2
Senior Office Assistants	4
Office Assistants	3

Polling Places

Pre-poll centres	2
Declared Institutions	2
Election Day Polling Places	3

Pre-poll centre locations

Balranald Region Returning Officer's Office Sydney Town Hall

Advertising

Statutory Campaign

The Council requested that the statutory advertisements be placed in the following press:

Sentinel

Swan Hill Guardian

The Riverine Grazier

Candidates

Nominations Withdrawn

No councillor nominations were withdrawn.

Names of all candidates

Council	lor Candidates	Party
Council	ior Candidates	Par

ALLEN Doug Independent

BYRON Leigh -

CAMPBELL Elaine Independent
JOLLIFFE Trevor Independent
LONGFORD Woody Independent
MANNIX Jeff Independent

O'HALLORAN Steve O'HALLORAN Sue PURTILL Alan -

ROBERTS Jo Independent UGARTE German Independent

Bega Valley Shire Council Report



Election Summary

Poll declared by Wednesday, 21 September 2016

Councillor elections, successful candidates

Councillor Name	Party
ALLEN Tony	Independent
BAIN Robyn	Independent
DODDS Jo	Independent
FITZPATRICK Russell	Independent
GRIFF Cathy	The Greens
McBAIN Kristy	-
NADIN Mitchell	Independent
SECKOLD Liz	Independent

Enrolment

TAPSCOTT Sharon

Total Electors26,399Residential Roll26,394Non-residential Roll5

Independent

Participation and Informality

Formal Votes	19,542
Participation Rate	80.5%
Informal Votes	1,537
Total Votes	21,079
Informality Rate	7.3%

Apparent Failure to Vote Notices

Notices Issued 3,847

Election Costs

Total cost of the Bega Valley Shire Council 2016 Election

\$211,535.00

Cost per elector

\$8.01

NSWEC Website

There were 1,919 unique visitors to the Bega Valley Shire Council election web page.

Braille Ballot Papers

No Braille Ballot Papers were requested or printed.

Returning Officer

Jacklyn Gibson

Returning Officer's Office

Eurobodalla Region Returning Officer's Office 39 Vulcan Street Moruya NSW 2537

Councils in Region

Bega Valley Shire Council, Eurobodalla Shire Council

Staffing

Office Assistants	0
Senior Office Assistants	0
Polling Place Managers	17
Deputy Polling Place Managers	1
Declaration Vote Issuing Officers	0
Election Officials	34
Total Staff	52

Polling Places

Pre-poll centres	6
Declared Institutions	8
Election Day Polling Places	18

Pre-poll centre locations

Bega Valley Shire Council Office Bermagui Community Centre Eden Library Eurobodalla Region Returning Officer's Office Sydney Town Hall Twyford Hall

Advertising

Statutory Campaign

The Council requested that the statutory advertisements be placed in the following press: Bega District News
Eden Magnet
Merimbula News Weekly

Candidates

Nominations Withdrawn

No councillor nominations were withdrawn.

Names of all candidates

Councillor Candidates	Party
ALLEN Tony	Independent
ARTHUR Bob	Independent
BAIN Robyn	Independent

BRITTEN Mike -

BUCHANAN Fraser Independent Independent **CARMODY Carol DOBSON Daryl** Independent **DODDS** Jo Independent **EDBROOKE Brenda** Independent **FITZER Tas** Country Labor FITZPATRICK Russell Independent **GEARY Judy** Independent

GREENAWAY Anne -

GRIFF Cathy The Greens
LEWIS Graham Independent
MARMONT Wayne Independent
MARSHALL Nathan Independent

McBAIN Kristy -

NADIN Mitchell Independent

PORTER David -

RICHARDSON John Independent SECKOLD Liz Independent SHOOBRIDGE Joshua Independent TAPSCOTT Sharon Independent

TAYLOR Bill -

WHITER Peter Independent

Bellingen Shire Council Report



Election Summary

Poll declared by Monday, 19 September 2016

Mayoral election, successful candidate

Mayor Name Party
KING Dominic The Greens

Councillor elections, successful candidates

Councillor Name	Party
CARTER Garry	-

FENTON Jennie The Greens
HARRISON Desmae Independent
JENKINS Steve Independent
KLIPIN Steve Independent
WRIGHT-TURNER Toni The Greens

Enrolment

Total Electors	9,880
Residential Roll	9,877
Non-residential Roll	3

Participation and Informality

Formal Votes	7,653
Participation Rate	81.9%
Informal Votes	378
Total Votes	8,031
Informality Rate	4.7%

Apparent Failure to Vote Notices

Notices Issued 1,343

Election Costs

Total cost of the Bellingen Shire Council 2016 Election

\$79,959.00

Cost per elector

\$8.09

NSWEC Website

There were 1,199 unique visitors to the Bellingen Shire Council election web page.

Braille Ballot Papers

No Braille Ballot Papers were requested or printed.

Returning Officer

Cliff Mitchell

Returning Officer's Office

Coffs Harbour Region Returning Officer's Office Norm Jordan Pavilion Coffs Harbour Showground, 123 Pacific Highway Coffs Harbour NSW 2450

Councils in Region

Bellingen Shire Council, Coffs Harbour City Council, Nambucca Shire Council

Staffing

Office Assistants	0
Senior Office Assistants	0
Polling Place Managers	7
Deputy Polling Place Managers	1
Declaration Vote Issuing Officers	3
Election Officials	17
Total Staff	28

Polling Places

Pre-poll centres	3
Declared Institutions	5
Election Day Polling Places	8

Pre-poll centre locations

Bellingen Shire Council Offices Coffs Harbour Region Returning Officer's Office Sydney Town Hall

Advertising

Statutory Campaign

The Council requested that the statutory advertisements be placed in the following press: Bellingen Shire Courier-Sun Don Dorrigo Gazette

Candidates

Nominations Withdrawn

No councillor nominations were withdrawn.

Names of all candidates

Mayora	l Candi	dates	Party
--------	---------	-------	-------

FORAN Kaye Independent HARRISON Desmae Independent JENKINS Steve Independent KING Dominic The Greens KLIPIN Steve Independent

WELLS Les -

Councillor Candidates Party

BROTHERTON Jo Independent CAREY Lisa Independent

CARTER Garry -

CHRISTIAN Diana Independent
DAVIES William The Greens
DICKINGS Nikki Independent
DOUST Bruce Independent
FENTON Jennie The Greens
FORAN Kaye Independent

GAULD Coralie -

GEERE Pat Independent

GROGAN Athol -

HARRISON Desmae Independent

HOFFMAN Jennine -

JENKINS Steve Independent
KING Dominic The Greens
KLIPIN Steve Independent
KNEEN Simon Independent
MACPHERSON Rod Independent

MARSDEN Carl -

McKINLAY KING Julian Independent NOBLE Tony Independent

REES Kate -SCOTT David -

SHAW Kenton Independent STOCKLEY Andrew Independent VANZANTEN Tabitha Independent

WELLS Les -

WRIGHT-TURNER Toni The Greens
YOUNG Paul Independent

Berrigan Shire Council Report



Election Summary

Poll declared by Saturday, 17 September 2016

Councillor elections, successful candidates

Councillor Name	Party
BODEY Ross	-
BRUCE John	-
CURTIN Bernard	-
GLANVILLE Denis	-
HANNAN Matt	-
JONES Colin	-
MORRIS Daryll	-
TAYLOR John	-

Enrolment

Total Electors	5,821
Residential Roll	5,820
Non-residential Roll	1

Participation and Informality

Formal Votes	4,397
Participation Rate	80.0%
Informal Votes	230
Total Votes	4,627
Informality Rate	5.0%

Apparent Failure to Vote Notices

Notices Issued 913

Election Costs

Total cost of the Berrigan Shire Council 2016 Election

\$55,270.00

Cost per elector

\$9.49

NSWEC Website

There were 372 unique visitors to the Berrigan Shire Council election web page.

Braille Ballot Papers

No Braille Ballot Papers were requested or printed.

Returning Officer

Erin Hore

Returning Officer's Office

Berrigan Returning Officer's Office Tocumwal Bowling Club 5Independent7 Adams Street Tocumwal NSW 2714

Councils in Region

Berrigan Shire Council

Staffing

Office Assistants	3
Senior Office Assistants	5
Polling Place Managers	4
Deputy Polling Place Managers	0
Declaration Vote Issuing Officers	1
Election Officials	8
Total Staff	21

Polling Places

Pre-poll centres	2
Declared Institutions	6
Election Day Polling Places	5

Pre-poll centre locations

Berrigan Returning Officer's Office

Sydney Town Hall

Advertising

Statutory Campaign

The Council requested that the statutory advertisements be placed in the following press:

Border Mail

Cobram Courier

Southern Riverina News

Candidates

Nominations Withdrawn

No councillor nominations were withdrawn.

Names of all candidates

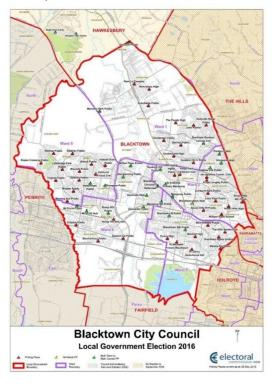
Councillor Candidates Party
BODEY Ross BOYD Patricia BRUCE John -

CARR John Independent

CURTIN Bernard GLANVILLE Denis HANNAN Matt JONES Colin MORRIS Daryll TAYLOR John -

ZELLER Stephen Independent

Blacktown City Council Report



Election Summary

Poll declared by Monday, 19 September 2016

Councillor elections, successful candidates

Councillor Name	Party
Councillor Name	Party

Blacktown Ward 1

DIAZ Jess Liberal QUILKEY Chris Labor SINGH Moninder Labor

Blacktown Ward 2

DIAZ Jaymes Liberal GRIFFITHS Julie Labor KELLY Leo Labor

Blacktown Ward 3

BENJAMIN Susai Labor BRILLO Frederick Liberal COLLINS Kathie Labor

Blacktown Ward 4

BALI Stephen Labor ISRAEL Carol Labor SANTOS Linda Liberal

Blacktown Ward 5

BLEASDALE Tony Labor BUNTING Brad Labor CAMILLERI Peter Liberal

Enrolment

Total Electors	211,267
Residential Roll	211,261
Non-residential Roll	6

Participation and Informality

Formal Votes 154,936
Participation Rate 78.5%
Informal Votes 10,104
Total Votes 165,040
Informality Rate 6.1%

Apparent Failure to Vote Notices

Notices Issued 37,625

Election Costs

Total cost of the Blacktown City Council 2016 Election

\$1,305,657.00

Cost per elector

\$6.18

NSWEC Website

There were 31,584 unique visitors to the Blacktown City Council election web page.

Braille Ballot Papers

No Braille Ballot Papers were requested or printed.

Returning Officer

Jack Somers

Returning Officer's Office

Blacktown Returning Officer's Office L1, Suite 2, 22 Main Street Blacktown NSW 2148

Councils in Region

Blacktown City Council

Staffing

Office Assistants 69
Senior Office Assistants 7
Polling Place Managers 67
Deputy Polling Place Managers 47
Declaration Vote Issuing Officers 95
Election Officials 395
Total Staff 680

Polling Places

Pre-poll centres 5
Declared Institutions 13
Election Day Polling Places 68

Pre-poll centre locations

Blacktown Leisure Centre, Stanhope Shopping Village

Blacktown Returning Officer's Office

Riverstone Pre-poll Sydney Town Hall The Mount Druitt Hub

Advertising

Statutory Campaign

The Council requested that the statutory advertisements be placed in the following press:

Blacktown Sun Rouse Hill Courier St Marys Star

Candidates

Nominations Withdrawn

No councillor nominations were withdrawn.

Names of all candidates

Councillor Candidates Party
BALI Stephen Labor
BATE David The Greens
BELCASTRO Gino Independent

BELL Thomas Australia First Party

BENJAMIN Susai Labor

BENSON Sandy Independent BLEASDALE Tony Labor

BONHAM Rosie Independent
BRILLO Frederick Liberal
BUNTING Brad Labor
CAMILLERI Peter Liberal
CHEMBIRIKA Yelda Independent

CLAPHAM Peter Labor COLLINS Kathie Labor

COOKSLEY Terry Australia First Party

DERA Nilo Liberal **DIAZ Jaymes** Liberal **DIAZ Jess** Liberal Independent **DICKENS Russ** Independent **DONALDSON Jacqueline** Independent **ELLABBAN Ossama** Independent **ENNEW Grant GIBBS Kirsten** The Greens **GRIFFITHS Julie** Labor **GUINTO Claro** Liberal

HAMMOND Ben The Greens

HANDLEY Jonathan -

HAROON Mohammad Labor

HAYWARD Fe Independent HIPPE Kurt Independent

ISRAEL Carol Labor

KANG Ju Christian Democratic Party (Fred Nile Group)

KELLY Leo Labor

KERR Peter Independent **KERRIDGE Amelia** The Greens KRISHNA Bill Liberal Independent **KUMAR Ashish KUMAR Ravinder** Independent **KUMAR Satish** Labor **LEWIS Antony** The Greens LI Jackie Liberal MASUD Ishika Independent **MEDIS Piyasoma** Independent Independent **MOHAMED HASSAN Youssef MONIRUL ISLAM Monir** Independent

MUSHTAQ Zahid Independent
NAGPAL Sumati Independent
NASSO Tony Independent

ORROCK Cassie Australia First Party

PANNU Harmandeep Singh Independent PAPALLO Maggie Independent PLATTER James Independent

QUILKEY Chris Labor

RAMSDEN Cheryl Independent RANDHAWA Kittu Independent The Greens **ROBERTSON Brent ROBERTSON Debbie** The Greens **ROMANA Joy** Independent **RUSSO** Joe Liberal **SANTOS Linda** Liberal **SEKLA Magdy** Liberal SHARP John Independent SIGNO Ricardo Liberal SINGH Moninder Labor

SINGHA Vivek Independent SMITH Walter Liberal

STOCKS Stephen Independent
STOJANOVSKI James Independent
SUTRINA Ferdie Liberal
THOMAS Judy Labor
VAIL Rob The Greens
VARQUEZ Nelchor Liberal
VILLEGAS David Labor

VINCENT Bob Independent WINSLOW Chris The Greens WOODS Helen The Greens

WRIGHT Aaron WRIGHT Larissa ZARIFI Ziya Christian Democratic Party (Fred Nile Group) Christian Democratic Party (Fred Nile Group) Independent

Bland Shire Council Report



Election Summary

Poll declared by Tuesday, 20 September 2016

Councillor elections, successful candidates

Councillor Name	Party
BAKER Bruce	-

CROWE Rodney Independent ENGLISH Penny Independent

KEATLEY Kerry LORD Tony McGLYNN Liz -

MONAGHAN Brian Independent THOMAS Muzz Independent

WYSE Jan -

Enrolment

Total Electors	4,282
Residential Roll	4,282
Non-residential Roll	0

Participation and Informality

Formal Votes	3,356
Participation Rate	81.9%
Informal Votes	86
Total Votes	3,442
Informality Rate	2.5%

Apparent Failure to Vote Notices

Notices Issued 487

Election Costs

Total cost of the Bland Shire Council 2016 Election

\$43,633.00

Cost per elector

\$10.19

NSWEC Website

There were 441 unique visitors to the Bland Shire Council election web page.

Braille Ballot Papers

No Braille Ballot Papers were requested or printed.

Returning Officer

Ross Baker

Returning Officer's Office

Cowra Region Returning Officer's Office 137 Kendal Street Cowra NSW 2794

Councils in Region

Bland Shire Council, Cowra Shire Council, Weddin Shire Council

Staffing

Election Officials Total Staff	9
Declaration Vote Issuing Officers	0
Deputy Polling Place Managers	0
Polling Place Managers	7
Senior Office Assistants	0
Office Assistants	0

Polling Places

Pre-poll Centres	3
Declared Institutions	2
Election Day Polling Places	9

Pre-poll centre locations

Bland Shire Council Administrative Offices Cowra Region Returning Officer's Office Sydney Town Hall

Advertising

Statutory Campaign

The Council requested that the statutory advertisements be placed in the following press: West Wyalong Advocate

Candidates

Nominations Withdrawn

No councillor nominations were withdrawn.

Names of all candidates

Councillor Candidates Party
BAKER Bruce BRAND Greg COOPER Barry -

CROWE Rodney Independent ENGLISH Penny Independent

GRELLMAN Peter HAMPTON Leeanne KEATLEY Kerry LORD Tony McGLYNN Liz -

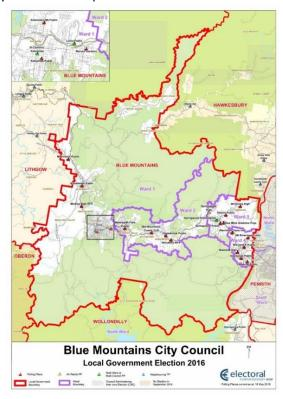
MEHEGAN Daniel Independent MONAGHAN Brian Independent

PENNY Merv -

PIKE Lincoln Independent
PRESSLER Steven Independent
THOMAS Muzz Independent

WYSE Jan -

Blue Mountains City Council Report



Election Summary

Poll declared by Saturday, 17 September 2016

Councillor elections, successful candidates

Councillor Name Party

Blue Mountains Ward 1

BROWN Kerry The Greens
McGREGOR Don Labor
SCHREIBER Kevin Liberal

Blue Mountains Ward 2

HOARE Brent The Greens
HOLLYWOOD Romola Labor
VAN DER KLEY Chris Liberal

Blue Mountains Ward 3

FELL Mick Labor

FOENANDER Shae Independent MYLES Daniel Liberal

Blue Mountains Ward 4

BOWLING Darryl Labor
CHRISTIE Brendan Liberal
GREENHILL Mark Labor

Enrolment

Total Electors	59,051
Residential Roll	59,046
Non-residential Roll	5

Participation and Informality

Formal Votes 46,338
Participation Rate 82.5%
Informal Votes 1,847
Total Votes 48,185
Informality Rate 3.8%

Apparent Failure to Vote Notices

Notices Issued 7,904

Election Costs

Total cost of the Blue Mountains City Council 2016 Election

\$384,046.00

Cost per elector

\$6.50

NSWEC Website

There were 6,256 unique visitors to the Blue Mountains City Council election web page.

Braille Ballot Papers

One braille ballot paper was requested and printed.

Returning Officer

Sonya Simson

Returning Officer's Office

Blue Mountains Returning Officer's Office 225-237 Great Western Highway Katoomba NSW 2780

Councils in Region

Blue Mountains City Council

Staffing

Office Assistants 36
Senior Office Assistants 6
Polling Place Managers 24
Deputy Polling Place Managers 8
Declaration Vote Issuing Officers 15
Election Officials 80
Total Staff 169

Polling Places

Pre-poll centres 4
Declared Institutions 9
Election Day Polling Places 25

Pre-poll centre locations

Blaxland Seniors and Community Centre Blue Mountains Returning Officer's Office Springwood Pre-poll Sydney Town Hall

Advertising

Statutory Campaign

The Council requested that the statutory advertisements be placed in the following press: *Blue Mountains Gazette*

Independent

Candidates

DALEY Peter

Nominations Withdrawn

No councillor nominations were withdrawn.

Names of all candidates

Councillor Candidates Party

BAILEY David The Greens

BEARD Stephen

BEGG Michael Liberal Independent

BENNETT Annette Labor

BLISS Allison Independent **BOWLING Darryl** Labor **BROWN Kerry** The Greens **CAROTHERS Jim** Independent **CHRISTIE Brendan** Liberal **CLIFFORD Helen** Labor **COWPER Kim** Labor **COX Bruce** Liberal

DEL PONTE Rosa Independent
DOUGLAS Harry Liberal
DRISCOLL Alex Independent
ECAN Leff

EGAN Jeff Liberal FELL Mick Labor

FOENANDER Shae Independent
GILROY Gordon Australia First Party

GREENAWAY Sarah-Jane Labor
GREENHILL Mark Labor
HOARE Brent The Greens

HODGSON Matt Australia First Party

HOLLYWOOD Romola Labor
HOSKIN Nichole The Greens
KEELEY Graeme Liberal

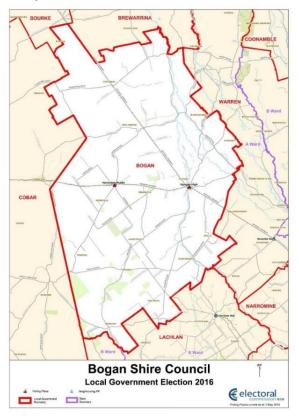
KEMNITZ Bob Liberal **LOCKHART SMITH Chris** The Greens MACRAE Joel The Greens MATHEWS-McCONVILLE Kate The Greens McGREGOR Don Labor McINTOSH Melissa Liberal Independent McMILLAN Ian **MORRIS** Adrian Liberal **MORSLEY** Angela The Greens **MURAWSKI Tim** Labor **MYLES Daniel** Liberal O'LEARY Jan The Greens **ORD Michael** The Greens **PARKER-DAVIES Sam** Independent **ROBINSON Tony** Independent SALZ Ron Independent **SCHREIBER Kevin** Liberal

SHRUBB Sarah Labor

SLATER Mark Australia First Party

STANFORD Carole
The Greens
THOMAS Bill
The Greens
THOMPSON Rob
Independent
VAN DER KLEY Chris
VAN OPDORP Suzie
WOOLLEY Karen
The Greens
Liberal
Liberal
Labor

Bogan Shire Council Report



Election Summary

Poll declared by Saturday, 17 September 2016

Councillor elections, successful candidates

Councillor Name Party
BOAG Victoria DEACON Greg DONALD Ray -

DOUGLAS Jodi Independent
DUTTON Veneta Independent
ELIAS Tony Independent
JACKSON Graham Independent
NEILL Glen Independent
RYAN Kevin Independent

Enrolment

Total Electors2,008Residential Roll2,008Non-residential Roll0

Participation and Informality

Formal Votes	1,546
Participation Rate	80.5%
Informal Votes	33
Total Votes	1,579
Informality Rate	2.1%

Apparent Failure to Vote Notices

Notices Issued 299

Election Costs

Total cost of the Bogan Shire Council 2016 Election

\$25,170.00

Cost per elector

\$12.53

NSWEC Website

There were 492 unique visitors to the Bogan Shire Council election web page.

Braille Ballot Papers

No Braille Ballot Papers were requested or printed.

Returning Officer

Fiona Prentice

Returning Officer's Office

Narromine Region Returning Officer's Office Narromine Shire Council Customer Service and Payments Centre 118-120 Dandaloo Street Narromine NSW 2821

Councils in Region

Bogan Shire Council, Narromine Shire Council, Warren Shire Council

Staffing

Total Staff	5
Election Officials	3
Declaration Vote Issuing Officers	0
Deputy Polling Place Managers	0
Polling Place Managers	2
Senior Office Assistants	0
Office Assistants	U

Polling Places

Pre-poll centres	3
Declared Institutions	1
Election Day Polling Places	3

Pre-poll centre locations

Bogan Shire Council Administration Office, Nyngan Narromine Region Returning Officer's Office Sydney Town Hall

Advertising

Statutory Campaign

The Council requested that the statutory advertisements be placed in the following press: Daily Liberal Nyngan Observer

Candidates

Nominations Withdrawn

No councillor nominations were withdrawn.

Names of all candidates

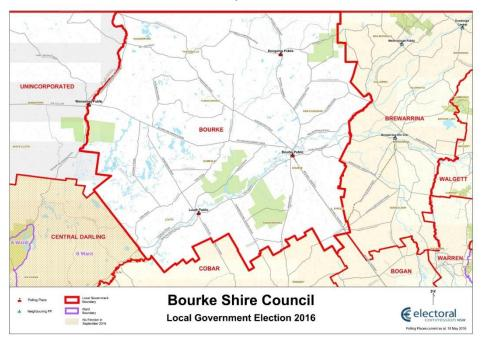
Councillor Candidates	Party
BALLARD Ann	-
BOAG Victoria	-
DEACON Greg	-
DONALD Rav	_

DOUGLAS Jodi Independent
DUTTON Veneta Independent
ELIAS Tony Independent

HAMBLIN Ian -

HAMPSTEAD Jim Independent
HOY Penny Independent
JACKSON Graham Independent
MILLIGAN Richard Independent
NEILL Glen Independent
RYAN Kevin Independent

The Council of the Shire of Bourke Report



Election Summary

Poll declared by Saturday, 17 September 2016

Councillor elections, successful candidates

Councillor Name	Party
BARTLEY Victor	Independent
BARTON Sarah	-
COLE lan	-
DAVIS Sally	-
DORRINGTON Cec	Independent
FORD Lachlan	-
HOLLMAN Barry	Independent
RICE Sam	-
STUTSEL Bob	Independent

Enrolment

THOMPSON John

Total Electors	1,857	
Residential Roll	1,857	
Non-residential Roll	0	

Participation and Informality

Formal Votes	1,138
Participation Rate	66.0%
Informal Votes	42
Total Votes	1,180
Informality Rate	3.6%

Independent

Apparent Failure to Vote Notices

Notices Issued 517

Election Costs

Total cost of the The Council of the Shire of Bourke 2016 Election

\$26,022.00

Cost per elector

\$14.01

NSWEC Website

There were 190 unique visitors to the The Council of the Shire of Bourke election web page.

Braille Ballot Papers

No Braille Ballot Papers were requested or printed.

Returning Officer

Deborah Bourke

Returning Officer's Office

Cobar Region Returning Officer's Office 57-59 Marshall Street Cobar NSW 2835

Councils in Region

The Council of the Shire of Bourke, Brewarrina Shire Council, Cobar Shire Council

Staffing

Office Assistants	0
Senior Office Assistants	0
Polling Place Managers	4
Deputy Polling Place Managers	0
Declaration Vote Issuing Officers	0
Election Officials	5
Total Staff	9

Polling Places

Pre-poll centres	3
Declared Institutions	2
Election Day Polling Places	5

Pre-poll centre locations

Bourke Shire Council Offices Cobar Region Returning Officer's Office Sydney Town Hall

Advertising

Statutory Campaign

The Council requested that the statutory advertisements be placed in the following press: *The Western Herald*

Candidates

Nominations Withdrawn

No councillor nominations were withdrawn.

Names of all candidates

Councillor Candidates Party

BARTLEY Victor Independent

BARTON Sarah -

BENNETT Jack Independent

COLE Ian DAVIS Sally DORRINGTON Cec -

FERGUSON Alistair Independent

FORD Lachlan -

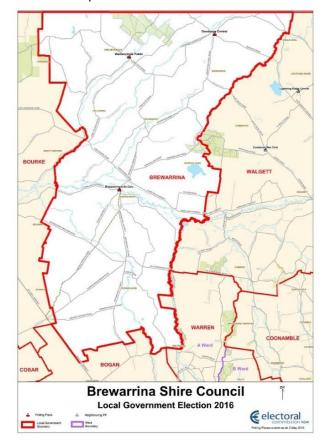
HOLLMAN Barry Independent

JOHNSON Stuart -

RICE Sam -

STUTSEL Bob Independent THOMPSON John Independent

Brewarrina Shire Council Report



Election Summary

Poll declared by Saturday, 17 September 2016

Councillor elections, successful candidates

Councillor Name	Party
BROWN Mark	Independent
CHAPMAN Shane	-
GORDON Isaac	-
LOUGHNAN Bill	-
NEALE Wayne	-
O'CONNOR Ocker	-
PIPPOS Angelo	-
STANTON Thomas	Independent
WHEATLEY David	-

Enrolment

Total Electors	957
Residential Roll	957
Non-residential Roll	0

Participation and Informality

Formal Votes 585
Participation Rate 65.1%
Informal Votes 22
Total Votes 607
Informality Rate 3.6%

Apparent Failure to Vote Notices

Notices Issued 263

Election Costs

Total cost of the Brewarrina Shire Council 2016 Election

\$17,291.00

Cost per elector

\$18.07

NSWEC Website

There were 214 unique visitors to the Brewarrina Shire Council election web page.

Braille Ballot Papers

No Braille Ballot Papers were requested or printed.

Returning Officer

Deborah Bourke

Returning Officer's Office

Cobar Region Returning Officer's Office 57Independent59 Marshall Street Cobar NSW 2835

Councils in Region

The Council of the Shire of Bourke, Brewarrina Shire Council, Cobar Shire Council

Staffing

Office Assistants 0
Senior Office Assistants 0
Polling Place Managers 3
Deputy Polling Place Managers 0
Declaration Vote Issuing Officers 0
Election Officials 3
Total Staff 6

Polling Places

Pre-poll centres 3
Declared Institutions 0
Election Day Polling Places 4

Pre-poll centre locations

Brewarrina Shire Council Cobar Region Returning Officer's Office Sydney Town Hall

Advertising

Statutory Campaign

The Council requested that the statutory advertisements be placed in the following press: The Cobar Weekly
The Western Herald

Candidates

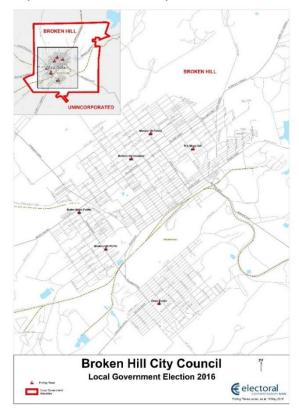
Nominations Withdrawn

No councillor nominations were withdrawn.

Names of all candidates

Councillor Candidates	Party
BROWN Mark	Independent
CHAPMAN Shane	-
FINLAYSON Heather	-
GIBSON Fred	-
GORDON Grace	-
GORDON Isaac	-
HERTSLET Moses	-
KESBY Clare	-
LOUGHNAN BIII	-
NEALE Wayne	-
O'CONNOR Ocker	-
PIPPOS Angelo	-
STANTON Thomas	Independent
WHEATLEY David	_

The Council of the City of Broken Hill Report



Election Summary

Poll declared by Monday, 19 September 2016

Mayoral election, successful candidate

Mayor Name Party

TURLEY Darriea Country Labor

Councillor elections, successful candidates

Councillor Name Party ADAMS Christine Independent **ALGATE Bob** Independent **BROWNE Marion Country Labor** Country Labor **CLARK Maureen** Independent **GALLAGHER Dave KENNEDY Tom** Independent **Country Labor** LICUL Branko **NOLAN Jim** Country Labor **PAGE Ron** Independent

Enrolment

Total Electors13,636Residential Roll13,602Non-residential Roll34

Participation and Informality

Formal Votes 10,567
Participation Rate 84.9%
Informal Votes 777
Total Votes 11,344
Informality Rate 6.8%

Apparent Failure to Vote Notices

Notices Issued 1,554

Election Costs

Total cost of the Council of the City of Broken Hill 2016 Election

\$131,454.00

Cost per elector

\$9.64

NSWEC Website

There were 745 unique visitors to the Council of the City of Broken Hill election web page.

Braille Ballot Papers

No Braille Ballot Papers were requested or printed.

Returning Officer

Patricia Flowers

Returning Officer's Office

Broken Hill Returning Officer's Office 178 Argent Street Broken Hill NSW 2880

Councils in Region

The Council of the City of Broken Hill

Staffing

Office Assistants	11
Senior Office Assistants	4
Polling Place Managers	6
Deputy Polling Place Managers	1
Declaration Vote Issuing Officers	3
Election Officials	21
Total Staff	46

Polling Places Pre-poll centres

Pre-poll centres	2
Declared Institutions	3
Election Day Polling Places	5

Pre-poll centre locations

Broken Hill Returning Officer's Office Sydney Town Hall

Advertising

Statutory Campaign

The Council requested that the statutory advertisements be placed in the following press: Barrier Daily Truth

Candidates

TURLEY Darriea

Nominations Withdrawn

No councillor nominations were withdrawn.

Names of all candidates

Mayo	ral Candidates	Party
------	----------------	-------

GALLAGHER Dave Independent
HAMILTON Irene Independent
KENNEDY Eve-lyn The Greens
KENNEDY Tom Independent
PAGE Ron Independent
TURLEY Darriea Country Labor

Councillor Candidates Party

ADAMS Christine Independent ALGATE Bob Independent ANGELL Larry Country Labor **BARBE Ghislaine** The Greens **BEARMAN Natasha** The Greens **BORELAND Frances** The Greens **BROWNE Marion** Country Labor **BUTLER Amelia** Independent **CHANDLER Alan** Independent **CLARK Maureen** Country Labor **CLIFTON Darryn** Independent Independent GALLAGHER Dave **HANSLOW Brett** The Greens **HARRIS John** Country Labor **KENNEDY Eve-lyn** The Greens **KENNEDY Tom** Independent LICUL Branko Country Labor McCARTHY Matthew Independent **NOLAN Jim** Country Labor Independent **OAKLEY Carrie OLESNICKY Andrew** Independent **PAGE June** Independent **PAGE Ron** Independent **RICHARDS Jim** Independent **ROGERS Callan** Country Labor **TUCKER Alan** Independent

Country Labor

WOODS Anne

Independent

Byron Shire Council Report



Election Summary

Poll declared by Saturday, 17 September 2016

Mayoral election, successful candidate

Mayor Name Party
RICHARDSON Simon The Greens

Councillor elections, successful candidates

Councillor Name Party

CAMERON Basil Our Sustainable Future

COOREY Cate Independent HACKETT Jan Country Labor

HUNTER Alan -

LYON Michael The Greens
MARTIN Jeannette The Greens
NDIAYE Sarah The Greens
SPOONER Paul Country Labor

Enrolment

Total Electors24,856Residential Roll24,843Non-residential Roll13

Participation and Informality

Formal Votes 16,474
Participation Rate 69.6%
Informal Votes 741
Total Votes 17,215
Informality Rate 4.3%

Apparent Failure to Vote Notices

Notices Issued 6,357

Election Costs

Total cost of the Byron Shire Council 2016 Election

\$177,621.00

Cost per elector

\$7.15

NSWEC Website

There were 1,580 unique visitors to the Byron Shire Council election web page.

Braille Ballot Papers

No Braille Ballot Papers were requested or printed.

Returning Officer

Ian Smith

Returning Officer's Office

Ballina Region Returning Officer's Office 1/3-5 Clark Street Ballina NSW 2478

Councils in Region

Ballina Shire Council, Byron Shire Council

Staffing

Total Staff	55
Election Officials	32
Declaration Vote Issuing Officers	11
Deputy Polling Place Managers	2
Polling Place Managers	10
Senior Office Assistants	0
Office Assistants	0

Polling Places

Pre-poll centres	4
Declared Institutions	6
Election Day Polling Places	11

Pre-poll centre locations

Ballina Region Returning Officer's Office Byron Bay Community Centre Mullumbimby Civic Memorial Hall Sydney Town Hall

Advertising

Statutory Campaign

The Council requested that the statutory advertisements be placed in the following press: Byron News

Candidates

Nominations Withdrawn

No councillor nominations were withdrawn.

Names of all candidates

Mayoral Candidates Party

CAMERON Basil Our Sustainable Future

HUNTER Alan -

RICHARDSON Simon The Greens
SPOONER Paul Country Labor
SUGARMAN Jack Independent
WANCHAP Rose Independent

Councillor Candidates Party

BEATTIE Blair Independent

CAMERON Basil Our Sustainable Future

CANTRILL Scott Independent
CONSTABLE Wil Country Labor
COOREY Cate Independent

D'ABBS Judy Our Sustainable Future

DAWSON Joe Country Labor **DOHERTY Peter** Country Labor **FULLER Gail** Independent Independent **GOLLOGLY Cerise** Independent **GRAHAM George GRANT Brian** Independent **HACKETT Jan** Country Labor **HALVORSEN** Walter Independent Independent **HARLAND Kirsty HARTLEY Matthew** Independent

HUNTER Alan -

Independent KAPRAL Leah **LATHAM Brian** Independent LYON Michael The Greens **MALLINSON** Ben Independent **MARTIN** Jeannette The Greens **MUNDAY Liam** Independent **NDIAYE Sarah** The Greens **PATTEN Marc** Independent PETROFF Tina Independent

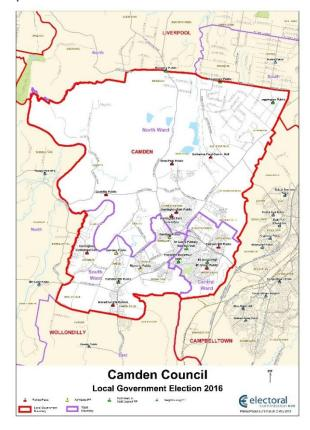
PRICE Malcolm Our Sustainable Future

RICHARDSON Simon The Greens
ROGERS Byron Independent
SPOONER Paul Country Labor

STENNETT Ash Our Sustainable Future

WANCHAP Rose Independent
WEATHERSTONE Caitlin Independent
WHEELER Monika Country Labor
WODISKE Bradley Independent
WRIGHT James Independent

Camden Council Report



Election Summary

Poll declared by Monday, 19 September 2016

Councillor elections, successful candidates

Councillor Name Party

Camden Central Ward

CAGNEY Ashleigh Labor
FEDELI Therese Liberal
MILLS Robert Independent

Camden North Ward

CAGNEY Cindy Labor
MORRISON Michael Liberal
SYMKOWIAK Lara Liberal

Camden South Ward

CAMPBELL Eva Independent

FARROW Paul Labor SIDGREAVES Peter Liberal

Enrolment

Total Electors51,990Residential Roll51,982Non-residential Roll8

Participation and Informality

Formal Votes 41,107
Participation Rate 84.0%
Informal Votes 2,832
Total Votes 43,939
Informality Rate 6.4%

Apparent Failure to Vote Notices

Notices Issued 6,740

Election Costs

Total cost of the Camden Council 2016 Election

\$329,150.00

Cost per elector

\$6.33

NSWEC Website

There were 7253 unique visitors to the Camden Council election web page.

Braille Ballot Papers

No Braille Ballot Papers were requested or printed.

Returning Officer

Patricia Lorenz

Returning Officer's Office

Camden Returning Officer's Office The Undercroft, Camden Civic Centre 40 Oxley Street Camden NSW 2570

Councils in Region

Camden Council

Staffing

Total Staff	171
Election Officials	85
Declaration Vote Issuing Officers	28
Deputy Polling Place Managers	11
Polling Place Managers	19
Senior Office Assistants	5
Office Assistants	23

Polling Places

Pre-poll centres 3
Declared Institutions 1
Election Day Polling Places 20

Pre-poll centre locations

Birriwa Reserve Clubroom Camden Returning Officer's Office Sydney Town Hall

Advertising

Statutory Campaign

The Council requested that the statutory advertisements be placed in the following press: *Macarthur Chronicle*

Candidates

Nominations Withdrawn

No councillor nominations were withdrawn.

Names of all candidates

Councillor Candidates Party
CAGNEY Ashleigh Labor
CAGNEY Cindy Labor

CAMPBELL Eva Independent

CHAMPION Aoife Labor

CLEATON Sarah Independent
COOK Rebecca Independent
COPELAND Greg Independent
DEWBERY Debby Liberal
DOONER Mark Independent
FARROW Paul Labor

FARROW Paul Labor
FEDELI Therese Liberal
FUNNELL David Independent

GERSBACH Tom Labor

HART Keith Independent HARVEY David Independent LAW Tony Liberal

LEWOCKI Henry Independent LOGOITUMUA Brooke Liberal

LOPA George Independent
MCLEAN Linda Independent
MCLEAN Peter Independent
METCALFE Scott Independent
MILLS Robert Independent
MORRISON Michael Liberal

O'BRIEN-DORITY Mary Independent
QUINNELL Sally Labor
RYAN John Liberal

SAJN Danica Independent
SIDGREAVES Peter Liberal
STAIT-GARDNER Harry Labor

STEEL Richard Independent
STORKEY Craig Labor
SYMKOWIAK Lara Liberal

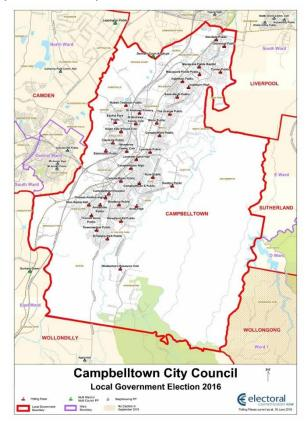
TURNER Maryann Independent

UNDERWOOD Wendy Labor

VELLA John Independent WINTON Ken Liberal

WRIGHT Don Independent

Campbelltown City Council Report



Election Summary

Poll declared by Monday, 19 September 2016

Councillor elections, successful candidates

Councillor Name Party

BORG Fred Totally Locally Committed Party

BRTICEVIC George
CHIVERS Margaret
CHOWDHURY Masood
GEORGE Ralph
GREISS George
Liberal
HUNT Karen
Labor

LAKE Paul Community First Team

LOUND Darcy
MANOTO Rey
Labor
MORONEY Ben
The Greens

MORRISON Warren Totally Locally Committed Party

OATES Meg Labor ROWELL Ted Liberal

THOMPSON Bob Bob Thompson's Independent Team

Enrolment

Total Electors	105,648
Residential Roll	105,639
Non-residential Roll	9

Participation and Informality

Formal Votes 79,121
Participation Rate 80.5%
Informal Votes 5,530
Total Votes 84,651
Informality Rate 6.5%

Apparent Failure to Vote Notices

Notices Issued 17,038

Election Costs

Total cost of the Campbelltown City Council 2016 Election

\$604,738.00

Cost per elector

\$5.72

NSWEC Website

There were 10,466 unique visitors to the Campbelltown City Council election web page.

Braille Ballot Papers

Three Braille Ballot Papers were requested and printed

Returning Officer

Andrew Bzadough

Returning Officer's Office

Campbelltown Returning Officer's Office Campbelltown Civic Hall 91 Queen Street Campbelltown NSW 2560

Councils in Region

Campbelltown City Council

Staffing

Office Assistants 34
Senior Office Assistants 5
Polling Place Managers 40
Deputy Polling Place Managers 17
Declaration Vote Issuing Officers 35
Election Officials 167
Total Staff 298

Polling Places

Pre-poll centres 3
Declared Institutions 5
Election Day Polling Places 41

Pre-poll centre locations

Campbelltown Returning Officer's Office Greg Percival Library and Community Centre Sydney Town Hall

Advertising

Statutory Campaign

The Council requested that the statutory advertisements be placed in the following press: Campbelltown Macarthur Advertiser

Macarthur Chronicle

Candidates

Nominations Withdrawn

No councillor nominations were withdrawn.

Names of all candidates

Councillor Candidates Party

ABNES Stanley Totally Locally Committed Party

AMARO Ivan The Greens

BAKER Benjamin

Beck Ryan

Bob Thompson's Independent Team

Bob Thompson's Independent Team

BLYTON Paul Independent

BORG Fred Totally Locally Committed Party
BORG Mathew Totally Locally Committed Party
BORG Nicholas Totally Locally Committed Party

BRENNEN Gary Liberal

BROADBRIDGE Colin Christian Democratic Party (Fred Nile Group)

BRTICEVIC George
CHEW John
CHIVERS Margaret
CHOWDHURY Masood
CHRISTIAN Andre
Labor
Independent

COTTER Brandon Community First Team
COTTER Joshua Community First Team

DILLON Kevin Totally Locally Committed Party
DOBSON Sue Community Service "Environment"
DRAPER Daniel Bob Thompson's Independent Team
DUNCAN Sharon Community Service "Environment"

FANOUS Anthony Christian Democratic Party (Fred Nile Group)

FATHALLAH Michel Liberal Democratic Party

FOSTER Julie Totally Locally Committed Party

GEORGE Marian Liberal
GEORGE Ralph Liberal
GILHOLME Ben Labor
GREISS George Liberal

GREISS Michelle

HABIB Fadi

HAMPTON Kris

HANNA Hany

HANNAN Aimee

Liberal

Independent

HATCH Tammy Totally Locally Committed Party

HILTON Miranda The Greens

HOPOATE Alipate Bob Thompson's Independent Team

HOWS Andrew Liberal Democratic Party

HUNT Karen Labor

HYLAND Nathaniel Liberal Democratic Party

IBRAHIM Maria Christian Democratic Party (Fred Nile Group)

JANSEN Robert Independent JONES Susanne Independent

KADIR Robert Totally Locally Committed Party

KELLY Ian Community First Team

KEREWARO Tiahnee Community Service "Environment"

KOTARSKI Piotr Independent

LAKE Paul Community First Team
LLOYD Katrina Liberal Democratic Party

LONZA Richard Community Service "Environment"

LOUND Darcy Labor

MADEDDU Rene Independent MAKOWSKI Nea Independent

MALNERSIC Jessica Labor

MANNS Terry Community First Team

MANOTO Rey Labor McCAULEY Greg Labor

McDONALD SandraCommunity First TeamMEAD ClintonLiberal Democratic PartyMEAD DianLiberal Democratic PartyMEAD ShaneLiberal Democratic Party

MEGALY Christopher Christian Democratic Party (Fred Nile Group)

MILLER Nonie Bob Thompson's Independent Team

MORONEY Ben The Greens MORONEY Jordanna The Greens

MORRISON Warren Totally Locally Committed Party
MUNDINE Charleene Totally Locally Committed Party

MUNRO Riley Liberal Independent

OATES Meg Labor

PARNHAM Anne Community First Team

PAYTEN Gem Independent

PETERS Jay Community First Team

PIKULA Sinitalela Community Service "Environment"
POTTS Gary Totally Locally Committed Party

RAMSAY Emma Christian Democratic Party (Fred Nile Group)
RAMSAY John Christian Democratic Party (Fred Nile Group)
RIAD Youssef Christian Democratic Party (Fred Nile Group)

RIVERA Jayden The Greens

RIXON Brett Community Service "Environment"

ROUEN Nick Liberal Democratic Party

ROWELL Ted Liberal

SATARA Chris Bob Thompson's Independent Team

SAWIRIS Maria Christian Democratic Party (Fred Nile Group)

SHAFER Margaret Bob Thompson's Independent Team SIMMONS Carla Community Service "Environment"

SIMPSON Gerald Community First Team

SMITHERS Wayne Community Service "Environment"

STEPHENS Paul Independent

STEWART Stephen Community First Team

THOMPSON Bob Bob Thompson's Independent Team HOMPSON Jason Bob Thompson's Independent Team

TRIEBELS Tao The Greens

TUFFIN Nicole Community Service "Environment"

VILLALON Manuel Independent WALDRON HAHN Victoria The Greens

Carrathool Shire Council Report



Election Summary

Poll declared by Saturday, 10 September 2016 (Uncontested)

Councillor elections, successful candidates

Councillor Name	Party
-----------------	-------

Carrathool Ward A

FENSOM David Independent JARDINE Darryl Independent

LAIRD Peter -

LEWIS Brett Independent

PETERS Geoff -

Carrathool Ward B

ARMSTRONG Mick CAMPBELL Russell FURNER Bev GROAT Scott KITE Bill -

Enrolment

Total Electors1,913Residential Roll1,911Non-residential Roll2

Election Costs

Total cost of the Carrathool Shire Council 2016 Election

\$4,243.00

Cost per elector

\$2.22

NSWEC Website

There were 134 unique visitors to the Carrathool Shire Council election web page.

Braille Ballot Papers

No Braille Ballot Papers were requested or printed.

Returning Officer

Jan Mitchell

Returning Officer's Office

Griffith Region Returning Officer's Office 12b Kooyoo Street Griffith NSW 2680

Councils in Region

Carrathool Shire Council, Griffith City Council, Leeton Shire Council, Narrandera Shire Council

Advertising

Statutory Campaign

The Council requested that the statutory advertisements be placed in the following press: *The Area News*

Candidates

Nominations Withdrawn

No councillor nominations were withdrawn.

Names of all candidates

Councillor Candidates Party
ARMSTRONG Mick CAMPBELL Russell -

FENSOM David Independent

FURNER Bev - GROAT Scott -

JARDINE Darryl Independent

KITE Bill -

LAIRD Peter -

LEWIS Brett Independent

PETERS Geoff -

Cessnock City Council Report



Election Summary

Poll declared by Monday, 19 September 2016

Mayoral election, successful candidate

Mayor Name Party

PYNSENT Bob Country Labor

Councillor elections, successful candidates

Councillor Name Party

Cessnock Ward A

DUNN Paul Liberal LYONS Mark Country Labor

Independent

Cessnock Ward B

STAPLEFORD Allan

FITZGIBBON Di Country Labor
OLSEN Ian Independent
SUVAAL Jay Country Labor

Cessnock Ward C

DAGG Melanie Country Labor

FAGG John Liberal

SANDER Anne Country Labor

Cessnock Ward D

BURKE Anthony Country Labor

DOHERTY Rod Liberal

GRAY Darrin Country Labor

Enrolment

Total Electors	40,000
Residential Roll	40,000
Non-residential Roll	0

Participation and Informality

Formal Votes 30,089
Participation Rate 80.4%
Informal Votes 2,000
Total Votes 32,089
Informality Rate 6.2%

Apparent Failure to Vote Notices

Notices Issued 6,244

Election Costs

Total cost of the Cessnock City Council 2016 Election

\$288,475.00

Cost per elector

\$7.21

NSWEC Website

There were 4,001 unique visitors to the Cessnock City Council election web page.

Braille Ballot Papers

No Braille Ballot Papers were requested or printed.

Returning Officer

Vija Graham

Returning Officer's Office

Singleton Region Returning Officer's Office Shop 23, 159 John Street Singleton NSW 2330

Councils in Region

Cessnock City Council, Singleton Council

Staffing

Office Assistants	0
Senior Office Assistants	0
Polling Place Managers	22
Deputy Polling Place Managers	2
Declaration Vote Issuing Officers	7
Election Officials	62
Total Staff	93

Polling Places

Pre-poll centres 5

Declared Institutions 7
Election Day Polling Places 23

Pre-poll centre locations

Branxton Community Hall

Cessnock Pre-poll

Kurri Kurri Community Centre

Singleton Region Returning Officer's Office

Sydney Town Hall

Advertising

Statutory Campaign

The Council requested that the statutory advertisements be placed in the following press:

The Advertiser

The Newcastle Herald

Candidates

Nominations Withdrawn

No councillor nominations were withdrawn.

Names of all candidates

Mayoral Candidates

DOHERTY Rod

Liberal

HARVEY John

OLSEN Ian

PYNSENT Bob

RYAN James

Party

Liberal

Independent

Country Labor

The Greens

Councillor Candidates Party

ASTILL Greg The Greens **ASTILL Rhonda** The Greens **ASTILL-KING Tracey** The Greens **ATWELL David** The Greens **BINGHAM Les** Independent **BRISTOW Helen** Independent **BURKE Anthony** Country Labor **BURSTON Graham** Independent **DAGG Melanie** Country Labor

DOHERTY Carol Liberal DOHERTY Rod Liberal

DONALDSON Graham Country Labor

DUNN Paul Liberal
DUNNICLIFF Clive Independent
FAGG John Liberal

FITZGIBBON Di Country Labor

GANE Michael Liberal

GRAY Darrin Country Labor
HAWKINS James Country Labor
HEDGER Stephen Independent
HILTON Elizabeth The Greens
HOPE Veronica Independent

HORNE Alex Country Labor
HUNTER Candice Independent
JACKSON Karen Liberal
KING Maureen Liberal
LAFRANCE Jacqueline Liberal
LANG Bill Independent

LANG Bill Independent
LING Jono Independent
LLOYD Marcelle The Greens
LYONS Mark Country Labor
McCUDDEN Allan Country Labor

McKENDRY John Liberal **MONFORTE Paul** Liberal **MULLER Jane** Independent **MURRAY Janet** The Greens O'HARA Mark Independent **OLSEN Ian** Independent **PYNSENT Bob Country Labor ROTHWELL Denis** The Greens **SANDER Anne Country Labor**

SLADE Harry Liberal
STAPLEFORD Allan Independent
STAPLEFORD Julie Independent
STRENGERS Robyn Liberal

SUVAAL Jay Country Labor
TALLEY Cathy The Greens
WILLIAMS Lindy The Greens
WOON Adam Independent

Clarence Valley Council Report



Election Summary

Poll declared by Saturday, 17 September 2016

Councillor elections, successful candidates

Party
Independent
The Greens
Independent
-

Enrolment

Total Electors	39,070
Residential Roll	39,069
Non-residential Roll	1

Participation and Informality

Formal Votes 29,706
Participation Rate 81.6%
Informal Votes 1,965
Total Votes 31,671
Informality Rate 6.2%

Apparent Failure to Vote Notices

Notices Issued 5,455

Election Costs

Total cost of the Clarence Valley Council 2016 Election

\$272,096.00

Cost per elector

\$6.96

NSWEC Website

There were 2,840 unique visitors to the Clarence Valley Council election web page.

Braille Ballot Papers

No Braille Ballot Papers were requested or printed.

Returning Officer

Leisa Stout

Returning Officer's Office

Clarence Valley Returning Officer's Office Clarence Valley Council Chambers Meeting Room 2 Prince Street Grafton NSW 2460

Councils in Region

Clarence Valley Council

Staffing

Office Assistants	24
Senior Office Assistants	5
Polling Place Managers	29
Deputy Polling Place Managers	1
Declaration Vote Issuing Officers	1
Election Officials	51
Total Staff	111

Polling Places

Pre-poll centres	3
Declared Institutions	11
Election Day Polling Places	30

Pre-poll centre locations

Clarence Valley Returning Officer's Office

Maclean Civic Hall Sydney Town Hall

Advertising

Statutory Campaign

The Council requested that the statutory advertisements be placed in the following press: Daily Examiner

Candidates

Nominations Withdrawn

No councillor nominations were withdrawn.

Names of all candidates

Councillor Candidates Party

BAKER Andrew Independent

BATES Keith -

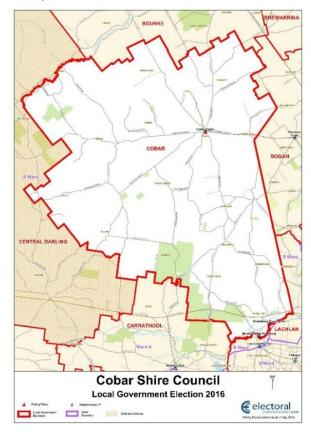
CLANCY Greg The Greens

DE ROOS Joy

ELLEM Peter Independent Independent **ELLEM Trevor** Independent **HAGGER John HUGHES Sue** Independent **KINGSLEY Jason** Independent LYSAUGHT Arthur Independent Independent McKENNA Margaret **NOVAK Debrah** Independent RIGGALL John Independent **ROGERS Peta** Independent SAUNDERS Ian Independent **SIMMONS Jim** Independent **TIBBETT Brett** Independent Independent **TOMS Karen TUNKS Ursula** Independent Independent **WELLS Marty**

WILLIAMSON Richie -

Cobar Shire Council Report



Election Summary

Poll declared by Friday, 16 September 2016

Councillor elections, successful candidates

Councillor Name Party
ABBOTT Peter BRADY Lilliane -

KINGS Tracey Independent LEA-BARRETT Janine Independent

LEHMANN Christopher -

MARSDEN Jarrod Independent MARTIN Gregory Independent

MAXWELL Peter -

PAYNE Julie Independent SINCLAIR Bob Independent

TOOMEY Harley -

YENCH Peter Independent

Enrolment

Total Electors3,145Residential Roll3,144Non-residential Roll1

Participation and Informality

Formal Votes 2,256
Participation Rate 76.1%
Informal Votes 103
Total Votes 2,359
Informality Rate 4.4%

Apparent Failure to Vote Notices

Notices Issued 600

Election Costs

Total cost of the Cobar Shire Council 2016 Election

\$29,707.00

Cost per elector

\$9.45

NSWEC Website

There were 218 unique visitors to the Cobar Shire Council election web page.

Braille Ballot Papers

No Braille Ballot Papers were requested or printed.

Returning Officer

Deborah Bourke

Returning Officer's Office

Cobar Region Returning Officer's Office 57-59 Marshall Street Cobar NSW 2835

Councils in Region

The Council of the Shire of Bourke, Brewarrina Shire Council, Cobar Shire Council

Staffing

Office Assistants 9
Senior Office Assistants 6
Polling Place Managers 3
Deputy Polling Place Managers 0
Declaration Vote Issuing Officers 0
Election Officials 4
Total Staff 22

Polling Places

Pre-poll centres 2
Declared Institutions 2
Election Day Polling Places 4

Pre-poll centre locations

Cobar Region Returning Officer's Office Sydney Town Hall

Advertising

Statutory Campaign

The Council requested that the statutory advertisements be placed in the following press: The Cobar Weekly

Candidates

Nominations Withdrawn

No councillor nominations were withdrawn.

Names of all candidates

Councillor Candidates Party
ABBOTT Peter BRADY Lilliane -

FLORANCE Peter Independent
KINGS Kerry Independent
KINGS Tracey Independent
LEA-BARRETT Janine Independent

LEHMANN Christopher -

MARSDEN Jarrod Independent MARTIN Gregory Independent

MAXWELL Peter -

PAYNE Julie Independent
SEAMAN Brooke Independent
SINCLAIR Bob Independent

TOOMEY Harley -

YENCH Peter Independent

Coffs Harbour City Council Report



Election Summary

Poll declared by Saturday, 17 September 2016

Mayoral election, successful candidate

Mayor Name Party KNIGHT Denise -

Councillor elections, successful candidates

Councillor Name Party
ADENDORFF Michael AMOS Paul -

ARKAN John Independent CECATO George Independent RHOADES Keith Independent

STROM Jan -

SWAN Tegan -

TOWNLEY Sally The Greens

Enrolment

Total Electors54,174Residential Roll54,172Non-residential Roll2

Participation and Informality

Formal Votes 39,809
Participation Rate 81.1%
Informal Votes 3,853
Total Votes 43,662
Informality Rate 8.8%

Apparent Failure to Vote Notices

Notices Issued 7,932

Election Costs

Total cost of the Coffs Harbour City Council 2016 Election

\$421,203.00

Cost per elector

\$7.77

NSWEC Website

There were 6,140 unique visitors to the Coffs Harbour City Council election web page.

Braille Ballot Papers

No Braille Ballot Papers were requested or printed.

Returning Officer

Cliff Mitchell

Returning Officer's Office

Coffs Harbour Region Returning Officer's Office Norm Jordan Pavilion Coffs Harbour Showground, 123 Pacific Highway Coffs Harbour NSW 2450

Councils in Region

Bellingen Shire Council, Coffs Harbour City Council, Nambucca Shire Council

Staffing

Total Staff	225
Election Officials	87
Declaration Vote Issuing Officers	16
Deputy Polling Place Managers	9
Polling Place Managers	23
Senior Office Assistants	7
Office Assistants	83

Polling Places

Pre-poll centres 2
Declared Institutions 12
Election Day Polling Places 24

Pre-poll centre locations

Coffs Harbour Region Returning Officer's Office Sydney Town Hall

Advertising

Statutory Campaign

The Council requested that the statutory advertisements be placed in the following press: Coffs Coast Advocate

Candidates

Nominations Withdrawn

No councillor nominations were withdrawn.

Names of all candidates

Mayoral Candidates Party
ARKAN John HARRISON Carol KNIGHT Denise MARCHANT David -

RHOADES Keith Independent

SQUIRE Mike STROM Jan SULTANA Mark -

TOWNLEY Sally The Greens

Councillor Candidates Party

ADAMS Tracy ADENDORFF Michael AINSWORTH Peter -

AMOS Paul Independent

ARKAN John -BROWN Pat -

BURNET Kerrie Country Labor

CARROLL James -

CASSELL Jonathan The Greens
CECATO George Independent
CHRISTIE Craig The Greens

CLARKE Susan - DECKER Jamie -

DEHMELT Erhard Independent ELLERMAN Jo Independent

FERGUSON Julie -

GRAHAM Mark The Greens

HARRISON Carol - KNIGHT Denise -

MADAFFARI Kristy Independent

MARCHANT David MAVIN Annette McHARG Alec McLEOD Matthew -

McNEIL Kelly MONNERON Christina NASH Jill OLOMAN Jenny PORTELLI Jeffrey -

QUINN David Country Labor RHOADES Keith Independent

ROBINSON Eliezer ROBINSON Troy ROSS Julie RUSHWORTH David -

SMITH Ray Independent SNOW Jon Independent

SOMOSI Sparky SQUIRE Mike STROM Jan SULTANA Mark SWAN Tegan -

TOWNLEY Sally The Greens
WELLS Martin Independent
WOOD Damian Country Labor

Coolamon Shire Council Report



Election Summary

Poll declared by Saturday, 10 September 2016 (Uncontested)

Councillor elections, successful candidates

Councillor Name	Party
CROCKER Jeremy	-
HUTCHEON Bruce	-
JONES Steve	-
LOGAN Kerrilee	-
MASLIN Kathy	-
McCANN David	_

McKINNON Colin Independent

SEYMOUR John -

WHITE Alan Independent

Enrolment

Total Electors	3,195
Residential Roll	3,191
Non-residential Roll	4

Apparent Failure to Vote Notices

Notices Issued 0

Election Costs

Total cost of the Coolamon Shire Council 2016 Election

\$8,904.00

Cost per elector

\$2.79

NSWEC Website

There were 200 unique visitors to the Coolamon Shire Council election web page.

Braille Ballot Papers

No Braille Ballot Papers were requested or printed.

Returning Officer

Lee-Ann Armstrong

Returning Officer's Office

Temora Region Returning Officer's Office 232 Independent 234 Hoskins Street Temora NSW 2666

Councils in Region

Coolamon Shire Council, Junee Shire Council, Temora Shire Council

Advertising

Statutory Campaign

The Council requested that the statutory advertisements be placed in the following press: The Temora Independent

Candidates

Nominations Withdrawn

No councillor nominations were withdrawn.

Names of all candidates

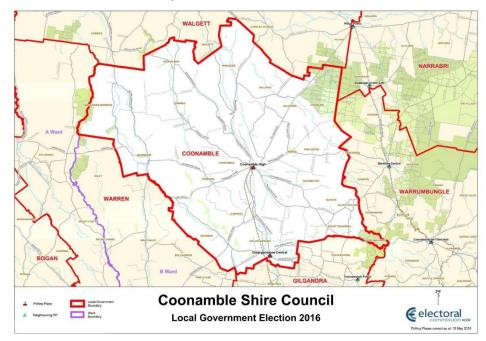
Councillor Candidates	Party
CROCKER Jeremy	-
HUTCHEON Bruce	-
JONES Steve	-
LOGAN Kerrilee	-
MASLIN Kathy	-
McCANN David	-

McKINNON Colin Independent

SEYMOUR John -

WHITE Alan Independent

Coonamble Shire Council Report



Election Summary

Poll declared by Monday, 19 September 2016

Councillor elections, successful candidates

Councillor Name	Partv

CHURCHILL Karen Independent

CULLEN Tom -FISHER BIII -KARANOUH AI -

WALKER John Independent

WEBB Michael

WHEELHOUSE Paul Independent

Enrolment

Total Electors	2,845
Residential Roll	2,845
Non-residential Roll	0

Participation and Informality

Formal Votes	2,073
Participation Rate	75.5%
Informal Votes	42
Total Votes	2,115
Informality Rate	2.0%

Apparent Failure to Vote Notices

Notices Issued 533

Election Costs

Total cost of the Coonamble Shire Council 2016 Election

\$27,487.00

Cost per elector

\$9.66

NSWEC Website

There were 286 unique visitors to the Coonamble Shire Council election web page.

Braille Ballot Papers

No Braille Ballot Papers were requested or printed.

Returning Officer

Helen Murray

Returning Officer's Office

Gilgandra Region Returning Officer's Office 72 Miller Street Gilgandra NSW 2827

Councils in Region

Coonamble Shire Council, Gilgandra Shire Council, Warrumbungle Shire Council

Staffing

Office Assistants	0
Senior Office Assistants	0
Polling Place Managers	2
Deputy Polling Place Managers	0
Declaration Vote Issuing Officers	0
Election Officials	3
Total Staff	5

Polling Places

Pre-poll centres 3
Declared Institutions 3
Election Day Polling Places 3

Pre-poll centre locations

Coonamble Shire Council Administration Building Gilgandra Region Returning Officer's Office Sydney Town Hall

Advertising

Statutory Campaign

The Council requested that the statutory advertisements be placed in the following press: Coonamble Times

Dubbo Daily Liberal

Candidates

Nominations Withdrawn

No councillor nominations were withdrawn.

Names of all candidates

Councillor Candidates Party

CHURCHILL Karen Independent

CULLEN Tom -FISHER Bill -

HARRIS BJ Independent JUDD Megan Independent

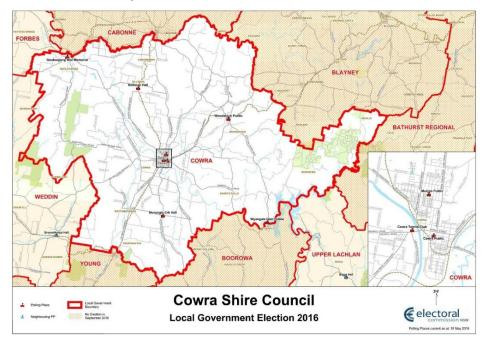
KARANOUH AI - ROBINSON Henry - SCHIEB Don -

STRATTON Tim Independent WALKER John Independent

WEBB Michael

WHEELHOUSE Paul Independent

Cowra Shire Council Report



Election Summary

Poll declared by Saturday, 17 September 2016

Councillor elections, successful candidates

Councillor Name	Party
FAGAN Ruth	-
MILLER Bruce	-

NOBES Michael Independent SMITH Judi Independent WALSH Ray Independent

WEST Bill -

WHITTY Ian Independent WRIGHT Kevin Independent WRIGHT Peter Independent

Enrolment

Total Electors	9,760
Residential Roll	9,760
Non-residential Roll	0

Participation and Informality

Formal Votes	7,255
Participation Rate	77.5%
Informal Votes	308
Total Votes	7,563
Informality Rate	4.1%

Apparent Failure to Vote Notices

Notices Issued 1,714

Election Costs

Total cost of the Cowra Shire Council 2016 Election

\$87,432.00

Cost per elector

\$8.96

NSWEC Website

There were 1,142 unique visitors to the Cowra Shire Council election web page.

Braille Ballot Papers

No Braille Ballot Papers were requested or printed.

Returning Officer

Ross Baker

Returning Officer's Office

Cowra Region Returning Officer's Office 137 Kendal Street Cowra NSW 2794

Councils in Region

Bland Shire Council, Cowra Shire Council, Weddin Shire Council

Staffing

Polling Place Managers	8
Deputy Polling Place Managers	0
Declaration Vote Issuing Officers	2
Election Officials	12
Total Staff	44

Polling Places

Pre-poll centres	2
Declared Institutions	3
Election Day Polling Places	9

Pre-poll centre locations

Cowra Region Returning Officer's Office Sydney Town Hall

Advertising

Statutory Campaign

The Council requested that the statutory advertisements be placed in the following press: *Cowra Guardian*

Candidates

Nominations Withdrawn

No councillor nominations were withdrawn.

Names of all candidates

Councillor Candidates Party

BRIDGES Robert Independent

FAGAN Ruth -

GIALLOURAKIS Theo Independent MALLON Jack Independent

MILLER Bruce -

NOBES Michael Independent SMITH Judi Independent WALSH Ray Independent

WEST Bill -

WHITTY Ian Independent WRIGHT Kevin Independent WRIGHT Peter Independent

Eurobodalla Shire Council Report



Election Summary

Poll declared by Tuesday, 20 September 2016

Mayoral election, successful candidate

Mayor Name Party INNES Liz -

Councillor elections, successful candidates

Councillor Name Party

BROWN Lindsay Independent

CONSTABLE Phil - MAYNE Anthony -

McGINLAY Patrick The Greens

NATHAN Maureen

POLLOCK Rob Independent

TAIT Jack -

THOMSON James Independent

Enrolment

Total Electors30,214Residential Roll29,966Non-residential Roll248

Participation and Informality

Formal Votes	22,076
Participation Rate	80.1%
Informal Votes	1,907
Total Votes	23,983
Informality Rate	8%

Apparent Failure to Vote Notices

Notices Issued 4,462

Election Costs

Total cost of the Eurobodalla Shire Council 2016 Election

\$244,849.00

Cost per elector

\$8.10

NSWEC Website

There were 3,234 unique visitors to the Eurobodalla Shire Council election web page.

Braille Ballot Papers

No Braille Ballot Papers were requested or printed.

Returning Officer

Jacklyn Gibson

Returning Officer's Office

Eurobodalla Region Returning Officer's Office 39 Vulcan Street Moruya NSW 2537

Councils in Region

Bega Valley Shire Council, Eurobodalla Shire Council

Staffing

Office Assistants	67
Senior Office Assistants	6
Polling Place Managers	17
Deputy Polling Place Managers	1
Declaration Vote Issuing Officers	7
Election Officials	40
Total Staff	138

Polling Places

Pre-poll centres	4
Declared Institutions	11
Election Day Polling Places	18

Pre-poll centre locations

Batemans Bay Local Aboriginal Land Council Office Eurobodalla Region Returning Officer's Office Narooma CWA Hall Sydney Town Hall

Advertising

Statutory Campaign

The Council requested that the statutory advertisements be placed in the following press: Bay Post/Moruya Examiner Narooma News

Candidates

Nominations Withdrawn

No councillor nominations were withdrawn.

Names of all candidates

Mayoral Candidates	Party
BROWN Lindsay	Independent
CONSTABLE Phil	-
HARRISON Tubby	-

HARRISON Tubby HELLIER Trish INNES Liz -

LAW Robbie Independent

LESLIGHT Milton - MAYNE Anthony -

McGINLAY Patrick The Greens POLLOCK Rob Independent

Councillor Candidates Party
ANDERSON Coral BAILEY Gary BEECHAM Kristy BRIGHT Jim -

BROWN Lindsay Independent
BYSOUTH Kaye Independent
CLAPSON Alison Independent

CONSTABLE Phil CORMICK Anne CORMICK Peter -

CORNALL John Independent
DOUGLAS Will The Greens
EDWARDS Michele Independent

EVANS Vicki -

FRANZI John Independent

GRAY Stewart -

GREEN John Independent

HARRISON Tubby -

HAWKINS Laura The Greens

HELLIER Trish HENSHAW Bryan HICKMAN Peter HILLSON Mandy INNES Liz JEFFERY Phil JOHNSON Michael -

LAW Robbie Independent

LESLIGHT Milton LESLIGHT Todd LUDOVICI Patricia MATTHEWS Stephen MAYNE Anthony -

McCLEER DonnaIndependentMcGINLAY PatrickThe GreensMcLAUGHLIN PeterIndependent

NATHAN Maureen -PAXTON Wendy -

PERGER Margaret The Greens
POLLOCK Rob Independent
POTTER Ben Independent
REID Bruce Independent
RILEY Di Independent
ROSSITER Brad Independent

SAGAR Janice -

SEARSON Maureen Country Labor SUTHERN John Independent

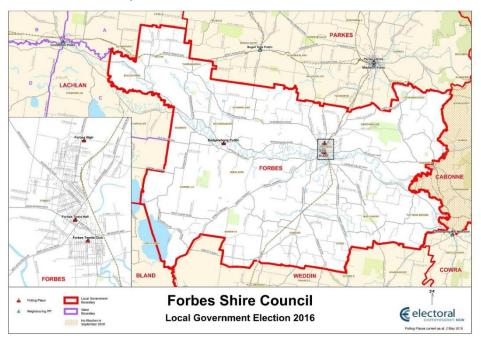
TAIT Jack -

THOMSON James Independent

ULRICHSEN Ange WELLS Thomas WHEATLEY Amanda -

WHEATLEY Viviane Independent WHITELAW Fiona Independent WHITING Ben Independent

Forbes Shire Council Report



Election Summary

Councillor Name

Poll declared by Monday, 19 September 2016

Councillor elections, successful candidates

Party

	,
CHAU Susan	-
CLIFTON Grant	Independent
HERBERT Michele	Independent
KARAITIANA Steven	Independent
MILLER Graeme	Independent

MILLER Phyllis -

NICHOLSON Jeff Independent

ROYLANCE Chris - WEBB Jenny -

Enrolment

Total Electors	7,026
Residential Roll	7,026
Non-residential Roll	0

Participation and Informality

Formal Votes	5,582
Participation Rate	81.8%
Informal Votes	156
Total Votes	5,738
Informality Rate	2.7%

Apparent Failure to Vote Notices

Notices Issued 844

Election Costs

Total cost of the Forbes Shire Council 2016 Election

\$57,533.00

Cost per elector

\$8.19

NSWEC Website

There were 609 unique visitors to the Forbes Shire Council election web page.

Braille Ballot Papers

No Braille Ballot Papers were requested or printed.

Returning Officer

Geoff Lark

Returning Officer's Office

Parkes Region Returning Officer's Office The Coventry Room, Parkes Cultural Centre Bogan Street Parkes NSW 2870

Councils in Region

Forbes Shire Council, Lachlan Shire Council, Parkes Shire Council

Staffing

Office Assistants	0
Senior Office Assistants	0
Polling Place Managers	4
Deputy Polling Place Managers	1
Declaration Vote Issuing Officers	1
Election Officials	10
Total Staff	16

Polling Places

Pre-poll centres 3
Declared Institutions 3
Election Day Polling Places 5

Pre-poll centre locations

Forbes Shire Council Chambers Parkes Region Returning Officer's Office Sydney Town Hall

Advertising

Statutory Campaign

The Council requested that the statutory advertisements be placed in the following press: Forbes Advocate
Forbes Phoenix

Candidates

Nominations Withdrawn

No councillor nominations were withdrawn.

Names of all candidates

Councillor Candidates Party

BOOTH Dennis Independent

CHAU Susan -

CLARKE Aidan Independent CLIFTON Grant Independent

DECKER Dianne -

HERBERT Michele Independent

JELBART Michael -

KARAITIANA Steven Independent
MAHLO Michelle Independent
MATTISKE Brian Independent
MILLER Graeme Independent

MILLER Phyllis -NEILSEN Grant -

NICHOLSON Jeff Independent PIETSCH Mark Independent

ROYLANCE Chris - WEBB Jenny -

Gilgandra Shire Council Report



Election Summary

Poll declared by Saturday, 17 September 2016

Councillor elections, successful candidates

Councillor Name	Party
BAKER Susan	Independent
BATTEN Doug	Independent
JOHNSON Gina	Independent
MOCKLER Brian	-
MUDFORD Noel	Independent
NADEN Deidrie	Independent
PEART Gregory	Independent
WALKER Ash	Independent
WRIGLEY Noel	Independent

Enrolment

Total Electors	3,206
Residential Roll	3,206
Non-residential Roll	0

Participation and Informality

Formal Votes 2,487
Participation Rate 80.0%
Informal Votes 62
Total Votes 2,549
Informality Rate 2.4%

Apparent Failure to Vote Notices

Notices Issued 508

Election Costs

Total cost of the Gilgandra Shire Council 2016 Election

\$31,870.00

Cost per elector

\$9.94

NSWEC Website

There were 283 unique visitors to the Gilgandra Shire Council election web page.

Braille Ballot Papers

No Braille Ballot Papers were requested or printed.

Returning Officer

Helen Murray

Returning Officer's Office

Gilgandra Region Returning Officer's Office 72 Miller Street Gilgandra NSW 2827

Councils in Region

Coonamble Shire Council, Gilgandra Shire Council, Warrumbungle Shire Council

Staffing

Total Staff	28
Election Officials	4
Declaration Vote Issuing Officers	1
Deputy Polling Place Managers	0
Polling Place Managers	3
Senior Office Assistants	2
Office Assistants	18

Polling Places

Pre-poll centres	2
Declared Institutions	3
Election Day Polling Places	4

Pre-poll centre locations

Gilgandra Region Returning Officer's Office Sydney Town Hall

Advertising

Statutory Campaign

The Council requested that the statutory advertisements be placed in the following press: Gilgandra Weekly

Candidates

Nominations Withdrawn

No councillor nominations were withdrawn.

Names of all candidates

Councillor Candidates	Party
BAKER Susan	Independent
BATTEN Doug	Independent
BUNTER Amber	Independent
DENCH John	Independent

GARBUTT Jim -

JOHNSON Gina Independent LEVI Mark Independent

McGRATH Laurie - MOCKLER Brian -

MUDFORD Noel Independent
NADEN Deidrie Independent
PEART Gregory Independent
WALKER Ash Independent
WRIGLEY Noel Independent

Glen Innes Severn Council Report



Election Summary

Poll declared by Friday, 16 September 2016

Councillor elections, successful candidates

Councillor Name	Party
FRENDON Glenn	Independent
NEWMAN Dianne	Independent
PARSONS Andrew	Independent
PRICE Colin	Independent
SMITH Jeff	Independent
SPARKS Carol	The Greens
TOMS Steve	Independent

Enrolment

Total Electors	6,709
Residential Roll	6,706
Non-residential Roll	3

Participation and Informality

Formal Votes	5,335
Participation Rate	83.2%
Informal Votes	186
Total Votes	5,521
Informality Rate	3.4%

Apparent Failure to Vote Notices

Notices Issued 812

Election Costs

Total cost of the Glen Innes Severn Council 2016 Election

\$54,940.00

Cost per elector

\$8.19

NSWEC Website

There were 725 unique visitors to the Glen Innes Severn Council election web page.

Braille Ballot Papers

No Braille Ballot Papers were requested or printed.

Returning Officer

Peter Dooley

Returning Officer's Office

Glen Innes Severn Region Returning Officer's Office Glen Innes Town Hall 265 Grey Street Glen Innes NSW 2370

Councils in Region

Glen Innes Severn Council, Inverell Shire Council, Tenterfield Shire Council

Staffing

Office Assistants	24
Senior Office Assistants	5
Polling Place Managers	6
Deputy Polling Place Managers	0
Declaration Vote Issuing Officers	0
Election Officials	9
Total Staff	44

Polling Places

Pre-poll centres	2
Declared Institutions	4
Election Day Polling Places	7

Pre-poll centre locations

Glen Innes Severn Region Returning Officer's Office Sydney Town Hall

Advertising

Statutory Campaign

The Council requested that the statutory advertisements be placed in the following press: *Glen Innes Examiner*

Candidates

Nominations Withdrawn

No councillor nominations were withdrawn.

Names of all candidates

Councillor Candidates Party

BISHOP Brett Independent
FRENDON Garry Independent
FRENDON Glenn Independent
GREEN Catherine Independent

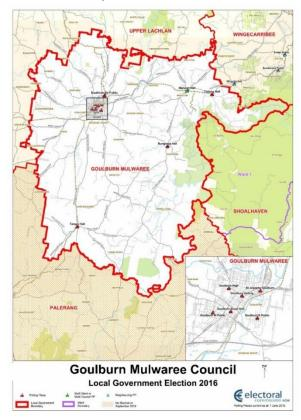
GRESHAM James -

HENRY Jennifer Independent
NEWMAN Dianne Independent
PARSONS Andrew Independent
PRICE Colin Independent
RENN David Independent
ROYAL Neale Independent

SCHUMACHER Malcolm -

SMITH Jeff Independent
SPARKS Carol The Greens
TOMS Steve Independent
URQUHART Pat Independent

Goulburn Mulwaree Council Report



Election Summary

Poll declared by Monday, 19 September 2016

Councillor elections, successful candidates

Party
Independent
The Greens
-
Independent

Enrolment

Total Electors	21,567
Residential Roll	21,566
Non-residential Roll	1

Participation and Informality

Formal Votes	16,952
Participation Rate	83.7%
Informal Votes	1,037
Total Votes	17,989
Informality Rate	5.8%

Apparent Failure to Vote Notices

Notices Issued 2,714

Election Costs

Total cost of the Goulburn Mulwaree Council 2016 Election

\$160,920.00

Cost per elector

\$7.46

NSWEC Website

There were 1,900 unique visitors to the Goulburn Mulwaree Council election web page.

Braille Ballot Papers

No Braille Ballot Papers were requested or printed.

Returning Officer

Warren Guyer

Returning Officer's Office

Yass Valley Region Returning Officer's Office 1411 Yass Valley Way Yass NSW 2582

Councils in Region

Goulburn Mulwaree Council, Upper Lachlan Shire Council, Yass Valley Council

Staffing

Office Assistants	0
Senior Office Assistants	0
Polling Place Managers	11
Deputy Polling Place Managers	1
Declaration Vote Issuing Officers	2
Election Officials	23
Total Staff	37

Polling Places

Pre-poll centres	3
Declared Institutions	6
Flection Day Polling Places	12

Pre-poll centre locations

St Saviours Cathedral Hall Sydney Town Hall Yass Valley Region Returning Officer's Office

Advertising

Statutory Campaign

The Council requested that the statutory advertisements be placed in the following press: Post Weekly

Candidates

Nominations Withdrawn

No councillor nominations were withdrawn.

Names of all candidates

Councillor Candidates Party

BANFIELD Andrew Independent

CASEY Caron -

FERRARA Leah The Greens

FINKLE Peter -JAMES Carol -

Independent KIRK Bob McDONALD Barry Independent **OLIVER Peter** Independent Independent O'NEILL Margaret PRICHARD Rufina Independent **ROWLAND Sam** Independent Independent **SAVILLE Robin** STEPHENS Alisa Independent STURGISS Denzil Independent WALKER Alfie Independent **WALKER Peter** Independent

Greater Hume Shire Council Report



Election Summary

Poll declared by Monday, 19 September 2016

Councillor elections, successful candidates

Councillor Name	Darty
Councillor Martie	Partv

Greater Hume East Ward

QUINN Tony Independent

STEWART Kim -

WILTON Heather Independent

Greater Hume North Ward

MEYER Doug Independent SCHILG Annette Independent WESTON Terry Independent

Greater Hume South Ward

HICKS Matt Independent
O'NEILL Jenny Independent
OSBORNE Denise Independent

Enrolment

Total Electors7,382Residential Roll7,381Non-residential Roll1

Participation and Informality

Formal Votes	5,599
Participation Rate	80.3%
Informal Votes	197
Total Votes	5,796
Informality Rate	3.4%

Apparent Failure to Vote Notices

Notices Issued 1,112

Election Costs

Total cost of the Greater Hume Shire Council 2016 Election

\$58,074.00

Cost per elector

\$7.87

NSWEC Website

There were 743 unique visitors to the Greater Hume Shire Council election web page.

Braille Ballot Papers

No Braille Ballot Papers were requested or printed.

Returning Officer

Karen Mills

Returning Officer's Office

Albury Region Returning Officer's Office Suite 2, 530-540 Swift Street Albury NSW 2640

Councils in Region

Albury City Council, Greater Hume Shire Council

Staffing

Office Assistants	0
Senior Office Assistants	0
Polling Place Managers	10
Deputy Polling Place Managers	0
Declaration Vote Issuing Officers	0
Election Officials	13
Total Staff	23

Polling Places

Pre-poll centres	6
Declared Institutions	6
Election Day Polling Places	11

Pre-poll centre locations

Albury Region Returning Officer's Office Greater Hume Council Chambers Culcairn Greater Hume Council Chambers Holbrook Greater Hume Customer Service Centre, Jindera Greater Hume Shire Office, Henty Sydney Town Hall

Advertising

Statutory Campaign

The Council requested that the statutory advertisements be placed in the following press: Eastern Riverina Chronicle
The Border Mail
Wagga Daily Advertiser

Candidates

STEWART Kim

Nominations Withdrawn

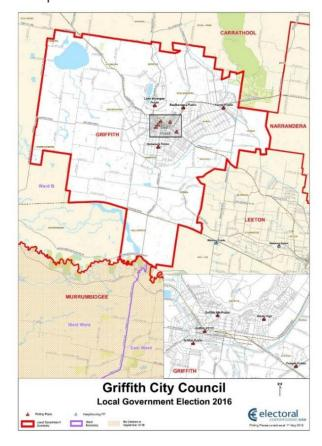
No councillor nominations were withdrawn.

Names of all candidates

Councillor Candidates	Party
HERIOT Stuart	Independent
HICKS Matt	Independent
KNIGHT Peter	Independent
MEYER Doug	Independent
O'NEILL Jenny	Independent
OSBORNE Denise	Independent
QUICK Bruce	Independent
QUINN Tony	Independent
SCHILG Annette	Independent
SCHOFF Karen	-

TURNER Jenni Independent WESTON Terry Independent WILTON Heather Independent

Griffith City Council Report



Election Summary

Poll declared by Tuesday, 20 September 2016

Mayoral election, successful candidate

Mayor Name Party

DAL BROI John Independent

Councillor elections, successful candidates

Councillor Name Party

CROCE Simon Independent

CURRAN Doug -LONGHURST Deb -

MARDON Edwin Independent

MERCURI Rina - NAPOLI Anne -

NEVILLE Mike Independent

SIMPSON Brian - SNAIDERO Paul -

STEAD Christine Independent ZAPPACOSTA Dino Independent

Enrolment

Total Electors	16,861
Residential Roll	16,861
Non-residential Roll	0

Participation and Informality

Formal Votes	12,152
Participation Rate	81.9%
Informal Votes	1,609
Total Votes	13,761
Informality Rate	11.7%

Apparent Failure to Vote Notices

Notices Issued 2,146

Election Costs

Total cost of the Griffith City Council 2016 Election

\$146,426.00

Cost per elector

\$8.68

NSWEC Website

There were 1,743 unique visitors to the Griffith City Council election web page.

Braille Ballot Papers

No Braille Ballot Papers were requested or printed.

Returning Officer

Jan Mitchell

Returning Officer's Office

Griffith Region Returning Officer's Office 12b Kooyoo Street Griffith NSW 2680

Councils in Region

Carrathool Shire Council, Griffith City Council, Leeton Shire Council, Narrandera Shire Council

Staffing

Office Assistants	38
Senior Office Assistants	6
Polling Place Managers	9
Deputy Polling Place Managers	1
Declaration Vote Issuing Officers	1
Election Officials	26
Total Staff	81

Polling Places

Pre-poll centres 3
Declared Institutions 4
Election Day Polling Places 10

Pre-poll centre locations

Griffith Aboriginal Community Centre Griffith Region Returning Officer's Office Sydney Town Hall

Advertising

Statutory Campaign

The Council requested that the statutory advertisements be placed in the following press: Area News

Candidates

Nominations Withdrawn

No councillor nominations were withdrawn.

Names of all candidates

Mayoral Candidates Party
CURRAN Doug -

DAL BROI John Independent NEVILLE Mike Independent

SNAIDERO Paul -

ZAPPACOSTA Dino Independent

Councillor Candidates Party

ARMSTRONG Andy Independent

BULJUBASIC Max -BURLEY Craig -

CHUGHA Ricky Independent CROCE Simon Independent

CURRAN Doug -

DAL BROI John Independent
DEVERY Michele Independent
KROGH Franz Independent

LONGHURST Deb - MACKERRAS Tom -

MARDON Edwin Independent

MERCURI Rina - NAPOLI Anne -

NEVILLE Mike Independent
PERRY Lance Independent
ROSSETTO Paul Independent

SIMPSON Brian - SNAIDERO Paul -

STEAD Christine Independent

SULEIMAN Mohannad -

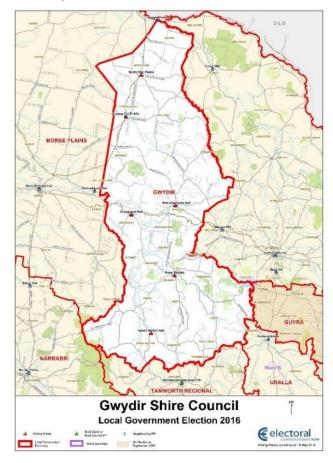
THORPE Leon Independent

YOUSSEF George -

ZAPPACOSTA Dino

Independent

Gwydir Shire Council Report



Election Summary

Poll declared by Friday, 16 September 2016

Councillor elections, successful candidates

COULTON David COULTON John -

DICK Stuart Independent

DIXON Marilyn EGAN Catherine GALVIN Tiffany MOORE Curly SMITH Geoff YOUNG Frances -

Enrolment

Total Electors3,866Residential Roll3,863Non-residential Roll3

Participation and Informality

Formal Votes 2,988
Participation Rate 82.0%
Informal Votes 114
Total Votes 3,102
Informality Rate 3.7%

Apparent Failure to Vote Notices

Notices Issued 550

Election Costs

Total cost of the Gwydir Shire Council 2016 Election

\$37,551.00

Cost per elector

\$9.71

NSWEC Website

There were 425 unique visitors to the Gwydir Shire Council election web page.

Braille Ballot Papers

No Braille Ballot Papers were requested or printed.

Returning Officer

Sarah Risby

Returning Officer's Office

Gwydir Region Returning Officer's Office Gwydir Shire Council Independent Bingara Office 33 Maitland Street Bingara NSW 2404

Councils in Region

Gwydir Shire Council, Moree Plains Shire Council

Staffing

Office Assistants 14
Senior Office Assistants 1
Polling Place Managers 7
Deputy Polling Place Managers 0
Declaration Vote Issuing Officers 0
Election Officials 10
Total Staff 32

Polling Places

Pre-poll centres 3
Declared Institutions 4
Election Day Polling Places 8

Pre-poll centre locations

Gwydir Council Office, Warialda Gwydir Region Returning Officer's Office Sydney Town Hall

Advertising

Statutory Campaign

The Council requested that the statutory advertisements be placed in the following press:

Barraba Gazette

Bingara Advocate

North West Magazine

Warialda Standard

Candidates

Nominations Withdrawn

One councillor nomination was withdrawn.

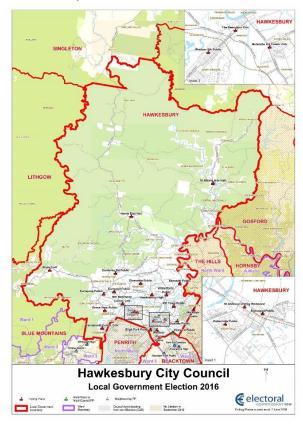
Names of all candidates

Councillor Candidates Party
COULTON David COULTON John -

DICK Stuart Independent

DIXON Marilyn EGAN Catherine GALVIN Tiffany MOORE Curly MORRIS Philippa SMITH Geoff YOUNG Frances -

Hawkesbury City Council Report



Election Summary

Poll declared by Saturday, 17 September 2016

Councillor elections, successful candidates

Councillor Name Party **CALVERT Barry** Labor **CONOLLY Patrick** Liberal **GARROW Emma-Jane** Independent **KOTLASH Amanda** Labor LYONS-BUCKETT Mary Independent **RASMUSSEN Paul** Independent **REYNOLDS Peter** Independent Liberal **RICHARDS Sarah ROSS John** TREE Tiffany Liberal WHEELER Danielle The Greens ZAMPROGNO Nathan Liberal

Referendum

"Currently Hawkesbury City Council is an undivided council with no wards. Do you agree to the Hawkesbury Local Government Area being divided into three (3) wards, each ward electing four (4) Councillors?"

Referendum was declared not passed on 19 September 2016

Enrolment

Total Electors	47,747
Residential Roll	47,726
Non-residential Roll	21

Participation and Informality

Formal Votes 35,732
Participation Rate 81.6%
Informal Votes 2,994
Total Votes 38,726
Informality Rate 7.7%

Apparent Failure to Vote Notices

Notices Issued 7,105

Election Costs

Total cost of the Hawkesbury City Council 2016 Election

\$347,860.00

Cost per elector

7.29

NSWEC Website

There were 6,880 unique visitors to the Hawkesbury City Council election web page.

Braille Ballot Papers

No Braille Ballot Papers were requested or printed.

Returning Officer

Robyn Kerslake

Returning Officer's Office

Hawkesbury Returning Officer's Office 303 Windsor Street Richmond NSW 2753

Councils in Region

Hawkesbury City Council

Staffing

Office Assistants 50
Senior Office Assistants 5
Polling Place Managers 25
Deputy Polling Place Managers 5
Declaration Vote Issuing Officers 20
Election Officials 77
Total Staff 182

Polling Places

Pre-poll centres 3
Declared Institutions 7
Election Day Polling Places 26

Pre-poll centre locations

Deerubbin Centre

Hawkesbury Returning Officer's Office

Sydney Town Hall

Advertising

Statutory Campaign

The Council requested that the statutory advertisements be placed in the following press: Hawkesbury Courier Hawkesbury Gazette

Candidates

Nominations Withdrawn

No councillor nominations were withdrawn.

Names of all candidates

Councillor Candidates Party AHRENS Chris The Greens **AVCI** Ashley The Greens **BLACK Peter** Independent **BLACK Sharon** Independent Independent **BLOOMFIELD Roy BOWYER MJ** Independent **BRIGGS David** The Greens **BUCKETT Natalie** Independent

BURNS Lisa BUTLER Noel CALVERT Barry Labor
CARTER Michelle The Greens
CASBURN Gavin Independent
CLAXTON Marcus Liberal
CONOLLY Patrick Liberal

CRAWFORD Edward Liberal Democratic Party
CRAWFORD Patricia Liberal Democratic Party

DEVINE Sophie Independent

DJURIC Shane Liberal Democratic Party

DOGRAMACI Eddie Independent
DUNESKY Phil Independent
FRASER Laurie The Greens
GARROW Emma-Jane Independent
GINNINGS Margaret Independent
HAMANN Fiona Independent
HARLANDER Ralph Independent

HERMITAGE John Liberal Democratic Party
HERMITAGE Matthew Liberal Democratic Party

HUMPHREYS Dane Independent
JACKSON Ben Liberal
JAY Graeme Independent

JONKER Kyle Labor

KELLY Gae Independent

KOTLASH Amanda Labor

LUGTON Jen Independent
LYONS-BUCKETT Mary Independent
MACKAY Helen Independent
McINNES Campbell Independent
McKEOWN Marguerite Independent
MERCER Sidonie Liberal
MIDDLEBROOK Shaun The Greens

MURRAY Jenny -

NICHOLSON Peter Independent O'TOOLE Stacy Independent

PETTITT Tony Liberal Democratic Party

PHILLIPS Scott Independent

PHIPPS Graeme Labor

RASMUSSEN Paul Independent
REARDON Jill Independent
REARDON Roger Independent
REYNOLDS Peter Independent
RICHARDS Sarah Liberal

ROSS John -

RYAN Fergus Independent SHACKLEY Vickie Labor

SMITH Fiona Independent

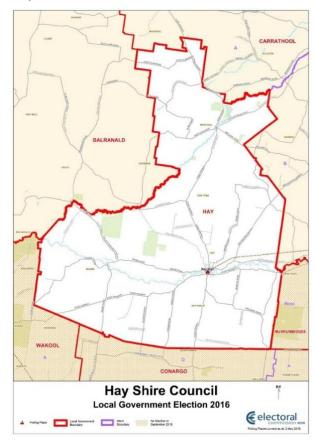
SMITH Kim -SPARKES Jan -

THOMAS John Independent TREE Tiffany Liberal

TURNBULL Colleen Independent VEIGEL Paul Liberal

VIGOUROUX Tara Independent
WHEELER Danielle The Greens
WILBOW Leonie Labor
WILKINS Gabrielle Labor
WILLIAMS Leigh The Greens
WILSON Venecia Independent
ZAMPROGNO Nathan Liberal

Hay Shire Council Report



Election Summary

Poll declared by Monday, 19 September 2016

Councillor elections, successful candidates

Councillor Name Party

CRIGHTON Jasen -

DWYER Jenny Independent

DWYER Peter HOWARD Robert RUTLEDGE Michael SHEAFFE Bill -

TOWNSEND Dave Independent

WALTER Kevin -

Enrolment

Total Electors2,180Residential Roll2,179Non-residential Roll1

Participation and Informality

Formal Votes	1,735
Participation Rate	82.7%
Informal Votes	34
Total Votes	1,769
Informality Rate	1.9%

Apparent Failure to Vote Notices

Notices Issued 295

Election Costs

Total cost of the Hay Shire Council 2016 Election

\$24,052.00

Cost per elector

\$11.03

NSWEC Website

There were 275 unique visitors to the Hay Shire Council election web page.

Braille Ballot Papers

No Braille Ballot Papers were requested or printed.

Returning Officer

Peter Birnie

Returning Officer's Office

Balranald Region Returning Officer's Office CWA Hall 120 Market Street Balranald NSW 2715

Councils in Region

Balranald Shire Council, Hay Shire Council, Wentworth Shire Council

Staffing

Office Assistants	0
Senior Office Assistants	0
Polling Place Managers	1
Deputy Polling Place Managers	0
Declaration Vote Issuing Officers	0
Election Officials	2
Total Staff	3

Polling Places

Pre-poll centres 3
Declared Institutions 2
Election Day Polling Places 2

Pre-poll centre locations

Balranald Region Returning Officer's Office Hay Shire Council Chambers Sydney Town Hall

Advertising

Statutory Campaign

The Council requested that the statutory advertisements be placed in the following press: *The Riverine Grazier*

Candidates

Nominations Withdrawn

No councillor nominations were withdrawn.

Names of all candidates

Councillo	or Candic	lates	Party
-----------	-----------	-------	-------

AULDIST Jade Independent

CHAPMAN Jill -

CRIGHTON Jasen -

DWYER Jenny Independent

DWYER Peter GARNER Lionel HOWARD Robert MAY Garry -

McGRATH Roger Independent

RUTLEDGE Michael - SHEAFFE Bill -

TOWNSEND Dave Independent

WALTER Kevin - WOODS Jamie -

Inverell Shire Council Report



Election Summary

Poll declared by Monday, 19 September 2016

Councillor elections, successful candidates

Councillor Name	Party
BAKER Di	Independent
BERRYMAN Stewart	Independent
DIGHT Kate	-

HARMON Paul KING Paul -

McCOSKER Neil Independent

MICHAEL Anthony PETERS Mal WATTS Jacki -

Enrolment

Total Electors	11,943
Residential Roll	11,943
Non-residential Roll	0

Participation and Informality

Formal Votes 9,380
Participation Rate 84.2%
Informal Votes 623
Total Votes 10,003
Informality Rate 6.2%

Apparent Failure to Vote Notices

Notices Issued 1,414

Election Costs

Total cost of the Inverell Shire Council 2016 Election

\$96,127.00

Cost per elector

\$8.05

NSWEC Website

There were 953 unique visitors to the Inverell Shire Council election web page.

Braille Ballot Papers

No Braille Ballot Papers were requested or printed.

Returning Officer

Peter Dooley

Returning Officer's Office

Glen Innes Severn Region Returning Officer's Office Glen Innes Town Hall 265 Grey Street Glen Innes NSW 2370

Councils in Region

Glen Innes Severn Council, Inverell Shire Council, Tenterfield Shire Council

Staffing

Total Staff	21
Election Officials	13
Declaration Vote Issuing Officers	1
Deputy Polling Place Managers	0
Polling Place Managers	7
Senior Office Assistants	0
Office Assistants	0

Polling Places

Pre-poll centres 3
Declared Institutions 3
Election Day Polling Places 8

Pre-poll centre locations

Glen Innes Severn Region Returning Officer's Office Inverell Masonic Hall Sydney Town Hall

Advertising

Statutory Campaign

The Council requested that the statutory advertisements be placed in the following press: *Inverell Times*

Candidates

Nominations Withdrawn

No councillor nominations were withdrawn.

Names of all candidates

Councillor Candidates	Party	
BAKER Di	_	

BAKER Martin Independent
BAKER Robert Independent
BERRYMAN Stewart Independent
CASTLEDINE Harold Independent

DIGHT Kate - GAUKROGER Simon -

GIRLE Phil Independent

HARMON Paul -

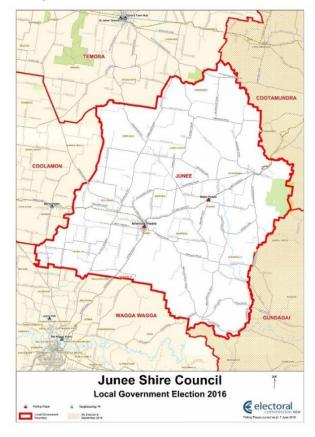
JONES David Independent KENNEDY Brian Independent

KING Paul -

McCOSKER AnnIndependentMcCOSKER NeilIndependent

MICHAEL Anthony MORAN Greg MORAN Sue PETERS Mal WATTS Jacki WILSON Caroline -

Junee Shire Council Report



Election Summary

Poll declared by Saturday, 17 September 2016

Councillor elections, successful candidates

Councillor Name	Party
ASMUS Robin	Independent
AUSTIN Matt	-
CALLOW Bob	Independent
CARTER David	-
COOK Mark	Independent
HALLIBURTON Pam	-

HOLMES Martin Independent SMITH Neil Independent

WALKER Kerri -

Enrolment

Total Electors	3,898
Residential Roll	3,898
Non-residential Roll	0

Participation and Informality

Formal Votes 3,011
Participation Rate 80.4%
Informal Votes 113
Total Votes 3,124
Informality Rate 3.6%

Apparent Failure to Vote Notices

Notices Issued 590

Election Costs

Total cost of the Junee Shire Council 2016 Election

\$32,506.00

Cost per elector

\$8.34

NSWEC Website

There were 657 unique visitors to the Junee Shire Council election web page.

Braille Ballot Papers

No Braille Ballot Papers were requested or printed.

Returning Officer

Lee-Ann Armstrong

Returning Officer's Office

Temora Region Returning Officer's Office 232 Independent 234 Hoskins Street Temora NSW 2666

Councils in Region

Coolamon Shire Council, Junee Shire Council, Temora Shire Council

Staffing

Office Assistants	0
Senior Office Assistants	0
Polling Place Managers	2
Deputy Polling Place Managers	0
Declaration Vote Issuing Officers	0
Election Officials	5
Total Staff	7

Polling Places

Pre-poll centres	3
Declared Institutions	2
Election Day Polling Places	3

Pre-poll centre locations

Junee Library Sydney Town Hall Temora Region Returning Officer's Office

Advertising

Statutory Campaign

The Council requested that the statutory advertisements be placed in the following press: *Junee Southern Cross*

Candidates

Nominations Withdrawn

No councillor nominations were withdrawn.

Names of all candidates

Councillor Candidates	Party
-----------------------	-------

ASMUS Robin Independent

AUSTIN Matt -

CALIS Linda Independent CALLOW Bob Independent

CARTER David -

CLINTON Andrew Independent COOK Mark Independent COSTELLO Joseph Independent

HALLIBURTON Pam -

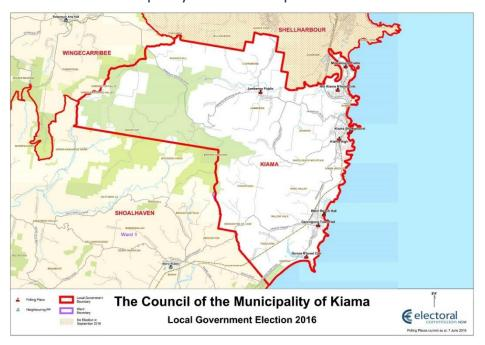
HOLMES Martin Independent RANDALL Colin Independent

SMITH Arron -

SMITH Neil Independent

WALKER Kerri -

The Council of the Municipality of Kiama Report



Election Summary

Poll declared by Saturday, 17 September 2016

Councillor elections, successful candidates

Councillor Name	Party
BROWN Matt	-
HONEY Mark	Independent
REILLY Neil	Independent
RICE Kathy	The Greens
SANDIFORT-WESTHOFF Mark	Independent
SLOAN Andrew	The Greens
STEEL Warren	Independent
WATSON Don	-
WAY Mark	Independent

Enrolment

Total Electors	16,919
Residential Roll	16,917
Non-residential Roll	2

Participation and Informality

Formal Votes	12,618
Participation Rate	78.6%
Informal Votes	573
Total Votes	13,191
Informality Rate	4.3%

Apparent Failure to Vote Notices

Notices Issued 2,741

Election Costs

Total cost of the The Council of the Municipality of Kiama 2016 Election

\$171,445.00

Cost per elector

\$10.13

NSWEC Website

There were 2,049 unique visitors to the The Council of the Municipality of Kiama election web page.

Braille Ballot Papers

No Braille Ballot Papers were requested or printed.

Returning Officer

Victor Miglionico

Returning Officer's Office

Kiama Returning Officer's Office Lower Pavilion, Kiama Showground 2 Bong Bong Street Kiama NSW 2533

Councils in Region

The Council of the Municipality of Kiama

Staffing

Office Assistants	13
Senior Office Assistants	4
Polling Place Managers	8
Deputy Polling Place Managers	1
Declaration Vote Issuing Officers	3
Election Officials	22
Total Staff	51

Polling Places

Pre-poll centres	2
Declared Institutions	2
Election Day Polling Places	9

Pre-poll centre locations

Kiama Returning Officer's Office Sydney Town Hall

Advertising

Statutory Campaign

The Council requested that the statutory advertisements be placed in the following press: Kiama Independent
The Bugle

Candidates

Nominations Withdrawn

No councillor nominations were withdrawn.

Names of all candidates

Councillor Candidates Party

ANG Susan Independent BALLARDIN Michael Independent

BROWN Matt -

CAMERON Matthew Independent CONNOLLY David Independent

DOUGLAS Grace -

ELDER Kim Independent FINLAY David Independent

FRENCH Anne -

GOLDSMITH Carmel Independent
GROVES Stephen Independent
HERBERT Leanne Independent
HOLDER Warren The Greens
HONEY Mark Independent
HORNSBY Ian Independent
KEAST Jodi The Greens

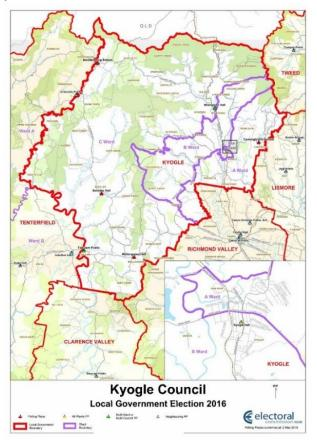
MANSFIELD Simon -

McCLURE Gavin Independent McDONALD Patrick The Greens **MUNRO** David Independent **REILLY Neil** Independent The Greens **RICE Kathy SANDIFORT-WESTHOFF Mark** Independent **SCHMIDT Roy** Independent **SCHMIDT Tass** Independent The Greens **SLOAN Andrew SLYER Sonya** Independent Independent STEEL Warren

WATSON Don -

WAY Mark Independent WILSON Barry Independent WOODSTONE Bethamie The Greens

Kyogle Council Report



Election Summary

Poll declared by Saturday, 17 September 2016

Councillor elections, successful candidates

Councillor Name Party

Kyogle Ward A

DOOLAN Hayden Independent
THOMAS Kylie Independent
WILSON Janet Independent

Kyogle Ward B

BURLEY John -

DWYER Bob Independent MAY Maggie Independent

Kyogle Ward C

GRUNDY Earle Independent
MULHOLLAND Danielle Independent
PASSFIELD Lindsay Independent

Enrolment

Total Electors6,800Residential Roll6,800Non-residential Roll0

Participation and Informality

Formal Votes 5,260
Participation Rate 81.8%
Informal Votes 228
Total Votes 5,488
Informality Rate 4.2%

Apparent Failure to Vote Notices

Notices Issued 1,013

Election Costs

Total cost of the Kyogle Council 2016 Election

\$54,031.00

Cost per elector

\$7.95

NSWEC Website

There were 987 unique visitors to the Kyogle Council election web page.

Braille Ballot Papers

No Braille Ballot Papers were requested or printed.

Returning Officer

John Arthur

Returning Officer's Office

Lismore Region Returning Officer's Office 146Independent148 Molesworth Street Lismore NSW 2480

Councils in Region

Kyogle Council, Lismore City Council, Richmond Valley Council

Staffing

Office Assistants	0
Senior Office Assistants	0
Polling Place Managers	7
Deputy Polling Place Managers	0
Declaration Vote Issuing Officers	1
Election Officials	9
Total Staff	17

Polling Places

Pre-poll centres 3
Declared Institutions 3
Election Day Polling Places 8

Pre-poll centre locations

Kyogle Memorial Institute Hall Lismore Region Returning Officer's Office Sydney Town Hall

Advertising

Statutory Campaign

The Council requested that the statutory advertisements be placed in the following press: *Richmond River Express*

Candidates

Nominations Withdrawn

No councillor nominations were withdrawn.

Names of all candidates

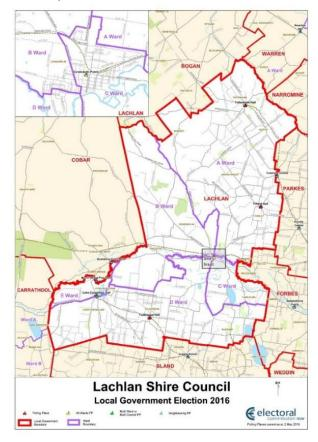
Councillor Candidates	Partv
-----------------------	-------

ALLEN Joseph Independent

BURLEY John -

DALTON Gerard Independent **DEJOUX Simon** Independent DOOLAN Hayden Independent **DWYER Bob** Independent **GORDON Sarah** Independent **GRUNDY Earle** Independent Independent JOHNSTON Debbie **MAY Maggie** Independent MULHOLLAND Danielle Independent Independent **PASSFIELD Lindsay REARDON Michael** Independent **THOMAS Kylie** Independent TOFFETTI Kleon The Greens WILSON Janet Independent Independent **ZAMMIT Tony** ZITO Lynette Independent

Lachlan Shire Council Report



Election Summary

Poll declared by Saturday, 17 September 2016

Councillor elections, successful candidates

Councillor Name Party

Lachlan Ward A

MEDCALF John Independent

NELSON Brian -

Lachlan Ward B

BLEWITT Melissa Independent REES Melissa Independent

Lachlan Ward C

CARTER Dave Independent

HARRIS Peter -

Lachlan Ward D

FRANKEL Max -

RIDLEY John Independent

Lachlan Ward E

HALL Mark Independent PHILLIPS Paul Independent

Enrolment

Total Electors	4,700
Residential Roll	4,700
Non-residential Roll	0

Participation and Informality

Formal Votes 1,995
Participation Rate 72.9%
Informal Votes 58
Total Votes 2,053
Informality Rate 2.8%

Apparent Failure to Vote Notices

Notices Issued 634

Election Costs

Total cost of the Lachlan Shire Council 2016 Election

\$34,770.00

Cost per elector

\$7.40

NSWEC Website

There were 456 unique visitors to the Lachlan Shire Council election web page.

Braille Ballot Papers

No Braille Ballot Papers were requested or printed.

Returning Officer

Geoff Lark

Returning Officer's Office

Parkes Region Returning Officer's Office The Coventry Room, Parkes Cultural Centre Bogan Street Parkes NSW 2870

Councils in Region

Forbes Shire Council, Lachlan Shire Council, Parkes Shire Council

Staffing

Office Assistants 0
Senior Office Assistants 0
Polling Place Managers 3
Deputy Polling Place Managers 0
Declaration Vote Issuing Officers 1
Election Officials 4
Total Staff 7

Polling Places

Pre-poll centres 3
Declared Institutions 4
Election Day Polling Places 4

Pre-poll centre locations

Lachlan Shire Council Office Parkes Region Returning Officer's Office Sydney Town Hall

Advertising

Statutory Campaign

The Council requested that the statutory advertisements be placed in the following press: Condobolin Argus Lake Cargelligo News The Lachlander

Candidates

Nominations Withdrawn

One councillor nomination was withdrawn.

Names of all candidates

Councillor Candidates	Party
BLEWITT Melissa	Independent
BRADY Dennis	Independent
CARTER Dave	Independent
FRANKEL Max	Independent
HALL Mark	Independent
HARRIS Peter	Independent
LEVY Elizabeth	Independent
MEDCALF John	Independent
NELSON Brian	Independent
PHILLIPS Paul	Independent
REES Melissa	Independent
RIDLEY John	Independent
SAUNDERS Les	Independent
SCOTT Graham	Independent

Leeton Shire Council Report



Election Summary

Poll declared by Tuesday, 20 September 2016

Councillor elections, successful candidates

Councillor Name	Party
CICCIA Tony	Independent
DAVIDSON Peter	Independent
KIDD Michael	Independent
MAYTOM Paul	Independent
MORRIS Tracey	Independent
NARDI Sandra	Independent
RENEKER Tony	-
SMITH Paul	-

WESTON George Independent

Enrolment

Total Electors	7,720
Residential Roll	7,720
Non-residential Roll	0

Participation and Informality

Formal Votes	6,126
Participation Rate	82.9%
Informal Votes	242
Total Votes	6,368
Informality Rate	3.8%

Apparent Failure to Vote Notices

Notices Issued 963

Election Costs

Total cost of the Leeton Shire Council 2016 Election

\$54,295.00

Cost per elector

\$7.03

NSWEC Website

There were 513 unique visitors to the Leeton Shire Council election web page.

Braille Ballot Papers

No Braille Ballot Papers were requested or printed.

Returning Officer

Jan Mitchell

Returning Officer's Office

Griffith Region Returning Officer's Office 12b Kooyoo Street Griffith NSW 2680

Councils in Region

Carrathool Shire Council, Griffith City Council, Leeton Shire Council, Narrandera Shire Council

Staffing

Office Assistants	0
Senior Office Assistants	0
Polling Place Managers	8
Deputy Polling Place Managers	0
Declaration Vote Issuing Officers	1
Election Officials	14
Total Staff	23

Polling Places

Pre-poll centres 3
Declared Institutions 3
Election Day Polling Places 9

Pre-poll centre locations

Griffith Region Returning Officer's Office Leeton Shire Council Administration Building Sydney Town Hall

Advertising

Statutory Campaign

The Council requested that the statutory advertisements be placed in the following press: *The Irrigator*

Candidates

Nominations Withdrawn

No councillor nominations were withdrawn.

Names of all candidates

Councillor Candidates Party
BARWICK William -

BOWLES Patty Independent CICCIA Tony Independent DAVIDSON Peter Independent

DOIG Emerson -

GARWOOD Arnah Independent

IERANO Michael - KIDD Michael -

MAYTOM Paul Independent MORRIS Tracey Independent NARDI Sandra Independent

RENEKER Tony SMITH Paul VITELLI Maryann -

WESTON George Independent

Lismore City Council Report



Election Summary

Poll declared by Saturday, 17 September 2016

Mayoral election, successful candidate

Mayor Name Party

SMITH Isaac Country Labor

Councillor elections, successful candidates

Councillor Name Party

BATTISTA Gianpiero Independent BENNETT Greg Independent

BIRD Elly Our Sustainable Future

COOK Darlene Country Labor
GRINDON-EKINS Vanessa The Greens
GUISE Adam The Greens
LLOYD Edwina Country Labor
MARKS Neil Independent
MOORHOUSE Bill Independent
ZAMBELLI-CASSON Nancy Independent

Enrolment

Total Electors32,500Residential Roll32,496Non-residential Roll4

Participation and Informality

Formal Votes	25,471
Participation Rate	82.1%
Informal Votes	1,101
Total Votes	26,572
Informality Rate	4.1%

Apparent Failure to Vote Notices

Notices Issued 4,733

Election Costs

Total cost of the Lismore City Council 2016 Election

\$229,358.00

Cost per elector

\$7.06

NSWEC Website

There were 4,150 unique visitors to the Lismore City Council election web page.

Braille Ballot Papers

No Braille Ballot Papers were requested or printed.

Returning Officer

John Arthur

Returning Officer's Office

Lismore Region Returning Officer's Office 146Independent148 Molesworth Street Lismore NSW 2480

Councils in Region

Kyogle Council, Lismore City Council, Richmond Valley Council

Staffing

Office Assistants	40
Senior Office Assistants	8
Polling Place Managers	22
Deputy Polling Place Managers	0
Declaration Vote Issuing Officers	9
Election Officials	51
Total Staff	130

Polling Places

Pre-poll centres	3
Declared Institutions	7
Election Day Polling Places	23

Pre-poll centre locations

Lismore Pre-poll Lismore Region Returning Officer's Office Sydney Town Hall

Advertising

Statutory Campaign

The Council requested that the statutory advertisements be placed in the following press: *Northern Star*

Candidates

Nominations Withdrawn

No councillor nominations were withdrawn.

Names of all candidates

Mayoral	Candidates	Party
---------	------------	-------

BATTISTA Gianpiero Independent
BENNETT Greg Independent
GRINDON-EKINS Vanessa The Greens
MARKS Neil Independent
ROB Big Independent
SMITH Isaac Country Labor

Councillor Candidates Party

ACFIELD Trevor The Greens ALBERTINI Angela Independent **BANKS Desley** The Greens **BARNES John** Independent **BATTISTA Gianpiero** Independent **BATTISTA** Rebekka Independent **BELL Kevin** Country Labor **BENNETT Greg** Independent

BIRD Elly Our Sustainable Future

BORDIN Adrian Independent
BUTCHER Darren Independent
CHAMBERS Maura Country Labor

CLOUGH Simon Our Sustainable Future

COOK Darlene Country Labor
CORONAKES Alex Independent
DEEGAN Paul Independent
GIBSON Rob Independent
GOODE Will Independent
GRAHAM Bill Independent

GRAHAM Kel -

GRINDON-EKINS Vanessa The Greens
GUISE Adam The Greens
HELLYAR Caitlin Independent
HOOLIHAN Luke Independent
HYDE Felicity Independent
JENKINS Rachael Independent

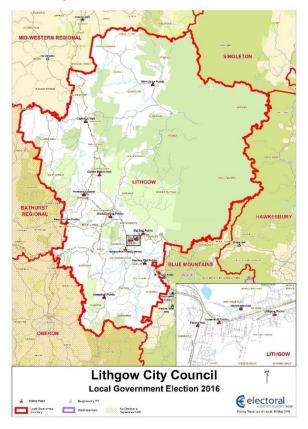
KELLY Robyn Our Sustainable Future KIA Annie Our Sustainable Future

KING Neville Independent **KRONEN Ellen** Independent **LLOYD** Edwina **Country Labor** LYNCH Micheal Independent Independent **MARKS Neil MOORHOUSE BILL** Independent **PEARCE Brendan** Independent PIRLO Ron Independent **RAMSAY Mardi Country Labor RAWSON Matthew** Independent **ROB Big** Independent The Greens **RYAN-DUNN Heather SALMON Shae** The Greens **SCHEIBEL Mathew** Independent Independent **SIDNEY Heather SLOANE** Ben Independent **SMITH Isaac Country Labor**

SOMERVILLE Louise Our Sustainable Future
STEWART Guy Our Sustainable Future

STILES Danielle Independent
TAMVAKELLIS Steve Independent
ZAMBELLI-CASSON Nancy Independent

City of Lithgow Council Report



Election Summary

Poll declared by Saturday, 17 September 2016

Councillor elections, successful candidates

Councillor Name	Party
COLEMAN Cass	-
COX Geoff	-
LESSLIE Stephen	-
McANDREW Wayne	-
RING Steve	-

SMITH Joe Independent

STATHAM Maree -

THOMPSON Ray Independent TICEHURST Martin Independent

Enrolment

Total Electors15,447Residential Roll15,447Non-residential Roll0

Participation and Informality

Formal Votes 12,357
Participation Rate 84.3%
Informal Votes 605
Total Votes 12,962
Informality Rate 4.7%

Apparent Failure to Vote Notices

Notices Issued 1,886

Election Costs

Total cost of the City of Lithgow Council 2016 Election

\$105,868.00

Cost per elector

\$6.85

NSWEC Website

There were 1,758 unique visitors to the City of Lithgow Council election web page.

Braille Ballot Papers

No Braille Ballot Papers were requested or printed.

Returning Officer

Michael Beltran

Returning Officer's Office

Lithgow Region Returning Officer's Office Shop 8, Pottery Plaza, Valley Drive Pottery Estate NSW 2790

Councils in Region

City of Lithgow Council, Mid-Western Regional Council

Staffing

Office Assistants 35
Senior Office Assistants 9
Polling Place Managers 14
Deputy Polling Place Managers 0
Declaration Vote Issuing Officers 2
Election Officials 21
Total Staff 81

Polling Places

Pre-poll centres 2
Declared Institutions 6
Election Day Polling Places 15

Pre-poll centre locations

Lithgow Region Returning Officer's Office Sydney Town Hall

Advertising

Statutory Campaign

The Council requested that the statutory advertisements be placed in the following press: Lithgow Mercury

Candidates

Nominations Withdrawn

No councillor nominations were withdrawn.

Names of all candidates

Councillor Candidates	Party
-----------------------	-------

ANDERSON Lynn Independent CLUFF Robert Independent

COLEMAN Cass COX Geoff -

CRAIG Anthony Independent

DEAN Jeff -

FEATHERSTONE Linsey Independent

FEGEBANK Judy -GOODWIN Darryl -

GRAVES Sue Independent GURNEY Rod Independent

HADDIN Pam -HODSON Graham -

HUNTER Col Independent JACKSON Steve Independent

JOHN Emmanuel -KEARNS John -

KING Darren Independent

LAING Clive -

LAMBORN Jenny Independent LEE Peter Independent

LESSLIE Stephen - McANDREW Wayne -

McGINNES Joe Independent

MILLS Trevor - NEVILLE Andrew -

NOBLE Kathy Independent
PETERS David Independent
PEVERIL-GUEST Greg Independent

PHILLIPS Pete PILBEAM Peter PRESBURY Jody REID Barry RING Steve ROEBUCK Lorraine -

SCHRAM Trevor

SMITH Jeff -

SMITH Joe Independent

STAINES Annette - STATHAM Maree -

THOMPSON Ray Independent

THURLOW Jeff -

TICEHURST Martin Independent WADE Shane Independent WARREN Stephen Independent WHEELER Geoff Independent WHITTY Danny Independent

Liverpool City Council Report



Election Summary

Poll declared by Tuesday, 20 September 2016

Mayoral election, successful candidate

Mayor Name Party WALLER Wendy Labor

Councillor elections, successful candidates

Councillor Name Party

Liverpool North Ward

BALLOOT Gus Liberal HADID Mazhar Liberal HAGARTY Nathan Labor

HARLE Peter Liverpool Community Independents Team

KARNIB Ali Labor

Liverpool South Ward

AYYAD Tina Liberal HADCHITI Tony Liberal KALIYANDA Charishma Labor

RHODES Karress Liverpool Community Independents Team

SHELTON Geoff Labor

Enrolment

Total Electors130,536Residential Roll130,461Non-residential Roll75

Participation and Informality

Formal Votes 92,144
Participation Rate 78.4%
Informal Votes 9,762
Total Votes 101,906
Informality Rate 9.6%

Apparent Failure to Vote Notices

Notices Issued 23,308

Election Costs

Total cost of the Liverpool City Council 2016 Election

\$865,684.00

Cost per elector

\$6.63

NSWEC Website

There were 11,612 unique visitors to the Liverpool City Council election web page.

Braille Ballot Papers

No Braille Ballot Papers were requested or printed.

Returning Officer

Daniel Muller

Returning Officer's Office

Liverpool Returning Officer's Office Shop 8, 1 Sappho Road Warwick Farm NSW 2170

Councils in Region

Liverpool City Council

Staffing

Office Assistants	46
Senior Office Assistants	7
Polling Place Managers	43
Deputy Polling Place Managers	28
Declaration Vote Issuing Officers	91
Election Officials	263
Total Staff	478

Polling Places

Pre-poll centres 4
Declared Institutions 4
Election Day Polling Places 44

Pre-poll centre locations

Carnes Hill Community Centre Liverpool Returning Officer's Office Liverpool Tafe NSW Independent South Western Sydney Institute Sydney Town Hall

Advertising

Statutory Campaign

The Council requested that the statutory advertisements be placed in the following press: Liverpool Champion Liverpool Leader

Candidates

Nominations Withdrawn

No councillor nominations were withdrawn.

Names of all candidates

Mayoral Candidates Party
HADCHITI Tony Liberal

HARLE Peter Liverpool Community Independents Team

MISHRA Seema Independent SIM Phil Independent

WALLER Wendy Labor
WESTERBERG Signe The Greens

Councillor Candidates Party
AMMOUN Richard Liberal

ANDJELKOVIC Michael Liverpool Community Independents Team

AYYAD Tina Liberal
BALLOOT Gus Liberal
BOSCH Andre The Greens
CATANZARITI Raffaele Labor

CONNERS Marc Liverpool Community Independents Team

CORREIA Jose Liberal
DEVLIN John Independent
FRISINA Daniella Liberal

GARLING Bernard Liverpool Community Independents Team

GARVIN Christopher The Greens
GEORGE Maria The Greens

GEORGE Mark Liverpool Community Independents Team

GEORGE Maurice The Greens
GERMANOS George Liberal
GLOSSOP Patricia Labor

GORMLY Kevin Independent
GOUGH Thomas The Greens
GREEN Betty Labor
HADCHITI Tony Liberal
HADID Mazhar Liberal
HAGARTY Nathan Labor

HARLE Peter Liverpool Community Independents Team

KALIYANDA Charishma

KARNIB Ali

KAYAL Sam

MACNAUGHT Fiona

McGUIRE Kieran

MILOVANOVIC David

Labor

Labor

Labor

Labor

Labor

Liberal

Independent

MISHRA Seema Independent
MONAGHAN Ethan Labor
PARKER Brad Labor
PRICE Jared The Greens

RAKOWSKI Erik Liverpool Community Independents Team

REEDY Craig The Greens

RHODES Karress Liverpool Community Independents Team

ROBERTSON Ellie Animal Justice Party

ROWE Pauline Liverpool Community Independents Team SAVIDIS Peter Liverpool Community Independents Team

SHELTON Geoff Labor

SIM Judith Independent SIM Phil Independent

VAN DEN BOS Narelle Liverpool Community Independents Team

VICKERS Russell
WESTERBERG Lance
WESTERBERG Signe
WILKINSON Stephen
Liberal
The Greens
The Greens

Liverpool Plains Shire Council Report



Election Summary

Poll declared by Monday, 19 September 2016

Councillor elections, successful candidates

Councillor Name	Party
BLACK Virginia	Independent
CUDMORE Ken	-
HAWKINS Doug	-
HOPE Andrew	-

LOBSEY Ian Independent MOULES Paul Independent WEBSTER Rob Independent

Enrolment

Total Electors	5,708
Residential Roll	5,708
Non-residential Roll	0

Participation and Informality

Formal Votes	4,406
Participation Rate	80.9%
Informal Votes	180
Total Votes	4,586
Informality Rate	3.9%

Apparent Failure to Vote Notices

Notices Issued 812

Election Costs

Total cost of the Liverpool Plains Shire Council 2016 Election

\$48,988.00

Cost per elector

\$8.58

NSWEC Website

There were 551 unique visitors to the Liverpool Plains Shire Council election web page.

Braille Ballot Papers

No Braille Ballot Papers were requested or printed.

Returning Officer

Kathy Kennedy

Returning Officer's Office

Muswellbrook Region Returning Officer's Office Shop 7, 88-96 Bridge Street Muswellbrook NSW 2333

Councils in Region

Liverpool Plains Shire Council, Muswellbrook Shire Council, Upper Hunter Shire Council

Staffing

Office Assistants	0
Senior Office Assistants	0
Polling Place Managers	7
Deputy Polling Place Managers	0
Declaration Vote Issuing Officers	1
Election Officials	10
Total Staff	18

Polling Places

Pre-poll centres 3
Declared Institutions 3
Election Day Polling Places 8

Pre-poll centre locations

Liverpool Plains Shire Council Office, Quirindi Muswellbrook Region Returning Officer's Office Sydney Town Hall

Advertising

Statutory Campaign

The Council requested that the statutory advertisements be placed in the following press: *Quirindi Advocate*

Candidates

Nominations Withdrawn

No councillor nominations were withdrawn.

Names of all candidates

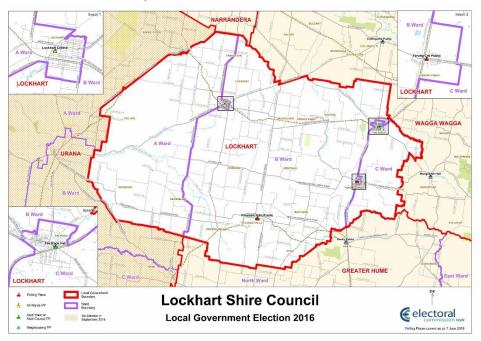
Councillor Candidates Party

BLACK Virginia Independent

CUDMORE Ken HAWKINS Doug HOPE Andrew LAURIE Andrew -

LOBSEY Ian Independent
MOULES Paul Independent
NELSON Kerry-Anne Independent
ROBERTS Mary Independent
WEBSTER Rob Independent

Lockhart Shire Council Report



Election Summary

Poll declared by Saturday, 17 September 2016

Councillor elections, successful candidates

Councillor Name	Party
Lockhart Ward A	
DAY Max	-
ROCKLIFF Andrew	-
SCHIRMER Rodger	-

Lockhart Ward B

DOUGLAS Derek SHARP Peter WALKER James -

Lockhart Ward C

DRISCOLL Gail Independent MARSTON Ian Independent

VERDON Greg -

Enrolment

Total Electors2,357Residential Roll2,357Non-residential Roll0

Participation and Informality

Formal Votes 1,181
Participation Rate 78.7%
Informal Votes 29
Total Votes 1,210
Informality Rate 2.4%

Apparent Failure to Vote Notices

Notices Issued 248

Election Costs

Total cost of the Lockhart Shire Council 2016 Election

\$18,126.00

Cost per elector

\$7.69

NSWEC Website

There were 437 unique visitors to the Lockhart Shire Council election web page.

Braille Ballot Papers

No Braille Ballot Papers were requested or printed.

Returning Officer

Marian Coombs

Returning Officer's Office

Wagga Wagga Region Returning Officer's Office Ground Floor, Suites 1 & 2 63-65 Johnston Street Wagga Wagga NSW 2650

Councils in Region

Lockhart Shire Council, The Council of the City of Wagga Wagga

Staffing

Office Assistants	0
Senior Office Assistants	0
Polling Place Managers	4
Deputy Polling Place Managers	0
Declaration Vote Issuing Officers	0
Election Officials	4
Total Staff	8

Polling Places

Pre-poll centres 3
Declared Institutions 3
Election Day Polling Places 5

Pre-poll centre locations

Lockhart Shire Council Administration Building Sydney Town Hall Wagga Wagga Region Returning Officer's Office

Advertising

Statutory Campaign

The Council requested that the statutory advertisements be placed in the following press: *Eastern Riverina Chronicle*

Candidates

Nominations Withdrawn

No councillor nominations were withdrawn.

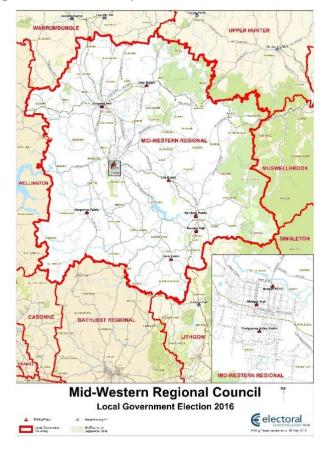
Names of all candidates

Councillor Candidates Party
BOUFFLER Philip DAY Max DOUGLAS Derek -

DRISCOLL Gail Independent MARSTON Ian Independent

ROCKLIFF Andrew SCHIRMER Rodger SHARP Peter THIELE Leia VERDON Greg WALKER James -

Mid-Western Regional Council Report



Election Summary

Poll declared by Tuesday, 20 September 2016

Councillor elections, successful candidates

Councillor Name	Party
CAVALIER Paul	Independent
HOLDEN Russell	Independent
KARAVAS Alex	Independent
KENNEDY Des	Independent
MARTENS Esme	Independent
O'NEILL John	Independent
PAINE Sam	Independent
SHELLEY Peter	Independent
THOMPSON Percy	-

Enrolment

Total Electors	17,289
Residential Roll	17,288
Non-residential Roll	1

Participation and Informality

Formal Votes 13,626
Participation Rate 83.2%
Informal Votes 848
Total Votes 14,474
Informality Rate 5.9%

Apparent Failure to Vote Notices

Notices Issued 2,233

Election Costs

Total cost of the Mid-Western Regional Council 2016 Election

\$145,620.00

Cost per elector

\$8.42

NSWEC Website

There were 903 unique visitors to the Mid-Western Regional Council election web page.

Braille Ballot Papers

No Braille Ballot Papers were requested or printed.

Returning Officer

Michael Beltran

Returning Officer's Office

Lithgow Region Returning Officer's Office Shop 8, Pottery Plaza, Valley Drive Pottery Estate NSW 2790

Councils in Region

City of Lithgow Council, Mid-Western Regional Council

Staffing

Office Assistants	0
Senior Office Assistants	0
Polling Place Managers	10
Deputy Polling Place Managers	0
Declaration Vote Issuing Officers	3
Election Officials	16
Total Staff	29

Polling Places

Pre-poll centres 5
Declared Institutions 8
Election Day Polling Places 11

Pre-poll centre locations

Lithgow Region Returning Officer's Office Mid-Western Council Branch Office, Gulgong Mid-Western Council Branch Office, Rylstone St Johns Anglican Hall Sydney Town Hall

Advertising

Statutory Campaign

The Council requested that the statutory advertisements be placed in the following press: *Mudgee Guardian*

Candidates

Nominations Withdrawn

No councillor nominations were withdrawn.

Names of all candidates

Couliciioi Calididates Part	Cour	ncillor Candidates	Partv
-----------------------------	------	--------------------	-------

BROWN Dianne Independent

CARSON Andrew -

CAVALIER Paul Independent

CHADWICK Graham GOODRIDGE Brenda GORRIE Julie HANEY Steven -

HARDING Jake Independent Independent **HOLDEN Russell** Independent JAMIESON Denise **KARAVAS Alex** Independent Independent **KENNEDY Des LEOTTA Joseph** Independent **MACKINNON** Raymond Independent **MARTENS** Esme Independent MARTIN Shane Independent **MITCHELL Ross** Independent

MONAGHAN Peter - MORRIS Pamela -

MULLEN Tom Independent

NICHOLLS Anthea -

O'NEILL John Independent PAINE Sam Independent

PARSONS Craig -

PRYOR Rod Independent Independent **RAYNER Emily RUSHTON Heather** Independent **SANDERSON Buzz** Independent **SAUERBIER Andrea** Independent **SHELLEY Peter** Independent **SMITH Keith** Independent **SMITH-WEBB Victoria** Independent THOMPSON Percy WISSER Alex

Independent

Moree Plains Shire Council Report



Election Summary

Poll declared by Monday, 19 September 2016

Councillor elections, successful candidates

Councillor Name Party
CASSELLS Kerry CHIU George -

CRAWFORD Jim Independent HUMPHRIES Katrina Independent

MONTGOMERY Michael

PRICE Sue Independent

RITCHIE Stephen -

SMITH Greg Independent TRAMBY John Independent

Enrolment

Total Electors8,607Residential Roll8,607Non-residential Roll0

Participation and Informality

Formal Votes	6,170
Participation Rate	76.2%
Informal Votes	328
Total Votes	6,498
Informality Rate	5.0%

Apparent Failure to Vote Notices

Notices Issued 1,670

Election Costs

Total cost of the Moree Plains Shire Council 2016 Election

\$91,467.00

Cost per elector

\$10.63

NSWEC Website

There were 840 unique visitors to the Moree Plains Shire Council election web page.

Braille Ballot Papers

No Braille Ballot Papers were requested or printed.

Returning Officer

Sarah Risby

Returning Officer's Office

Gwydir Region Returning Officer's Office Gwydir Shire Council Independent Bingara Office 33 Maitland Street Bingara NSW 2404

Councils in Region

Gwydir Shire Council, Moree Plains Shire Council

Staffing

Office Assistants	0
Senior Office Assistants	0
Polling Place Managers	13
Deputy Polling Place Managers	0
Declaration Vote Issuing Officers	2
Election Officials	15
Total Staff	30

Polling Places

Pre-poll centres	3
Declared Institutions	2
Election Day Polling Places	13

Pre-poll centre locations

Gwydir Region Returning Officer's Office Moree Civic Centre Banquet Hall Sydney Town Hall

Advertising

Statutory Campaign

The Council requested that the statutory advertisements be placed in the following press: Moree Champion Mungindi Matters

The Border News

Candidates

Nominations Withdrawn

No councillor nominations were withdrawn.

Names of all candidates

Councillor Candidates Party

BRAZEL Rodney Independent

CASSELLS Kerry -CHIU George -

CIKOTA Mick Independent
CRAWFORD Jim Independent
CRUMP Glen Independent

GALL Claudia -

HUMPHRIES Katrina Independent

LANG Rhonda -MONTGOMERY Michael -

MUNN Brendan Independent PRICE Sue Independent

RITCHIE Stephen -

ROBERTS Jenny Independent

RYAN Glen Christian Democratic Party (Fred Nile Group)

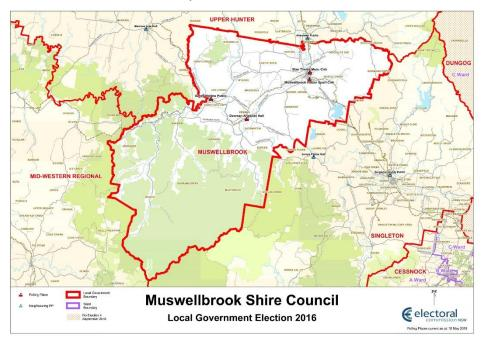
SCULLY Jess -

SMITH Greg Independent STRANG Peter Independent

SWAN Lucas -

TRAMBY John Independent

Muswellbrook Shire Council Report



Election Summary

Poll declared by Saturday, 17 September 2016

Councillor elections, successful candidates

Councillor Name	Party
BAILEY Scott	Independent
BOWDITCH Mark	Independent
FOY Jason	Independent
GREEN Michelle	-
LEDLIN Jacinta	Independent
McNEILL Graeme	Independent
REYNOLDS Steve	Independent
RISBY Janelle	Independent
RUSH Martin	Independent
SCHOLES Rod	Independent
W/ARD Stenhen	_

WARD Stephen -

WOODRUFF Brett Independent

Enrolment

Total Electors	11,358
Residential Roll	11,358
Non-residential Roll	0

Participation and Informality

Formal Votes	8,261
Participation Rate	77.8%
Informal Votes	508
Total Votes	8,769
Informality Rate	5.8%

Apparent Failure to Vote Notices

Notices Issued 2,001

Election Costs

Total cost of the Muswellbrook Shire Council 2016 Election

\$85,701.00

Cost per elector

\$7.55

NSWEC Website

There were 1,254 unique visitors to the Muswellbrook Shire Council election web page.

Braille Ballot Papers

No Braille Ballot Papers were requested or printed.

Returning Officer

Kathy Kennedy

Returning Officer's Office

Muswellbrook Region Returning Officer's Office Shop 7, 88-96 Bridge Street Muswellbrook NSW 2333

Councils in Region

Liverpool Plains Shire Council, Muswellbrook Shire Council, Upper Hunter Shire Council

Staffing

Office Assistants	19
Senior Office Assistants	3
Polling Place Managers	4
Deputy Polling Place Managers	1
Declaration Vote Issuing Officers	1
Election Officials	11
Total Staff	39

Polling Places

Pre-poll centres	3
Declared Institutions	4
Election Day Polling Places	5

Pre-poll centre locations

Denman Anglican Parish Hall Muswellbrook Region Returning Officer's Office Sydney Town Hall

Advertising

Statutory Campaign

The Council requested that the statutory advertisements be placed in the following press: Denman News

Hunter Valley News

Muswellbrook Chronicle

Candidates

Nominations Withdrawn

No councillor nominations were withdrawn.

Names of all candidates

Councillor Candidates Party
BAILEY Scott Independent

BOWDITCH Mark Independent DANIEL John Independent FOY Jason Independent

GREEN Michelle -

HOFFMAN Ben Independent **LEDLIN** Jacinta Independent McNEILL Graeme Independent Independent **REYNOLDS Steve** Independent **RISBY Janelle RUSH Martin** Independent **SCHOLES Rod** Independent SHEWAN John Independent

WARD Stephen -

WOODRUFF Brett Independent

Nambucca Shire Council Report



Election Summary

Poll declared by Monday, 19 September 2016

Mayoral election, successful candidate

Mayor Name Party

HOBAN Rhonda Independent

Councillor elections, successful candidates

Councillor Name Party
AINSWORTH John -

BALLANGARRY Martin Independent

FINLAYSON Brian -

JENVEY Susan Country Labor JONES David Independent

REED Janine -

SMYTH Anne Independent WILSON John Independent

Enrolment

Total Electors14,984Residential Roll14,984Non-residential Roll0

Participation and Informality

Formal Votes 10,811
Participation Rate 78.4%
Informal Votes 933
Total Votes 11,744
Informality Rate 7.9%

Apparent Failure to Vote Notices

Notices Issued 2,542

Election Costs

Total cost of the Nambucca Shire Council 2016 Election

\$118,974.00

Cost per elector

\$7.94

NSWEC Website

There were 1,240 unique visitors to the Nambucca Shire Council election web page.

Braille Ballot Papers

No Braille Ballot Papers were requested or printed.

Returning Officer

Cliff Mitchell

Returning Officer's Office

Coffs Harbour Region Returning Officer's Office Norm Jordan Pavilion Coffs Harbour Showground, 123 Pacific Highway Coffs Harbour NSW 2450

Councils in Region

Bellingen Shire Council, Coffs Harbour City Council, Nambucca Shire Council

Staffing

Office Assistants	0
Senior Office Assistants	0
Polling Place Managers	10
Deputy Polling Place Managers	0
Declaration Vote Issuing Officers	4
Election Officials	21
Total Staff	35

Polling Places

Pre-poll centres	4
Declared Institutions	4
Election Day Polling Places	11

Pre-poll centre locations

Coffs Harbour Region Returning Officer's Office Nambucca Community and Arts Centre Nambucca Shire Council Offices Sydney Town Hall

Advertising

Statutory Campaign

The Council requested that the statutory advertisements be placed in the following press: *Nambucca Guardian*

Candidates

Nominations Withdrawn

No councillor nominations were withdrawn.

Names of all candidates

Mayoral Candidates Party
AINSWORTH John -

HOBAN Rhonda Independent

Councillor Candidates Party

AINSWORTH John -

ANDREN Jennifer Country Labor BALLANGARRY Martin Independent

BURGESS Patrick - FINLAYSON Brian -

HALL David Independent
HOBAN Rhonda Independent
HOLMES Stuart Country Labor
JENVEY Susan Country Labor
JONES David Independent

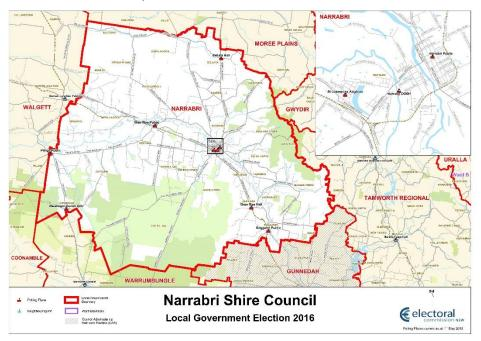
REED Janine -

SMYTH Anne Independent

SOUTH Elaine -

VERCOE Todd Independent WILSON John Independent

Narrabri Shire Council Report



Election Summary

Poll declared by Saturday, 17 September 2016

Councillor elections, successful candidates

Councillor Name	Party
BOOBY Maxine	Independent
CAMPBELL Ron	-
CAMPEY Ron	Independent
FINLAY Lloyd	Independent
KNEALE Robert	Independent
LODER Ann	Independent
McMAHON Annie	Independent
REDDING Cathy	Independent
STAINES Cameron	Independent

Enrolment

Total Electors	9,367
Residential Roll	9,367
Non-residential Roll	0

Participation and Informality

Formal Votes	7,397
Participation Rate	81.7%
Informal Votes	228
Total Votes	7,625
Informality Rate	3%

Apparent Failure to Vote Notices

Notices Issued 1,341

Election Costs

Total cost of the Narrabri Shire Council 2016 Election

\$81,561.00

Cost per elector

\$8.71

NSWEC Website

There were 770 unique visitors to the Narrabri Shire Council election web page.

Braille Ballot Papers

No Braille Ballot Papers were requested or printed.

Returning Officer

Prudence Knight

Returning Officer's Office

Narrabri Region Returning Officer's Office Exhibition Room, The Crossing Theatre 117 Tibbereena Street Narrabri NSW 2390

Councils in Region

Narrabri Shire Council, Walgett Shire Council

Staffing

Office Assistants	12
Senior Office Assistants	4
Polling Place Managers	9
Deputy Polling Place Managers	0
Declaration Vote Issuing Officers	0
Election Officials	14
Total Staff	39

Polling Places

Pre-poll centres	3
Declared Institutions	6
Election Day Polling Places	10

Pre-poll centre locations

Narrabri Region Returning Officer's Office Sydney Town Hall Wee Waa CWA Rooms

Advertising

Statutory Campaign

The Council requested that the statutory advertisements be placed in the following press: *The Courier Narrabri*

Candidates

Nominations Withdrawn

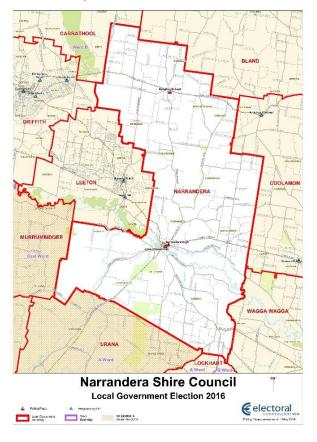
No councillor nominations were withdrawn.

Names of all candidates

Councillor Candidates	Party
BOOBY Maxine	Independent
CAMPBELL Ron	-

Independent **CAMPEY Ron COLLYER Catherine** Independent Independent **DUFFEY Ian FABER Robyn** Independent **FINLAY Lloyd** Independent **FLOWER Ken** Independent **KNEALE** Robert Independent **KNOX Les** Independent Independent LODER Ann Independent LONGWORTH Tony McMAHON Annie Independent **PRICE Adam** Independent **REDDING Cathy** Independent Independent **SMITH Bradley** ST VINCENT WELCH Jennifer Independent STAINES Cameron Independent **TOUGH John** Independent

Narrandera Shire Council Report



Election Summary

Poll declared by Tuesday, 20 September 2016

Councillor elections, successful candidates

Councillor Name	Party
BRYON Barbara	_

DICTON Darbara

CLARKE Jenny Independent

FAHEY David -

GALVIN Tammy Independent

HALL Wesley -

KSCHENKA Neville Independent LEWIS Tracey Independent MORRIS Kevin Independent

PAYNE Narelle -

Referendum

"Do you support a reduction in the number of Councillors for the Narrandera Shire Council from nine (9) to seven (7)?"

Referendum was declared not passed on 19 September 2016

Enrolment

Total Electors	4,349
Residential Roll	4,348
Non-residential Roll	1

Participation and Informality

Formal Votes 3,371
Participation Rate 80.3%
Informal Votes 125
Total Votes 3,496
Informality Rate 3.6%

Apparent Failure to Vote Notices

Notices Issued 609

Election Costs

Total cost of the Narrandera Shire Council 2016 Election

\$41,556.00

Cost per elector

\$9.56

NSWEC Website

There were 557 unique visitors to the Narrandera Shire Council election web page.

Braille Ballot Papers

No Braille Ballot Papers were requested or printed.

Returning Officer

Jan Mitchell

Returning Officer's Office

Griffith Region Returning Officer's Office 12b Kooyoo Street Griffith NSW 2680

Councils in Region

Carrathool Shire Council, Griffith City Council, Leeton Shire Council, Narrandera Shire Council

Staffing

Office Assistants	0
Senior Office Assistants	0
Polling Place Managers	3
Deputy Polling Place Managers	0
Declaration Vote Issuing Officers	0
Election Officials	7
Total Staff	10

Polling Places

Pre-poll centres 3
Declared Institutions 2
Election Day Polling Places 4

Pre-poll centre locations

Griffith Region Returning Officer's Office Narrandera Emergency Operations Centre Sydney Town Hall

Advertising

Statutory Campaign

The Council requested that the statutory advertisements be placed in the following press: *Narrandera Argus*

Candidates

Nominations Withdrawn

No councillor nominations were withdrawn.

Names of all candidates

Councillor Candidates Party BRYON Barbara -

CLARKE Jenny Independent CROOK Zuzana Independent EDWARDS Des Independent

FAHEY David -FRENCH Anthony -

GALVIN Tammy Independent

HALL Wesley -HENDERSON Michelle -

KSCHENKA Neville Independent

LANDER Cameron -

LEWIS Tracey Independent MANNING Robert Independent

MARSH Anthony -

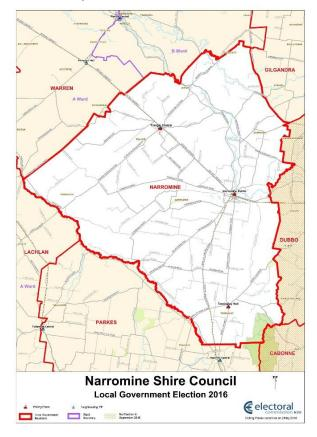
MARWOOD David Independent

MAYNE Barry -

MITCHELL Scott Independent MORRIS Kevin Independent

PAYNE Narelle -

Narromine Shire Council Report



Election Summary

Poll declared by Saturday, 17 September 2016

Councillor elections, successful candidates

Councillor Name	Party
COLLINS Dawn	Independent
CRAFT James	Independent
DAVIES Craig	Independent
DREW Peter	Independent
HAMILTON Colin	Independent
JABLONSKI Lyn	Independent
LAMBERT Les	Independent
McCUTCHEON Rob	Independent
MUNRO Mark	Independent

Enrolment

Total Electors	4,684
Residential Roll	4,684
Non-residential Roll	0

Participation and Informality

Formal Votes	3,598
Participation Rate	80.0%
Informal Votes	122
Total Votes	3,720
Informality Rate	3.3%

Apparent Failure to Vote Notices

Notices Issued 717

Election Costs

Total cost of the Narromine Shire Council 2016 Election

\$37,895.00

Cost per elector

\$8.09

NSWEC Website

There were 606 unique visitors to the Narromine Shire Council election web page.

Braille Ballot Papers

No Braille Ballot Papers were requested or printed.

Returning Officer

Fiona Prentice

Returning Officer's Office

Narromine Region Returning Officer's Office Narromine Shire Council Customer Service and Payments Centre 118Independent120 Dandaloo Street Narromine NSW 2821

Councils in Region

Bogan Shire Council, Narromine Shire Council, Warren Shire Council

Staffing

Total Staff	25
Election Officials	7
Declaration Vote Issuing Officers	1
Deputy Polling Place Managers	1
Polling Place Managers	3
Senior Office Assistants	3
Office Assistants	10

Polling Places

Pre-poll centres	2
Declared Institutions	3
Election Day Polling Places	4

Pre-poll centre locations

Narromine Region Returning Officer's Office Sydney Town Hall

Advertising

Statutory Campaign

The Council requested that the statutory advertisements be placed in the following press:

Daily Liberal Flat Chat News Narromine News

Peak Hill & District Times

Candidates

Nominations Withdrawn

Two councillor nominations were withdrawn.

Names of all candidates

Councillor Candidates

COLLINS Dawn

CRAFT James

DAVIES Craig

DREW Peter

HADDON Brett

HAMILTON Colin

Independent

Independent

Independent

Independent

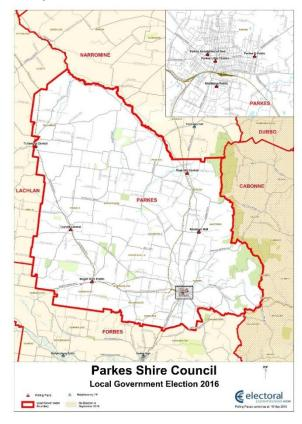
Independent

HARRIS Sue-Ellen -

JABLONSKI Lyn Independent
LAMBERT Les Independent
McCUTCHEON Rob Independent
MIDDLETON Pauline Independent
MUNRO Mark Independent
REID Ros Independent

WILSON Gai -

Parkes Shire Council Report



Election Summary

Poll declared by Saturday, 17 September 2016

Councillor elections, successful candidates

Councillor Name	Party
BILES Wally	-
JAYET Bill	Independent
KEITH Ken	Independent
McGRATH Kenny	Independent
NEWTON Barbara	Independent
O'LEARY Louise	Independent
PRATT George	Independent
SMITH Patricia	Independent
WARD Alan	Independent
WESTCOTT Neil	Independent

Enrolment

Total Electors	10,695
Residential Roll	10,695
Non-residential Roll	0

Participation and Informality

Formal Votes 8,188
Participation Rate 80.4%
Informal Votes 366
Total Votes 8,554
Informality Rate 4.3%

Apparent Failure to Vote Notices

Notices Issued 1,554

Election Costs

Total cost of the Parkes Shire Council 2016 Election

\$95,215.00

Cost per elector

\$8.90

NSWEC Website

There were 1,286 unique visitors to the Parkes Shire Council election web page.

Braille Ballot Papers

No Braille Ballot Papers were requested or printed.

Returning Officer

Geoff Lark

Returning Officer's Office

Parkes Region Returning Officer's Office The Coventry Room, Parkes Cultural Centre Bogan Street Parkes NSW 2870

Councils in Region

Forbes Shire Council, Lachlan Shire Council, Parkes Shire Council

Staffing

Total Staff	54
Election Officials	17
Declaration Vote Issuing Officers	1
Deputy Polling Place Managers	1
Polling Place Managers	9
Senior Office Assistants	6
Office Assistants	20

Polling Places

Pre-poll centres 2
Declared Institutions 6
Election Day Polling Places 10

Pre-poll centre locations

Parkes Region Returning Officer's Office Sydney Town Hall

Advertising

Statutory Campaign

The Council requested that the statutory advertisements be placed in the following press:

Champion Post Parkes Phoenix Peakhill Times

Candidates

Nominations Withdrawn

No councillor nominations were withdrawn.

Names of all candidates

Councillor Candidates Party
BAXTER Terri Ann BILES Wally -

BLAKEMORE Danny Country Labor HADDIN Bob Independent

JAYET Bill JONES Rosanne KEITH Ken -

McGRATH Kenny Independent MILL Conrad Independent

NEWTON Barbara

O'LEARY Louise Independent

PETERSON Greg PRATT George ROSS Kim -

SARKISSIAN John Independent SMITH Craig Independent

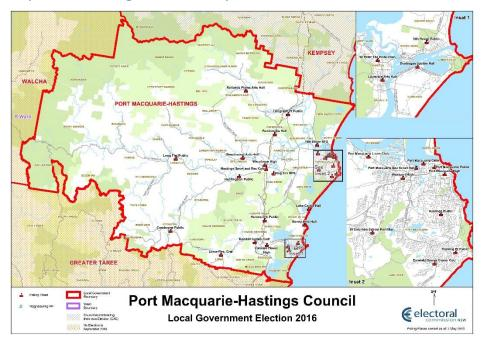
SMITH Patricia -

THOMPSON Barney Country Labor

WARD Alan

WESTCOTT Neil Independent

Port Macquarie-Hastings Council Report



Election Summary

Poll declared by Tuesday, 20 September 2016

Mayoral election, successful candidate

Mayor Name Party

BESSELING Peter Independent

Councillor elections, successful candidates

Councillor Name Party

ALLEY Peter Country Labor
CUSATO Michael Independent
DIXON Lee Independent

GRIFFITHS Sharon -

HAWKINS Geoff Independent INTEMANN Lisa Independent LEVIDO Justin Independent TURNER Robert Independent

Enrolment

Total Electors61,005Residential Roll61,003Non-residential Roll2

Participation and Informality

Formal Votes	47,507
Participation Rate	83.0%
Informal Votes	2,913
Total Votes	50,420
Informality Rate	5.8%

Apparent Failure to Vote Notices

Notices Issued 7,940

Election Costs

Total cost of the Port Macquarie-Hastings Council 2016 Election

\$446,730.00

Cost per elector

\$7.32

NSWEC Website

There were 5,295 unique visitors to the Port Macquarie-Hastings Council election web page.

Braille Ballot Papers

No Braille Ballot Papers were requested or printed.

Returning Officer

Ken Raison

Returning Officer's Office

Port Macquarie-Hastings Returning Officer's Office 143a Horton Street Port Macquarie NSW 2444

Councils in Region

Port Macquarie-Hastings Council

Staffing

Office Assistants	24
Senior Office Assistants	6
Polling Place Managers	31
Deputy Polling Place Managers	6
Declaration Vote Issuing Officers	12
Election Officials	95
Total Staff	174

Polling Places

Pre-poll centres	4
Declared Institutions	12
Election Day Polling Places	32

Pre-poll centre locations

Camden Haven Scout Hall Port Macquarie-Hastings Returning Officer's Office Sydney Town Hall

Wauchope Indoor Stadium

Advertising

Statutory Campaign

The Council requested that the statutory advertisements be placed in the following press:

Camden Haven Courier Port Macquarie Express

Port News

Wauchope Gazette

Candidates

Nominations Withdrawn

No councillor nominations were withdrawn.

Names of all candidates

Mayoral Candidates Party

BESSELING Peter Independent
GRIFFITHS Sharon Independent
PINSON Peta Independent

Councillor Candidates Party

ALLEY Peter Country Labor

BARNETT Sheryl -

BESSELING Peter Independent
BLUNDELL Andrew Country Labor

BRICKNELL June -

CUSATO Michael Independent
CUSATO Steven Independent
DIXON Lee Independent
EAST Sue Independent
EDWARDS Lauren The Greens
FREEMAN Greg Independent

GRIFFITHS Sharon -

The Greens **HALL Mick HAWKINS Geoff** Independent **HUGHES Mark** Country Labor **INTEMANN Lisa** Independent **LEVIDO** Justin Independent MEGGET Drusi The Greens **RANDALL Des** Independent **ROBINSON Gwaine** Independent SAUNDERS John Independent

SCOTT Katie -

SEARLE Kingsley Independent TURNER Robert Independent WATSON Stuart The Greens

WILES Karen

Country Labor

Richmond Valley Council Report



Election Summary

Poll declared by Monday, 19 September 2016

Mayoral election, successful candidate

Mayor Name Party

MUSTOW Robert Independent

Councillor elections, successful candidates

Councillor Name	Party
CORNISH Sam	Independent
DUNCAN-HUMPHRYS Sandra	Independent
HAYES Robert	Independent
LYONS Jill	Independent
MORRISSEY Steve	Independent
SIMPSON Daniel	Independent

Enrolment

Total Electors	16,879
Residential Roll	16,879
Non-residential Roll	0

Participation and Informality

Formal Votes	13,006
Participation Rate	82.0%
Informal Votes	731
Total Votes	13,737
Informality Rate	5.3%

Apparent Failure to Vote Notices

Notices Issued 2,381

Election Costs

Total cost of the Richmond Valley Council 2016 Election

\$130,501.00

Cost per elector

\$7.73

NSWEC Website

There were 1,088 unique visitors to the Richmond Valley Council election web page.

Braille Ballot Papers

No Braille Ballot Papers were requested or printed.

Returning Officer

John Arthur

Returning Officer's Office

Lismore Region Returning Officer's Office 146Independent148 Molesworth Street Lismore NSW 2480

Councils in Region

Kyogle Council, Lismore City Council, Richmond Valley Council

Staffing

Office Assistants	0
Senior Office Assistants	0
Polling Place Managers	10
Deputy Polling Place Managers	1
Declaration Vote Issuing Officers	3
Election Officials	28
Total Staff	42

Polling Places

Pre-poll centres	4
Declared Institutions	5
Election Day Polling Places	11

Pre-poll centre locations

Casino Community and Cultural Centre Lismore Region Returning Officer's Office Richmond Valley Council Administration Office, Evans Head Sydney Town Hall

Advertising

Statutory Campaign

The Council requested that the statutory advertisements be placed in the following press: *Richmond River Express*

Candidates

Nominations Withdrawn

No councillor nominations were withdrawn.

Names of all candidates

Mayoral Candidates Party

MUSTOW Robert Independent SIMPSON Daniel Independent

Councillor Candidates Party

Independent **CORNISH Sam DUNCAN-HUMPHRYS Sandra** Independent **GENGE** Neale Independent **HAYES Louise** Independent **HAYES Robert** Independent LYONS Jill Independent **MORRISSEY Steve** Independent **MUSTOW Robert** Independent SIMPSON Daniel Independent

Shoalhaven City Council Report



Election Summary

Poll declared by Monday, 19 September 2016

Mayoral election, successful candidate

Mayor Name Party

FINDLEY Amanda The Greens

Councillor elections, successful candidates

Councillor Name Party

Shoalhaven Ward 1

ALLDRICK Annette Country Labor CHEYNE Nina The Greens

GUILE Andrew Shoalhaven Independents Group

WELLS John Independent

Shoalhaven Ward 2

GASH Jo Independent LEVETT John The Greens

PAKES Mitchell Shoalhaven Independents Group WATSON Greg Shoalhaven Independents Group

Shoalhaven Ward 3

GARTNER Kaye The Greens

KITCHENER Mark Shoalhaven Independents Group PROUDFOOT Bob Shoalhaven Independents Group

WHITE Patricia Independent

Enrolment

Total Electors78,054Residential Roll78,041Non-residential Roll13

Participation and Informality

Formal Votes 58,496
Participation Rate 80.4%
Informal Votes 3,612
Total Votes 62,108
Informality Rate 5.8%

Apparent Failure to Vote Notices

Notices Issued 11,422

Election Costs

Total cost of the Shoalhaven City Council 2016 Election

\$515,562.00

Cost per elector

\$6.61

NSWEC Website

There were 4,643 unique visitors to the Shoalhaven City Council election web page.

Braille Ballot Papers

No Braille Ballot Papers were requested or printed.

Returning Officer

Grahame Allen

Returning Officer's Office

Shoalhaven Returning Officer's Office Unit 1, 10 Pleasant Way Nowra NSW 2541

Councils in Region

Shoalhaven City Council

Staffing

Office Assistants 50
Senior Office Assistants 5
Polling Place Managers 37
Deputy Polling Place Managers 3
Declaration Vote Issuing Officers 16
Election Officials 109
Total Staff 220

Polling Places

Pre-poll centres 3
Declared Institutions 18
Election Day Polling Places 38

Pre-poll centre locations

Shoalhaven Returning Officer's Office Sydney Town Hall

Ulladulla Civic Centre

Advertising

Statutory Campaign

The Council requested that the statutory advertisements be placed in the following press:

Milton Ulladulla Times

Nowra News

South Coast Register

Candidates

Nominations Withdrawn

No councillor nominations were withdrawn.

Names of all candidates

Mayoral Candidates Party

FINDLEY Amanda The Greens
GASH Jo Independent

WATSON Greg Shoalhaven Independents Group

Councillor Candidates Party

ALLDRICK Annette Country Labor
BARRATT Terry The Greens
BAXTER Len Country Labor

BOLT John Shoalhaven Independents Group

BOYD Gillian Country Labor
CHEYNE Nina The Greens
CLAPHAM Jennifer Country Labor
COLLINS Janelle Independent
CONDIE Katrina Independent
DANSER Julie The Greens
DAVIS Michael Independent

FERNIE Anthony Shoalhaven Independents Group

FINDLEY Kiah The Greens

FRENCH Graham Shoalhaven Independents Group

GAFFEY Peter Shoalhaven Independents Group

GARTNER Kaye The Greens
GASH Jo Independent
GLYDE John Country Labor

GUILE Andrew Shoalhaven Independents Group HARRIS Cassandra Shoalhaven Independents Group

HIBBERD Michael The Greens

HUSTED Veronica Shoalhaven Independents Group

JAMES-WADE Rosie The Greens
KEARNEY Lynne Independent
KENNEDY Wayne Independent

KITCHENER Mark Shoalhaven Independents Group

KOWALSKI Judy

LEVETT John

The Greens

MAIRINGER Lorraine

MARSHALL Tom

Independent

McCAFFERY Barry

Independent

McCRUDDEN Jim Shoalhaven Independents Group

MILLER Amanda Independent

PAKES Mitchell Shoalhaven Independents Group

PARKYN Jennifer The Greens

PROUDFOOT Bob Shoalhaven Independents Group

ROBERTS Glenn Independent
ROSS Alex Independent
SHAPIRA Deborah Country Labor
SMITH Fran Country Labor
STEPHENSON Kim The Greens
TALBOT Rhiannon Country Labor
TRIBE Jemma Independent

WALSH-HARRIS Maree Shoalhaven Independents Group WATSON Greg Shoalhaven Independents Group

WELLS John Independent
WHITE Patricia Independent
WILD Gail The Greens
WILLIAMS Dennis Independent
WILLOUGHBY Daniel Independent

Singleton Council Report



Election Summary

Poll declared by Monday, 19 September 2016

Mayoral election, successful candidate

Mayor Name Party

MOORE Sue Independent

Councillor elections, successful candidates

Councillor Name Party

ADAMTHWAITE Godfrey Independent
GEORGE Sue Independent
JARRETT Tony Country Labor
JENKINS Hollee Independent
LUKEMAN Sarah Independent

MARTIN John -

McNAMARA Tony Independent

SCOTT Val

THOMPSON Danny Independent

Enrolment

Total Electors16,070Residential Roll16,047Non-residential Roll23

Participation and Informality

Formal Votes 12,180
Participation Rate 81.5%
Informal Votes 876
Total Votes 13,056
Informality Rate 6.7%

Apparent Failure to Vote Notices

Notices Issued 2,302

Election Costs

Total cost of the Singleton Council 2016 Election

\$120,533.00

Cost per elector

\$7.50

NSWEC Website

There were 1,324 unique visitors to the Singleton Council election web page.

Braille Ballot Papers

No Braille Ballot Papers were requested or printed.

Returning Officer

Vija Graham

Returning Officer's Office

Singleton Region Returning Officer's Office Shop 23, 159 John Street Singleton NSW 2330

Councils in Region

Cessnock City Council, Singleton Council

Staffing

Office Assistants	50
Senior Office Assistants	7
Polling Place Managers	11
Deputy Polling Place Managers	1
Declaration Vote Issuing Officers	2
Election Officials	22
Total Staff	93

Polling Places

Pre-poll centres	3
Declared Institutions	3
Election Day Polling Places	12

Pre-poll centre locations

Branxton Community Hall Singleton Region Returning Officer's Office Sydney Town Hall

Advertising

Statutory Campaign

The Council requested that the statutory advertisements be placed in the following press: Branxton Vineyard News
Hunter Valley News
Singleton Argus

Candidates

Nominations Withdrawn

No councillor nominations were withdrawn.

Names of all candidates

Mayoral Candidates Party

MARTIN John Independent McNAMARA Tony Independent MOORE Sue Independent

Councillor Candidates Party

ADAMTHWAITE Godfrey Independent GEORGE Sue Independent

GILES Chris -HARRISON Tim -

JARRETT Tony Country Labor
JENKINS Hollee Independent
LUKEMAN Sarah Independent

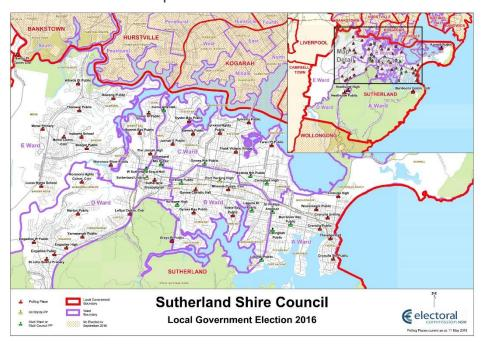
MARTIN John -

McNAMARA Tony Independent

SCOTT Val -

THOMPSON Danny Independent

Sutherland Shire Council Report



Election Summary

Poll declared by Saturday, 17 September 2016

Councillor elections, successful candidates

Councillor Name	Party

Sutherland Ward A

FORSHAW Michael Labor
PROVAN Carol Liberal
SIMONE Marie Liberal

Sutherland Ward B

BOYD Jack Labor COLLIER Barry Labor JOHNS Kent Liberal

Sutherland Ward C

CROUCHER Tom Liberal NICHOLLS Daniel Liberal PLIBERSEK Ray Labor

Sutherland Ward D

McLEAN Greg Labor
PESCE Carmelo Liberal
STEINWALL Diedree Labor

Sutherland Ward E

RIAD John Liberal SCAYSBROOK Peter Labor

SIMPSON Steve Independent

Enrolment

Total Electors	165,574
Residential Roll	165,572
Non-residential Roll	2

Participation and Informality

Formal Votes 128,688
Participation Rate 82.1%
Informal Votes 5,901
Total Votes 134,589
Informality Rate 4.4%

Apparent Failure to Vote Notices

Notices Issued 22,307

Election Costs

Total cost of the Sutherland Shire Council 2016 Election

\$983,793.00

Cost per elector

\$5.94

NSWEC Website

There were 16,831 unique visitors to the Sutherland Shire Council election web page.

Braille Ballot Papers

No Braille Ballot Papers were requested or printed.

Returning Officer

Paul Wilcock

Returning Officer's Office

Sutherland Returning Officer's Office Level 2, Kirkby House 33-35 Belmont Street Sutherland NSW 2232

Councils in Region

Sutherland Shire Council

Staffing

Office Assistants 50
Senior Office Assistants 6
Polling Place Managers 59
Deputy Polling Place Managers 29
Declaration Vote Issuing Officers 32
Election Officials 266
Total Staff 442

Polling Places

Pre-poll centres 5
Declared Institutions 24
Election Day Polling Places 60

Pre-poll centre locations

Cronulla Central

Miranda Community Centre

Sutherland Entertainment Centre Independent Rainbow Room

Sutherland Returning Officer's Office

Sydney Town Hall

Advertising

Statutory Campaign

The Council requested that the statutory advertisements be placed in the following press: Sutherland Shire Leader

Candidates

Nominations Withdrawn

No councillor nominations were withdrawn.

Names of all candidates

Councillor Candidates Party **ALLEN Jaimie** Liberal Independent ATHERTON Stephen **ATKINS David** Labor ATTFIELD Sarah The Greens **BOYD Jack** Labor **CHURCHLAND Donna** Labor **COLLIER Barry** Labor **COOK Tracy** Liberal The Greens **CRAIG-LEES Margaret CROUCHER Tom** Liberal **DOIG Jonathan** The Greens **EGAN Mat** Independent Liberal **ERCEG Jelena EWER Gavin** Labor **FORSHAW Michael** Labor Independent

GREEN Helen HOLT Rhonda Liberal **HUNT Nathan** The Greens **JOHNS Kent** Liberal **LAVERTY Meredith** Liberal **LOZELL** Diana Labor McLEAN Greg Labor McMAHON Alex Labor **MEDWAY Michael** Liberal MILLER Mikaelee Labor **MORAN John** Labor **NICHOLLS Daniel** Liberal

PESCE Carmelo Liberal **PLIBERSEK Ray** Labor **PROVAN Carol** Liberal **RIAD John** Liberal **RYAN Colin** The Greens SCAYSBROOK Peter Labor **SCHRAFFT Mike** Liberal SIMONE Marie Liberal SIMPSON Steve Independent

SMITH Russell Independent
SPILSTEAD John Labor
STEINWALL Diedree Labor

TOWELL Benjamin Independent
TOWELL Peter Independent
VERSI Matthew Liberal
WAIZER Naomi The Greens

Council of the City of Sydney Report



Election Summary

Poll declared by Saturday, 17 September 2016

Mayoral election, successful candidate

Mayor Name Party

MOORE Clover Clover Moore Independent Team

Councillor elections, successful candidates

Councillor Name Party
CHUNG Craig Liberal
FORSTER Christine Liberal

KOK Robert Clover Moore Independent Team MILLER Jess Clover Moore Independent Team PHELPS Kerryn Clover Moore Independent Team

SCOTT Linda Labor

SCULLY Jess Clover Moore Independent Team
THALIS Philip Clover Moore Independent Team
VITHOULKAS Angela Sydney Matters Independent Team

Enrolment

Total Electors141,369Residential Roll118,398Non-residential Roll22,972

Participation and Informality

Formal Votes	82,332
Participation Rate	61.5%
Informal Votes	2,523
Total Votes	84,855
Informality Rate	3.0%

Apparent Failure to Vote Notices

Notices Issued 41,179

Election Costs

Total cost of the Council of the City of Sydney 2016 Election

\$985,677.00

Cost per elector

\$6.97

NSWEC Website

There were 14,175 unique visitors to the Council of the City of Sydney election web page.

Braille Ballot Papers

Two Braille Ballot Papers were requested and printed

Returning Officer

Patricia Lewis

Returning Officer's Office

Sydney Returning Officer's Office Level 1, 189 Kent Street Sydney NSW 2000

Councils in Region

Council of the City of Sydney

Staffing

Total Staff	493
Election Officials	210
Declaration Vote Issuing Officers	119
Deputy Polling Place Managers	24
Polling Place Managers	37
Senior Office Assistants	10
Office Assistants	93

Polling Places

Pre-poll centres	4
Declared Institutions	13
Election Day Polling Places	39

Pre-poll centre locations

Redfern Town Hall

St Barnabas Church Broadway Sydney Returning Officer's Office

Sydney Town Hall

Advertising

Statutory Campaign

The Council requested that the statutory advertisements be placed in the following press:

City News

Daily Telegraph
Inner West Courier
Southern Courier
Sydney Central Courier
Sydney Morning Herald
Wentworth Courier

Candidates

Nominations Withdrawn

No councillor nominations were withdrawn.

Names of all candidates

Mayoral Candidates Party
FORSTER Christine Liberal
JOHNSTON Lindsay The Greens

SCOTT Linda Labor

VITHOULKAS Angela Sydney Matters Independent Team

Councillor Candidates Party

ALCORSO Caroline The Greens
BARTELS Adrian Liberal

BEECHE Mat Sydney Matters Independent Team

BRECHT Graham Labor
BRENTIN Chris The Greens
BRIERLEY NEWTON De The Greens
BRIGHAM Carrington Liberal
CHUNG Craig Liberal

CHUNG Lorraine Sydney Matters Independent Team

DIWAN Divya Liberal FORSTER Christine Liberal GANNON Lyndon Liberal GLASHEEN David Liberal

HARVIE Margaret Sydney Matters Independent Team

INGRAM Norma Labor
JARRETT Shauna Liberal
JENKINS Darren Labor
JOHNSTON Lindsay The Greens

KOK Robert Clover Moore Independent Team LEZER Catherine Clover Moore Independent Team

LIU Erica Independent

MANDLA Edward Sydney Matters Independent Team MILLER Jess Clover Moore Independent Team

MINTON Damien Labor

MOORE Clover Clover Moore Independent Team

PATTERSON Dominic Liberal

PHELPS Kerryn Clover Moore Independent Team

PSOMOTRAGOS Ariane Labor REBEIRO Holly Labor ROBERTS Ian Labor SCOTT Linda Labor

SCULLY Jess Clover Moore Independent Team

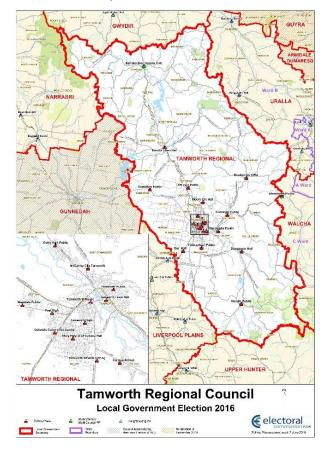
SMITH Mark The Greens

THALIS Philip Clover Moore Independent Team
VESPA Maurizio Sydney Matters Independent Team
VITHOULKAS Angela Sydney Matters Independent Team

YEE Jonathan Labor

ZOU Grace Sydney Matters Independent Team

Tamworth Regional Council Report



Election Summary

Poll declared by Monday, 19 September 2016

Councillor elections, successful candidates

Councillor Name	Party
BETTS Phil	-

IMPEY CharlesIndependentINGLIS GlennIndependentMAXWELL JimIndependentMURRAY ColIndependent

RODDA Mark -

TICKLE Helen Independent

WEBB Russell

WILSON Juanita Independent

Enrolment

Total Electors	43,329
Residential Roll	43,329
Non-residential Roll	0

Participation and Informality

Formal Votes	33,407
Participation Rate	83.9%
Informal Votes	2,785
Total Votes	36,192
Informality Rate	7.7%

Apparent Failure to Vote Notices

Notices Issued 5,351

Election Costs

Total cost of the Tamworth Regional Council 2016 Election

\$316,856.00

Cost per elector

\$7.31

NSWEC Website

There were 4,123 unique visitors to the Tamworth Regional Council election web page.

Braille Ballot Papers

No Braille Ballot Papers were requested or printed.

Returning Officer

Jodie McKenna

Returning Officer's Office

Tamworth Region Returning Officer's Office 498 Peel Street Tamworth NSW 2340

Councils in Region

Tamworth Regional Council, Uralla Shire Council, Walcha Council

Staffing

Office Assistants	62
Senior Office Assistants	4
Polling Place Managers	25
Deputy Polling Place Managers	2
Declaration Vote Issuing Officers	9
Election Officials	50
Total Staff	152

Polling Places

Pre-poll centres	5
Declared Institutions	12
Election Day Polling Places	26

Pre-poll centre locations

Sydney Town Hall

Tamworth Council Barraba Branch Office Tamworth Council Manilla Branch Office Tamworth Council Nundle Branch Office Tamworth Region Returning Officer's Office

Advertising

Statutory Campaign

The Council requested that the statutory advertisements be placed in the following press:

The Barraba Gazette The Manilla Express The Northern Daily Leader

Candidates

Nominations Withdrawn

Two councillor nominations were withdrawn.

Names of all candidates

Councillor Candidates Party
ACHURCH Chris BETTS Phil -

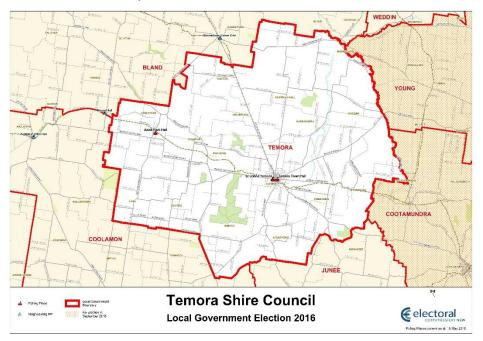
Independent **BROWN Andrew GRIFFITHS Gerry** Liberal **HANLON Mitchel** Liberal **IMPEY Charles** Independent **INGLIS Glenn** Independent Independent LINDSAY Warwick **MAXWELL Jim** Independent McKINNON David Independent Independent **MURRAY Col** Liberal O'BRIEN Noel **RODDA Mark**

TAIT Ray Independent TICKLE Helen Independent

TRELOAR James - WEBB Russell -

WILSON Juanita Independent WOODLEY Warren Independent

Temora Shire Council Report



Election Summary

Poll declared by Saturday, 17 September 2016

Councillor elections, successful candidates

Councillor Name	Party
FIRMAN Rick	_

JUDD Nigel Independent McLAREN Claire Independent

OLIVER Max REINHOLD Lindy SINCLAIR Graham SLEIGH Dennis -

SMITH Kenneth Independent

WIENCKE Dale -

Enrolment

Total Electors	4,607
Residential Roll	4,602
Non-residential Roll	5

Participation and Informality

Formal Votes 3,816
Participation Rate 85.1%
Informal Votes 100
Total Votes 3,916
Informality Rate 2.6%

Apparent Failure to Vote Notices

Notices Issued 463

Election Costs

Total cost of the Temora Shire Council 2016 Election

\$39,043.00

Cost per elector

\$8.47

NSWEC Website

There were 385 unique visitors to the Temora Shire Council election web page.

Braille Ballot Papers

No Braille Ballot Papers were requested or printed.

Returning Officer

Lee-Ann Armstrong

Returning Officer's Office

Temora Region Returning Officer's Office 232-234 Hoskins Street Temora NSW 2666

Councils in Region

Coolamon Shire Council, Junee Shire Council, Temora Shire Council

Staffing

Office Assistants	4
Senior Office Assistants	5
Polling Place Managers	3
Deputy Polling Place Managers	0
Declaration Vote Issuing Officers	1
Election Officials	6
Total Staff	19

Polling Places

Pre-poll centres	2
Declared Institutions	3
Election Day Polling Places	4

Pre-poll centre locations

Sydney Town Hall

Temora Region Returning Officer's Office

Advertising

Statutory Campaign

The Council requested that the statutory advertisements be placed in the following press: *The Temora Independent*

Candidates

Nominations Withdrawn

No councillor nominations were withdrawn.

Names of all candidates

Councillor Candidates Party

BROAD Irene Independent

BUCKLEY Les COLWILL Trevor FIRMAN Rick -

JUDD Nigel Independent LASDAUSKAS Chris Independent

McLAREN Claire OLIVER Max OTLEY Garath PAVELIC Jone REINHOLD Lindy -

ROBBINS Andrew Independent

SINCLAIR Graham - SLEIGH Dennis -

SMITH Kenneth Independent

WIENCKE Dale -

Tenterfield Shire Council Report



Election Summary

Poll declared by Saturday, 17 September 2016

Councillor elections, successful candidates

Councillor Name Party

Tenterfield Ward A

PETTY Peter -

VERRI Gary Independent

Tenterfield Ward B

MACNISH John Independent

PETRIE Bronwyn -

Tenterfield Ward C

MURRAY Brian Independent PETERS Thomas Independent

Tenterfield Ward D

FORBES Don Independent MARTIN John Independent

Tenterfield Ward E

PETRIE Michael Independent

SAUER Greg -

Referendum

"Do you favour the removal of the current ward based system so that all electors vote for all 10 Councillors that represent the Tenterfield Shire Council area?"

Referendum was declared not passed on 19 September 2016

Enrolment

Total Electors	4,952
Residential Roll	4,951
Non-residential Roll	1

Participation and Informality

Formal Votes	3,705
Participation Rate	79.5%
Informal Votes	170
Total Votes	3,875
Informality Rate	4.4%

Apparent Failure to Vote Notices

Notices Issued 812

Election Costs

Total cost of the Tenterfield Shire Council 2016 Election

\$51,922.00

Cost per elector

\$10.49

NSWEC Website

There were 499 unique visitors to the Tenterfield Shire Council election web page.

Braille Ballot Papers

No Braille Ballot Papers were requested or printed.

Returning Officer

Peter Dooley

Returning Officer's Office

Glen Innes Severn Region Returning Officer's Office Glen Innes Town Hall 265 Grey Street Glen Innes NSW 2370

Councils in Region

Glen Innes Severn Council, Inverell Shire Council, Tenterfield Shire Council

Staffing

Office Assistants	0
Senior Office Assistants	0
Polling Place Managers	9
Deputy Polling Place Managers	0
Declaration Vote Issuing Officers	2
Election Officials	13
Total Staff	24

Polling Places

Pre-poll centres 3
Declared Institutions 3
Election Day Polling Places 10

Pre-poll centre locations

Glen Innes Severn Region Returning Officer's Office Sydney Town Hall

Tenterfield Shire Council Independent Committee Room

Advertising

Statutory Campaign

The Council requested that the statutory advertisements be placed in the following press: Southern Downs Weekly Tenterfield Star

Candidates

Nominations Withdrawn

Two councillor nominations were withdrawn.

Names of all candidates

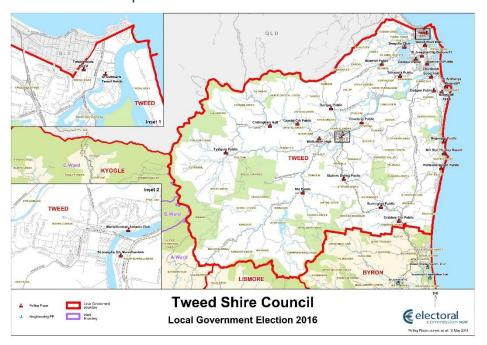
Councillor Candidates	Party
BANCROFT-STUART Roxanne	Independent
FORBES Don	Independent
HULL Toni	Independent
LAVENDER Clifford	Independent
MACNISH John	Independent
MARTIN John	Independent
MURRAY Brian	Independent
PETERS Thomas	Independent
PETRIE Bronwyn	-

PETRIE Michael Independent

PETTY Peter SAUER Greg SCHIFFMANN Carol -

VERRI Gary Independent
WALKER Robert Independent
WEST Lawrie Independent

Tweed Shire Council Report



Election Summary

The Tweed Council election was held on Saturday, 29 October 2016. The poll was declared by Friday, 4 November 2016.

Councillor elections, successful candidates

Councillor Name	Party
-----------------	-------

ALLSOP Pryce Independent
BYRNES Reece Country Labor
CHERRY Chris Independent
COOPER Ron Independent
MILNE Katie The Greens
OWEN James Liberal
POLGLASE Warren -

Referendum

"Do you support an increase in the number of Tweed Shire Councillors from seven (7) to nine (9)? If there is majority support for the proposal, the changes will take effect from the 2020 Local Government election."

Referendum was declared not passed on 4 November 2016

Enrolment

Total Electors	66,969
Residential Roll	66,956
Non-residential Roll	13

Participation and Informality

Formal Votes	47,497
Participation Rate	77.2%
Informal Votes	3,482
Total Votes	50,979
Informality Rate	6.8%

Apparent Failure to Vote Notices

Notices Issued 12,186

Election Costs

Total cost of the Tweed Shire Council 2016 Election

\$513,579.00

Cost per elector

\$7.67

Braille Ballot Papers

No Braille Ballot Papers were requested or printed.

Returning Officer

Pamela Costello

Returning Officer's Office

Tweed Returning Officer's Office 1/31 Machinery Drive
Tweed Heads South NSW 2486

Councils in Region

Tweed Shire Council

Staffing

Total Staff	226
Election Officials	91
Declaration Vote Issuing Officers	8
Deputy Polling Place Managers	6
Polling Place Managers	28
Senior Office Assistants	12
Office Assistants	81

Polling Places

Pre-poll centres	4
Declared Institutions	19
Election Day Polling Places	28

Pre-poll centre locations

Murwillumbah Civic and Cultural Centre St Cuthberts Anglican Church Hall NSW Electoral Commission Head Office Tweed Returning Officer's Office

Advertising

Statutory Campaign

The Council requested that the statutory advertisements be placed in the following press:

Daily News Tweed Link

Tweed Valley Weekly

Candidates

Nominations Withdrawn

No councillor nominations were withdrawn.

Names of all candidates

Councillor Candidates Party
ALLEN Weston -

ALLSOP Pryce Independent ANDREWS Dion Independent

ARNELL Loanne -

BAGNALL Gary Independent
BERRYMAN Wade Independent
BOURKE Suzi Independent
BOYD Julie Independent
BROWNJOHN Anni Independent

BUTTERWORTH Katherine BYRNE Carolyn -

BYRNES Reece Country Labor **CAMPBELL Bruce** Independent **CHERRY Chris** Independent Independent COOPER Ron **CURRAN Peter** Independent **DALE Steve** Independent DAS Mathuranatha Independent **DAWSON Sam** Independent **DEANE Stephanie** Independent **DOWNES Alan** Independent **DUDGEON** Ken Independent

ENSBEY Paul -

FELTON Garry Independent
GARDNER Joanna The Greens
GILBETT Wendy Independent
GITTUS Angela The Greens

GLADWIN Pete -

GOSEL Jeffrey Independent

HAWKEN Robert -

HAYES Jenny Independent
HEBBARD Margaret Independent
HENRY Jayne Independent
HIDDEN Michael The Greens
HOLDOM Dot Independent
HOLDOM Kim Independent
HORSCROFT Dudley Liberal

HUDSON SuzyIndependentJULIUS StevenIndependentKEATS WarrenIndependent

KLOOTS Paula -

LARKIN Bill Independent LAVERACK Raymond Independent **LEARMONTH Rob** Country Labor **LOGAN Russell Country Labor LONGLAND Barry** Independent MARSHALL Gavin Independent Independent **MASON Richard** Independent McINTOSH Shayne **McKENZIE James** Independent McKITTRICK Stephanie Independent McNAMARA Julie Independent McNAMARA Michael Independent Independent McNIVEN Craig **MEEVES Andrew** Independent **MILNE Katie** The Greens **NORRIS** Dave The Greens **OWEN James** Liberal **POLGLASE Warren**

REID Greg Independent ROBERTS Eddie Independent ROGERS Marie Country Labor

RYDER Samuel Liberal

Independent **SADDLER Brent** SHANNON Wendy Independent **SHARPLES Kaye** Independent **SHARPLES Terry** Independent Independent **SKINNER Kev SMITH Lindy** Independent Independent **TAFFE Matt UNWIN Jenny** Independent **WELSH Doreen** Independent WILLIS Ian The Greens WILSON Joel Independent

WORRAD Tony -

ZUSCHKE Toni Liberal

Upper Hunter Shire Council Report



Election Summary

Poll declared by Monday, 19 September 2016

Councillor elections, successful candidates

Councillor Name	Party
ABBOTT Sue	Independent
BEDGGOOD Wayne	Independent
BROWN Josh	Country Labor
BURNS James	Independent
CAMPBELL Ron	Independent
COLLISON Maurice	Independent
DRISCOLL Lorna	Independent
FISHER Kiwa	Independent
WATTS Lee	Independent

Referendum

"The Mayor of the Upper Hunter Shire is currently elected annually by the nine (9) Councillors. Do you want to change to the direct election of the Mayor by the voters of the Upper Hunter Shire, for a four (4) year term, with the number of Councillors (including the Mayor) remaining at nine (9)?"

Referendum was declared not passed on 19 September 2016

Enrolment

Total Electors	10,094
Residential Roll	10,093
Non-residential Roll	1

Participation and Informality

Formal Votes	7,925
Participation Rate	82.5%
Informal Votes	358
Total Votes	8,283
Informality Rate	4.3%

Apparent Failure to Vote Notices

Notices Issued 1,276

Election Costs

Total cost of the Upper Hunter Shire Council 2016 Election

\$86,487.00

Cost per elector

\$8.57

NSWEC Website

There were 919 unique visitors to the Upper Hunter Shire Council election web page.

Braille Ballot Papers

No Braille Ballot Papers were requested or printed.

Returning Officer

Kathy Kennedy

Returning Officer's Office

Muswellbrook Region Returning Officer's Office Shop 7, 88-96 Bridge Street Muswellbrook NSW 2333

Councils in Region

Liverpool Plains Shire Council, Muswellbrook Shire Council, Upper Hunter Shire Council

Staffing

Office Assistants	0
Senior Office Assistants	0
Polling Place Managers	9
Deputy Polling Place Managers	0
Declaration Vote Issuing Officers	1
Election Officials	20
Total Staff	30

Polling Places

Pre-poll centres 5
Declared Institutions 5
Election Day Polling Places 10

Pre-poll centre locations

Muswellbrook Region Returning Officer's Office Sydney Town Hall Upper Hunter Shire Council Administration Centre, Scone Upper Hunter Shire Council Offices, Merriwa Upper Hunter Shire Council Offices, Murrurundi

Advertising

Statutory Campaign

The Council requested that the statutory advertisements be placed in the following press: The Hunter Valley News
The Scone Advocate

Independent

Candidates

Nominations Withdrawn

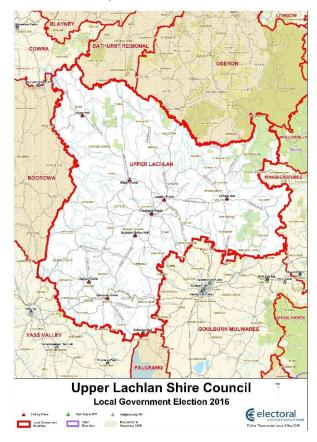
No councillor nominations were withdrawn.

Names of all candidates

WRIGHT Arthur

Councillor Candidates	Darty
Councillor Carididates	Party
ABBOTT Sue	Independent
BEDGGOOD Wayne	Independent
BROWN Josh	Country Labor
BURNS James	Independent
CAMPBELL Ron	Independent
COLLISON Maurice	Independent
DRISCOLL Lorna	Independent
FISHER Kiwa	Independent
GARMENT Liam	Independent
HAYDON Debra	Independent
PEEBLES Deirdre	Independent
WATTS Lee	Independent

Upper Lachlan Shire Council Report



Election Summary

Poll declared by Saturday, 17 September 2016

Councillor elections, successful candidates

Councillor Name	Party
CULHANE Paul	Independent
CUMMINS Ron	Independent
KENSIT Pam	Independent
McCORMACK Brian	Independent
O'BRIEN Darren	Independent
OPIE Richard	Independent
SEARL John	Independent
STAFFORD John	Independent
WHEELWRIGHT James	-

Enrolment

Total Electors	6,065
Residential Roll	6,062
Non-residential Roll	3

Participation and Informality

Formal Votes 4,859
Participation Rate 84.5%
Informal Votes 205
Total Votes 5,064
Informality Rate 4.0%

Apparent Failure to Vote Notices

Notices Issued 667

Election Costs

Total cost of the Upper Lachlan Shire Council 2016 Election

\$52,976.00

Cost per elector

\$8.73

NSWEC Website

There were 643 unique visitors to the Upper Lachlan Shire Council election web page.

Braille Ballot Papers

No Braille Ballot Papers were requested or printed.

Returning Officer

Warren Guyer

Returning Officer's Office

Yass Valley Region Returning Officer's Office 1411 Yass Valley Way Yass NSW 2582

Councils in Region

Goulburn Mulwaree Council, Upper Lachlan Shire Council, Yass Valley Council

Staffing

Office Assistants	0
Senior Office Assistants	0
Polling Place Managers	10
Deputy Polling Place Managers	0
Declaration Vote Issuing Officers	0
Election Officials	12
Total Staff	22

Polling Places

Pre-poll centres	3
Declared Institutions	3
Election Day Polling Places	11

Pre-poll centre locations

Sydney Town Hall Upper Lachlan Shire Council, Crookwell Administration Office Yass Valley Region Returning Officer's Office

Advertising

Statutory Campaign

The Council requested that the statutory advertisements be placed in the following press: *Crookwell Gazette*

Candidates

Nominations Withdrawn

No councillor nominations were withdrawn.

Names of all candidates

Councillor Candidates	Party
BARLOW Malcolm	Independent
CULHANE Paul	Independent
CUMMINS Ron	Independent
ELLIS Sue	Independent
KENSIT Pam	Independent

MAYOH Mick -

McCORMACK Brian Independent
O'BRIEN Darren Independent
OPIE Richard Independent
SEARL John Independent
STAFFORD John Independent

WHEELWRIGHT James -

Uralla Shire Council Report



Election Summary

Poll declared by Monday, 19 September 2016

Mayoral election, successful candidate

Mayor Name Party

PEARCE Michael Independent

Councillor elections, successful candidates

Councillor Name Party

Uralla Ward A

BELL Robert Independent

STRUTT Isabel

TOOMEY Tara Independent WARD Kevin Independent

Uralla Ward B

CROUCH Bob Independent DUSTING Mark Independent

LEDGER Natasha

SAMPSON Levi Independent

Enrolment

Total Electors	4,575
Residential Roll	4,573
Non-residential Roll	2

Participation and Informality

Formal Votes 3,427
Participation Rate 80.4%
Informal Votes 234
Total Votes 3,661
Informality Rate 6.4%

Apparent Failure to Vote Notices

Notices Issued 728

Election Costs

Total cost of the Uralla Shire Council 2016 Election

\$37,178.00

Cost per elector

\$8.34

NSWEC Website

There were 1,016 unique visitors to the Uralla Shire Council election web page.

Braille Ballot Papers

No Braille Ballot Papers were requested or printed.

Returning Officer

Jodie McKenna

Returning Officer's Office

Tamworth Region Returning Officer's Office 498 Peel Street Tamworth NSW 2340

Councils in Region

Tamworth Regional Council, Uralla Shire Council, Walcha Council

Staffing

Office Assistants	0
Senior Office Assistants	0
Polling Place Managers	6
Deputy Polling Place Managers	0
Declaration Vote Issuing Officers	0
Election Officials	9
Total Staff	15

Polling Places

Pre-poll centres 3
Declared Institutions 2
Election Day Polling Places 7

Pre-poll centre locations

Sydney Town Hall

Tamworth Region Returning Officer's Office

Uralla Community Centre

Advertising

Statutory Campaign

The Council requested that the statutory advertisements be placed in the following press: Armidale Express
Armidale Express Extra
Inverell Times

Candidates

Nominations Withdrawn

No councillor nominations were withdrawn.

Names of all candidates

Mayoral Candidates Party

CROUCH Bob Independent

LEDGER Natasha -

O'CONNOR Tom Independent

PEARCE Michael - STRUTT Isabel -

Councillor Candidates Party

ANDREWS Bill Independent
BAMBERRY Sandra Independent
BELL Robert Independent

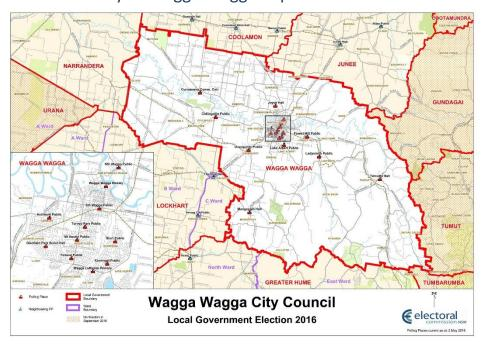
COOPER Leanne - CROFT Richard -

CROUCH Bob Independent
DUSTING Mark Independent
LEDGER Natasha Independent
PEARCE Michael Independent
PULKKINEN Deb Independent
SAMPSON Levi Independent

STRUTT Isabel -

TOOMEY Tara Independent WARD Kevin Independent WELBOURN Michael Independent

The Council of the City of Wagga Wagga Report



Election Summary

Poll declared by Monday, 19 September 2016

Councillor elections, successful candidates

Councillor Name	Party
BRAID Yvonne	Independent
CONKEY Greg	Independent
FUNNELL Paul	Independent
HAYES Dan	Country Labor
KEENAN Vanessa	Country Labor
KENDALL Rod	Independent
KOSCHEL Tim	Independent
PASCOE Kerry	Independent
TOUT Dallas	Independent

Enrolment

Total Electors	44,131
Residential Roll	44,130
Non-residential Roll	1

Participation and Informality

Formal Votes	33,359
Participation Rate	81.0%
Informal Votes	2,186
Total Votes	35,545
Informality Rate	6.1%

Apparent Failure to Vote Notices

Notices Issued 6,548

Election Costs

Total cost of the The Council of the City of Wagga Wagga 2016 Election

\$318,991.00

Cost per elector

\$7.23

NSWEC Website

There were 2,256 unique visitors to the The Council of the City of Wagga Wagga election web page.

Braille Ballot Papers

One braille ballot paper was requested and printed

Returning Officer

Marian Coombs

Returning Officer's Office

Wagga Wagga Region Returning Officer's Office Ground Floor, Suites 1 & 2 63-65 Johnston Street Wagga Wagga NSW 2650

Councils in Region

Lockhart Shire Council, The Council of the City of Wagga Wagga

Staffing

Office Assistants	33
Senior Office Assistants	4
Polling Place Managers	20
Deputy Polling Place Managers	3
Declaration Vote Issuing Officers	9
Election Officials	61
Total Staff	130

Polling Places

Pre-poll centres	2
Declared Institutions	8
Election Day Polling Places	21

Pre-poll centre locations

Sydney Town Hall

Wagga Wagga Region Returning Officer's Office

Advertising

Statutory Campaign

The Council requested that the statutory advertisements be placed in the following press:

The Leader

Wagga Daily Advertiser

Candidates

Nominations Withdrawn

No councillor nominations were withdrawn.

Names of all candidates

Councillor Candidates Party

ARGUS Donna Independent
BAYLES Michael The Greens
BRAID Yvonne Independent
BRAY Michelle Independent
BRIGHT Leila Independent
BROWN Alan Independent

CAMPBELL Jenni -

Independent **COLEMAN Belinda** Independent **CONKEY Greg DALE Peter** Independent **EGAN Jack** Independent **ELLIS Leah** Country Labor **EYLES Simone** Independent **FLACK Denise** Independent **FOLEY Richard** Independent **FUNNELL Paul** Independent Independent **GAVEL Tina GOODLASS Ray** The Greens **GRANT Brett** Independent

HALL Atlanta -

HALLIBURTON James Country Labor
HAYES Dan Country Labor
HENDERSON Mick Independent

HRIBAR Myriam -

HUGHES Jean Australia First Party Country Labor **KEENAN Vanessa KENDALL** Rod Independent **KIDSON Mary** Independent KIRK Robyn Independent Independent **KOSCHEL Tim** LIESCHKE Simone Independent **MERLINO David** Independent

MILLER Bianca - MILLER Kerri-Anne -

MURRAY Patricia Independent
PACKER Greg Independent
PASCOE Kerry Independent
POYNTER Kevin The Greens

PRANGNELL Ros -

RUSH Emma The Greens
SAAB Bethany Country Labor

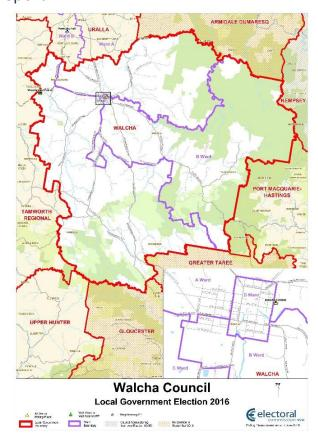
SCHINEANU Andreia -

SHARP Chris Australia First Party
SHARP Lorraine Australia First Party

SHEATHER Tim Independent
TEMPLETON Peter Independent
TINKLER Jacquie The Greens
TOUT Dallas Independent
WAIT Steven Independent
WATSON Paul Independent
WILLIAMS Anabel Independent

WILLIAMS Jean Australia First Party
WILLIAMS Robbie Australia First Party

Walcha Council Report



Election Summary

Poll declared by Monday, 19 September 2016

Councillor elections, successful candidates

Councillor Name	Party
-----------------	-------

Walcha Ward A

BLOMFIELD Peter Independent

WELLINGS Rachael -

Walcha Ward B

LYON Clint - NOAKES Eric -

Walcha Ward C

KEALEY Jennifer -KERMODE Scott -

Walcha Ward D

FERRIER Kevin -HEAZLETT Bill -

Enrolment

Total Electors	2,296
Residential Roll	2,296
Non-residential Roll	0

Participation and Informality

Formal Votes 1,922
Participation Rate 85.3%
Informal Votes 28
Total Votes 1,950
Informality Rate 1.4%

Apparent Failure to Vote Notices

Notices Issued 249

Election Costs

Total cost of the Walcha Council 2016 Election

\$17,579.00

Cost per elector

\$7.66

NSWEC Website

There were 336 unique visitors to the Walcha Council election web page.

Braille Ballot Papers

No Braille Ballot Papers were requested or printed.

Returning Officer

Jodie McKenna

Returning Officer's Office

Tamworth Region Returning Officer's Office 498 Peel Street Tamworth NSW 2340

Councils in Region

Tamworth Regional Council, Uralla Shire Council, Walcha Council

Staffing

Office Assistants	0
Senior Office Assistants	0
Polling Place Managers	2
Deputy Polling Place Managers	0
Declaration Vote Issuing Officers	1
Election Officials	3
Total Staff	6

Polling Places

Pre-poll centres 2
Declared Institutions 2
Election Day Polling Places 3

Pre-poll centre locations

Sydney Town Hall

Tamworth Region Returning Officer's Office

Walcha Shire Council Chambers

Advertising

Statutory Campaign

The Council requested that the statutory advertisements be placed in the following press: Apsley Advocate

The Walcha News

Candidates

Nominations Withdrawn

No councillor nominations were withdrawn.

Names of all candidates

Councillor Candidates Party
BLOMFIELD Peter -

BLOMFIELD Rob Independent

FERRIER Kevin GARRAD Donna HEAZLETT Bill KEALEY Jennifer KERMODE Scott -

LEVINGSTON Lloyd Independent

LYON Clint McCOY Steve NOAKES Eric SPRY Barry WELLINGS Rachael -

Walgett Shire Council Report



Election Summary

Poll declared by Monday, 19 September 2016

Councillor elections, successful candidates

Councillor Name	Party
CAMERON Tanya	-
KEIR Jane	-
MARTINEZ Manuel	-

MURRAY Bill Independent

SMITH Kelly TAYLOR Michael TURNBULL Robbie WALFORD Laurence WOODCOCK Ian -

Enrolment

Total Electors	3,940
Residential Roll	3,938
Non-residential Roll	2

Participation and Informality

Formal Votes	2,424
Participation Rate	65.3%
Informal Votes	110
Total Votes	2,534
Informality Rate	4.3%

Apparent Failure to Vote Notices

Notices Issued 1,085

Election Costs

Total cost of the Walgett Shire Council 2016 Election

\$36,128.00

Cost per elector

\$9.17

NSWEC Website

There were 267 unique visitors to the Walgett Shire Council election web page.

Braille Ballot Papers

No Braille Ballot Papers were requested or printed.

Returning Officer

Prudence Knight

Returning Officer's Office

Narrabri Region Returning Officer's Office Exhibition Room, The Crossing Theatre 117 Tibbereena Street Narrabri NSW 2390

Councils in Region

Narrabri Shire Council, Walgett Shire Council

Staffing

Total Staff	12
Election Officials	6
Declaration Vote Issuing Officers	1
Deputy Polling Place Managers	0
Polling Place Managers	5
Senior Office Assistants	0
Office Assistants	0

Polling Places

Pre-poll centres	3
Declared Institutions	3
Election Day Polling Places	6

Pre-poll centre locations

Narrabri Region Returning Officer's Office Sydney Town Hall Walgett Council Administration Office

Advertising

Statutory Campaign

The Council requested that the statutory advertisements be placed in the following press: *The Spectator*

Candidates

Nominations Withdrawn

No councillor nominations were withdrawn.

Names of all candidates

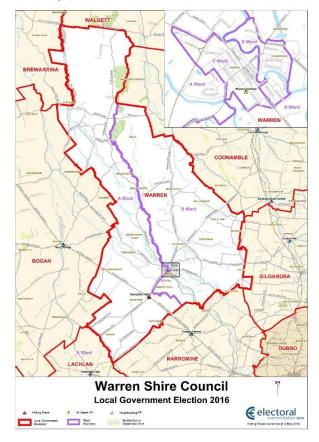
Councillor Candidates	Party
ARVIDSON John	Independent
CAMERON Tanya	-
000000	

COOPER Darryl KEIR Jane LANE David MARTINEZ Manuel -

MURRAY Bill Independent

SMITH Kelly TAYLOR Michael TURNBULL Robbie WALFORD Laurence WOODCOCK Ian -

Warren Shire Council Report



Election Summary

Poll declared by Saturday, 17 September 2016

Councillor elections, successful candidates

Councillor Name Party

Warren Ward A

DERRETT Sarah Independent

DRUCE Heather - SERDITY Pauline -

Warren Ward B

BEACH Mark - QUIGLEY Milton -

WILSON Rex Independent

Warren Ward C

HIGGINS Ron Independent TAYLOR Kevin Independent

WALKER Katrina -

Warren Ward D

BREWER Andrew Independent

IRVING Karlene -

WILLIAMSON Brett Independent

Enrolment

Total Electors	2,065
Residential Roll	2,065
Non-residential Roll	0

Participation and Informality

Formal Votes 1,080
Participation Rate 71.5%
Informal Votes 9
Total Votes 1,089
Informality Rate 0.8%

Apparent Failure to Vote Notices

Notices Issued 347

Election Costs

Total cost of the Warren Shire Council 2016 Election

\$14,400.00

Cost per elector

\$6.97

NSWEC Website

There were 402 unique visitors to the Warren Shire Council election web page.

Braille Ballot Papers

No Braille Ballot Papers were requested or printed.

Returning Officer

Fiona Prentice

Returning Officer's Office

Narromine Region Returning Officer's Office Narromine Shire Council Customer Service and Payments Centre 118-120 Dandaloo Street Narromine NSW 2821

Councils in Region

Bogan Shire Council, Narromine Shire Council, Warren Shire Council

Staffing

Office Assistants	0
Senior Office Assistants	0
Polling Place Managers	2
Deputy Polling Place Managers	0
Declaration Vote Issuing Officers	0
Election Officials	3
Total Staff	5

Polling Places

Pre-poll centres 3
Declared Institutions 1
Election Day Polling Places 3

Pre-poll centre locations

Narromine Region Returning Officer's Office Sydney Town Hall Warren Shire Council Offices

Advertising

Statutory Campaign

The Council requested that the statutory advertisements be placed in the following press: Warren Weekly

Candidates

Nominations Withdrawn

No councillor nominations were withdrawn.

Names of all candidates

Councillor	· Candidates	Party
------------	--------------	-------

AZAR Richard Independent

BEACH Mark -BRENNAN Christopher -

BRENNAN Nick Independent
BREWER Andrew Independent
DERRETT Sarah Independent

DRUCE Heather -

HIGGINS Ron Independent

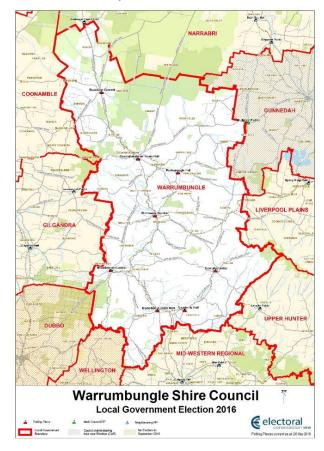
IRVING Karlene QUIGLEY Milton SERDITY Pauline -

TAYLOR Kevin Independent VAN LUBECK Tony Independent

WALKER Katrina

WILLIAMSON Brett Independent WILSON Rex Independent

Warrumbungle Shire Council Report



Election Summary

Poll declared by Tuesday, 20 September 2016

Councillor elections, successful candidates

Councillor Name	Party
BRADY Kodi	Independent
CAPEL Anne-Louise	Independent
CLANCY Fred	Independent
DOOLAN Ambrose	-
HIII Wandy	

HILL Wendy IANNUZZI Aniello LEWIS Ray SHINTON Peter TODD Denis -

Enrolment

Total Electors	7,125
Residential Roll	7,125
Non-residential Roll	0

Participation and Informality

Formal Votes	5,460
Participation Rate	82.7%
Informal Votes	307
Total Votes	5,767
Informality Rate	5.3%

Apparent Failure to Vote Notices

Notices Issued 926

Election Costs

Total cost of the Warrumbungle Shire Council 2016 Election

\$71,798.00

Cost per elector

\$10.08

NSWEC Website

There were 506 unique visitors to the Warrumbungle Shire Council election web page.

Braille Ballot Papers

No Braille Ballot Papers were requested or printed.

Returning Officer

Helen Murray

Returning Officer's Office

Gilgandra Region Returning Officer's Office 72 Miller Street Gilgandra NSW 2827

Councils in Region

Coonamble Shire Council, Gilgandra Shire Council, Warrumbungle Shire Council

Staffing

Office Assistants	0
Senior Office Assistants	0
Polling Place Managers	9
Deputy Polling Place Managers	0
Declaration Vote Issuing Officers	0
Election Officials	11
Total Staff	20

Polling Places

Pre-poll centres 4
Declared Institutions 7
Election Day Polling Places 10

Pre-poll centre locations

Gilgandra Region Returning Officer's Office

Sydney Town Hall

Warrumbungle Shire Council Office, Coolah

Warrumbungle Shire Council Office, Coonabarabran

Advertising

Statutory Campaign

The Council requested that the statutory advertisements be placed in the following press:

Binnaway Bush Telegraph

Coolah Diary

Coonabarabran Times

Dunedoo Diary

Mendooran Lions Pride

Candidates

Nominations Withdrawn

No councillor nominations were withdrawn.

Names of all candidates

Councillor Candidates Party
ANDREWS Gary -

BRADY Kodi Independent
BURTON Donna Independent
CAPEL Anne-Louise Independent
CLANCY Fred Independent

COE Murray

COLLEY Peter Independent

DOOLAN Ambrose -HILL Wendy -HUNTER Nicole -

HUTCHINSON Quinten Independent

IANNUZZI Aniello

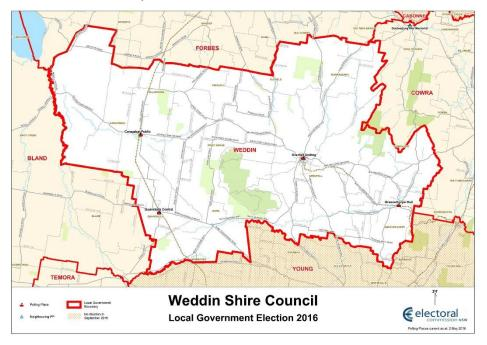
JOHNSTON Philip Independent

LEWIS Ray - SHINTON Peter -

SULLIVAN Ron Independent

TODD Denis -

Weddin Shire Council Report



Election Summary

Poll declared by Saturday, 17 September 2016

Councillor elections, successful candidates

Councillor Name	Party
BEMBRICK Craig	-
BEST Paul	Independent
BROWN Carly	Independent
DIPROSE Phillip	Independent
LIEBICH Mark	-
McKELLAR Stuart	Independent
NIVEN John	-
O'BYRNE Stephen	Independent
PARLETT Jan	Independent

Enrolment

Total Electors	2,818
Residential Roll	2,818
Non-residential Roll	0

Participation and Informality

Formal Votes	2,248
Participation Rate	81.8%
Informal Votes	46
Total Votes	2,294
Informality Rate	2.0%

Apparent Failure to Vote Notices

Notices Issued 356

Election Costs

Total cost of the Weddin Shire Council 2016 Election

\$27,334.00

Cost per elector

\$9.70

NSWEC Website

There were 277 unique visitors to the Weddin Shire Council election web page.

Braille Ballot Papers

No Braille Ballot Papers were requested or printed.

Returning Officer

Ross Baker

Returning Officer's Office

Cowra Region Returning Officer's Office 137 Kendal Street Cowra NSW 2794

Councils in Region

Bland Shire Council, Cowra Shire Council, Weddin Shire Council

Staffing

Office Assistants	0
Senior Office Assistants	0
Polling Place Managers	4
Deputy Polling Place Managers	0
Declaration Vote Issuing Officers	0
Election Officials	6
Total Staff	10

Polling Places

Pre-poll centres	3
Declared Institutions	1
Election Day Polling Places	5

Pre-poll centre locations

Cowra Region Returning Officer's Office Sydney Town Hall Weddin Shire Council Office

Advertising

Statutory Campaign

The Council requested that the statutory advertisements be placed in the following press: The Grenfell Record

Candidates

Nominations Withdrawn

No councillor nominations were withdrawn.

Names of all candidates

Councillor Candidates Party
BEMBRICK Craig -

BEST Paul Independent

BRANDT Noelene -

BROWN Carly Independent
DIPROSE Phillip Independent
GRIFFITHS Alan Independent

HUGHES Nevin -LIEBICH Mark -

McKELLAR Stuart Independent

NIVEN John -

O'BYRNE Stephen Independent
PARLETT Jan Independent
SIMPSON Maurice Independent
TREGENZA Pauline Independent

Wentworth Shire Council Report



Election Summary

Poll declared by Tuesday, 20 September 2016

Councillor elections, successful candidates

Councillor Name	Party
ELSTONE Tim	Independent
EVANS Greg	-
HEDERICS Melisa	Independent
HEYWOOD Steve	Independent
MACALLISTER Jane	Independent
McKINNON Don	Independent
NICHOLS Susan	Independent
NUNAN Peter	Independent
WHEELDON BIII	-

Enrolment

Total Electors	4,054	
Residential Roll	4,042	
Non-residential Roll	12	

Participation and Informality

Formal Votes	2,943
Participation Rate	77.9%
Informal Votes	135
Total Votes	3,078
Informality Rate	4.4%

Apparent Failure to Vote Notices

Notices Issued 727

Election Costs

Total cost of the Wentworth Shire Council 2016 Election

\$42,847.00

Cost per elector

\$10.57

NSWEC Website

There were 843 unique visitors to the Wentworth Shire Council election web page.

Braille Ballot Papers

No Braille Ballot Papers were requested or printed.

Returning Officer

Peter Birnie

Returning Officer's Office

Balranald Region Returning Officer's Office CWA Hall 120 Market Street

Balranald NSW 2715

Councils in Region

Balranald Shire Council, Hay Shire Council, Wentworth Shire Council

Staffing

0
0
5
0
0
7
12

Polling Places

Pre-poll centres 3
Declared Institutions 2
Election Day Polling Places 6

Pre-poll centre locations

Balranald Region Returning Officer's Office

Sydney Town Hall

Wentworth Council Independent Customer Service Office

Advertising

Statutory Campaign

The Council requested that the statutory advertisements be placed in the following press: Mildura Weekly
New South Western Standard
Sunraysia Daily

Candidates

Nominations Withdrawn

No councillor nominations were withdrawn.

Names of all candidates

Councillor Candidates Party

ELSTONE Tim Independent

EVANS Greg -

HEDERICS Melisa Independent **HEYWOOD Steve** Independent Independent MACALLISTER Jane McKINNON Don Independent McKINNON Robbie Independent **NICHOLS Susan** Independent Independent **NUNAN Peter** Independent **POUND Noel**

TUNKIN David - WHEELDON Bill -

Wingecarribee Shire Council Report



Election Summary

Poll declared by Monday, 19 September 2016

Councillor elections, successful candidates

Councillor Name	Party
ANDREWS Grahame	Independent
GAIR Duncan	Independent
HALSTEAD Ken	Independent
MARKWART Gordon	The Greens
McLAUGHLIN Graham	Labor
NELSON Peter	Independent
SCANDRETT lan	Independent
TURLAND Garry	Independent
WHIPPER Larry	Independent

Enrolment

Total Electors	36,813
Residential Roll	36,807
Non-residential Roll	6

Participation and Informality

Formal Votes	27,699
Participation Rate	80.8%
Informal Votes	1,850
Total Votes	29,549
Informality Rate	6.3%

Apparent Failure to Vote Notices

Notices Issued 5,383

Election Costs

Total cost of the Wingecarribee Shire Council 2016 Election

\$263,011.00

Cost per elector

\$7.14

NSWEC Website

There were 5,165 unique visitors to the Wingecarribee Shire Council election web page.

Braille Ballot Papers

No Braille Ballot Papers were requested or printed.

Returning Officer

Rebecca Harmer

Returning Officer's Office

Wingecarribee Returning Officer's Office Unit 15, Sherwood Village Sherwood Avenue Bowral NSW 2576

Councils in Region

Wingecarribee Shire Council

Staffing

Office Assistants	22
Senior Office Assistants	5
Polling Place Managers	17
Deputy Polling Place Managers	3
Declaration Vote Issuing Officers	7
Election Officials	47
Total Staff	101

Polling Places

Pre-poll centres	3
Declared Institutions	7
Election Day Polling Places	18

Pre-poll centre locations

Moss Vale Council Theatrette

Sydney Town Hall

Wingecarribee Returning Officer's Office

Advertising

Statutory Campaign

The Council requested that the statutory advertisements be placed in the following press: Southern Highland News

Candidates

Nominations Withdrawn

One councillor nomination was withdrawn.

Names of all candidates

Councillor Candidates Party
ANDERSON Steve -

ANDREWS Grahame Independent BAILEY Jenny Independent

BALDWIN Allison -

BASSI Frank Independent BLANCHARD Grant Independent

BOWERN Mike Labor

Independent **BROUSSE** Virginia **BUNT Paul** Independent **BYRNE Maree** The Greens **CAMPBELL Holly** Independent **CARMICHAEL Edna** Independent **CLARK Ralph** Independent **FAHEY Shane** Independent FIKRI Ozzie Independent **FORBES Lucy** Independent Independent FOX ALLEN Luke **GAIR Duncan** Independent HALSTEAD Ken Independent

HEARN Andrew -

HEARNE Annette The Greens
HIGGINS Margaret Labor

HOGWOOD Steve Independent

HORTON Steven -

HULM Zachary Independent HUNT Alan Independent KENT David Labor

KING Cristian Independent
LEWIS Gordon Independent
LOTTER Wendy Independent
LYNCH Catherine The Greens
MARKWART Gordon The Greens
McGRATH Lyndall Independent

McLAUGHLIN Graham Labor MUNDEN Cherie -

NELSON Peter Independent

NEWMAN June -

NG Benjamin The Greens
POULTON Leonie Independent

REID David Independent
ROBERTSON Peter Independent
ROOK Morgan Independent
SAINSBURY Mark Independent

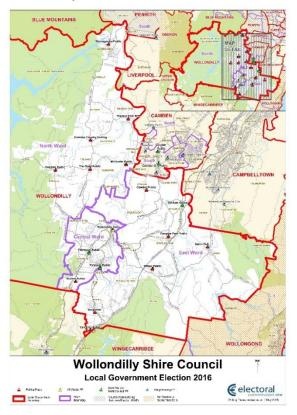
SALTER Julia Christian Democratic Party (Fred Nile Group)

SCANDRETT Ian Independent Independent **SCOTT Kim SMYTH Peter** Independent TRUSCOTT Roy Independent TURCZYNSKI Michael Independent Independent **TURLAND Garry** Independent **WALLIS Neil WEBB** Doug Independent **WEST Clive** The Greens WHIPPER Larry Independent

WILLIAMS Paul Labor

WILSON Mandy Independent

Wollondilly Shire Council Report



Election Summary

Poll declared by Saturday, 17 September 2016

Councillor elections, successful candidates

Councillor Name Party

Wollondilly Central Ward

BANASIK Michael Independent
BRIGGS Blair Independent
KHAN Robert Independent

Wollondilly East Ward

DEETH Matthew Independent LAW Ray Independent LOWRY Noel Independent

Wollondilly North Ward

GOULD Matt Independent HANNAN Judy Independent LANDOW Simon Independent

Referendum

"Do you favour the election of the Mayor by electors for a four year term with the number of Wards reduced from 3 to 2, each Ward comprising of 4 Councillors, plus a popularly elected Mayor?"

Referendum was declared passed on 19 September 2016

Enrolment

Total Electors	35,053
Residential Roll	35,051
Non-residential Roll	2

Participation and Informality

Formal Votes	27,328
Participation Rate	85.2%
Informal Votes	2,430
Total Votes	29,758
Informality Rate	8.2%

Apparent Failure to Vote Notices

Notices Issued 4,127

Election Costs

Total cost of the Wollondilly Shire Council 2016 Election

\$248,695.00

Cost per elector

\$7.09

NSWEC Website

There were 3,759 unique visitors to the Wollondilly Shire Council election web page.

Braille Ballot Papers

No Braille Ballot Papers were requested or printed.

Returning Officer

Susanne Wallace

Returning Officer's Office

Wollondilly Returning Officer's Office Tahmoor CWA Hall 98 York Street Tahmoor NSW 2573

Councils in Region

Wollondilly Shire Council

Staffing

Polling Places

Pre-poll centres 3
Declared Institutions 1
Election Day Polling Places 20

Pre-poll centre locations

Camden Civic Centre Independent The Undercroft Sydney Town Hall Wollondilly Returning Officer's Office

Advertising

Statutory Campaign

The Council requested that the statutory advertisements be placed in the following press: Camden Advertiser Campbelltown Advertiser MacArthur Chronicle Wollondilly Advertiser

Candidates

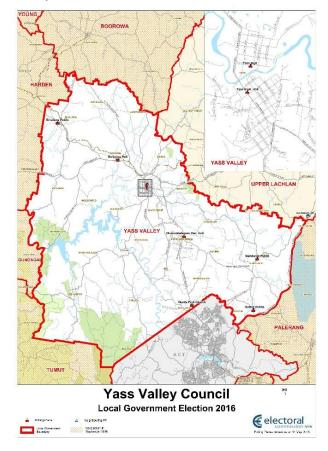
Nominations Withdrawn

No councillor nominations were withdrawn.

Names of all candidates

Councillor Candidates Party **BAKER Scott** Independent **BANASIK Michael** Independent **BARNES Chris** Independent **BENSON** Wayne Independent Independent **BRIGGS Blair** Independent **BURT Jason** CHAMBERLAIN Kyle Independent **CICHOCKI Stan** Independent **CLARKE Taylor** Independent Independent **CUSCHIERI** Rose Independent **DEETH Matthew DERKS Joan** Independent Independent FERGUSON Kelli **GIBBS Hilton** Independent **GLACKIN Bryce** Independent **GOGGINS Carmel** Independent **GOUGH Trevor** Independent **GOULD Matt** Independent **GOW Lisa** Independent **HANNAN Judy** Independent **HARLOR Sandra** Independent **HAYWOOD Tammie** Independent **HEATH Yvonne** Independent **HILBRINK-WATSON Brent** Independent JENSON Jacqueline Independent **KHAN Robert** Independent **LANDOW Simon** Independent LAW Ray Independent **LOWRY Noel** Independent **LUCAS Narelle** Independent MITCHELL Col Independent **ORPHIN Tina** Independent Independent **PAKOTI Miriam** Independent **PES Michael PLOTECKI Michael** Independent Independent **POTTER Sandra** PRESDEE Stan Independent **RODGERS Nicole** Independent **SCHAEFER Paul** Independent **SECCULL Mick** Independent Independent SIMS Tony SLENDER Sharon Independent **SLOANE Elizabeth** Country Labor SPEAKMAN Nicole Independent **SPRIGGS Julie** Independent STYLES Lynette Independent **TERRY Kate** Independent **THIRD Eric** Independent **VALENTINE Linda** Country Labor **VALENTINE Steven** Country Labor VINCENT John Independent **WALTON John** Independent WELLINGTON Sarah Independent **WILLIAMS** Brian Independent WRIGHTSON Deborah Independent

Yass Valley Council Report



Election Summary

Poll declared by Monday, 19 September 2016

Councillor elections, successful candidates

Councillor Name	Party
ABBEY Rowena	Independent
BURGESS Cecil	Independent
FROST Geoff	Independent
FURRY Nathan	Independent
HARKER Allison	Independent
JONES Jasmin	Independent
McMANUS Michael	-
REID Mike	Independent
TURNER Kim	Independent

Enrolment

Total Electors	11,637
Residential Roll	11,635
Non-residential Roll	2

Participation and Informality

Formal Votes	8,767
Participation Rate	80.6%
Informal Votes	555
Total Votes	9,322
Informality Rate	6.0%

Apparent Failure to Vote Notices

Notices Issued 1,889

Election Costs

Total cost of the Yass Valley Council 2016 Election

\$94,698.00

Cost per elector

\$8.14

NSWEC Website

There were 2,120 unique visitors to the Yass Valley Council election web page.

Braille Ballot Papers

No Braille Ballot Papers were requested or printed.

Returning Officer

Warren Guyer

Returning Officer's Office

Yass Valley Region Returning Officer's Office 1411 Yass Valley Way Yass NSW 2582

Councils in Region

Goulburn Mulwaree Council, Upper Lachlan Shire Council, Yass Valley Council

Staffing

Office Assistants	30
Senior Office Assistants	8
Polling Place Managers	8
Deputy Polling Place Managers	1
Declaration Vote Issuing Officers	3
Election Officials	15
Total Staff	65

Polling Places

Pre-poll centres	3
Declared Institutions	3
Election Day Polling Places	9

Pre-poll centre locations

Sydney Town Hall Yass Memorial Hall Yass Valley Region Returning Officer's Office

Advertising

Statutory Campaign

The Council requested that the statutory advertisements be placed in the following press: *Yass Tribune*

Candidates

Nominations Withdrawn

No councillor nominations were withdrawn.

Names of all candidates

ivallies of all calluldates	
Councillor Candidates	Party
ABBEY Rowena	Independent
BREMNER Duncan	Independent
BUCKNELL Gillian	Independent
BURGESS Cecil	Independent
BURMESTER Louise	Independent
BURMESTER Norbert	Independent
BURN Ray	Independent
BUTLER Greg	Independent
CAMERON Adrian	The Greens
CARR John	Independent
CASSIDY David	Independent
CHILD Jack	Independent
COX Cyril	Independent
DANIEL Ann	Independent
DUNCAN Bec	Independent
ECKER Saan	The Greens
FROST Geoff	Independent
FURRY Nathan	Independent
GORRIE Geoff	Independent
HARKER Allison	Independent
HEAD Margaret	Independent
JITTS Stephe	Independent
JONES Jasmin	Independent
LOVELL Vanessa	Independent
McGOVERN Jill	Independent
McMANUS Michael	-

REID Mike Independent
ROBINSON John Independent
SINGH Prabh Independent
TURNER Kim Independent
WAUGH Duncan Independent